



Date

Day

1977 HOUSTON OILERS NFL SCHEDULE

Site



Game Time

PRE-SEASON

Opponent

Mon.	Aug. 8	Oakland Raiders	Oakland, Cal.	8 P.M. (CDT)
Sun.	Aug. 14	Baltimore Colts	Astrodome	2:45 P.M. (CDT)
Sat.	Aug. 20	Chicago Bears	Astrodome	8 P.M. (CDT)
Mon.	Aug. 29	San Francisco 49ers	Astrodome	8 P.M. (CDT)
Sat.	Sept. 3	Dallas Cowboys	Astrodome	8 P.M. (CDT)
Sat.	Sept. 10	New Orleans Saints	New Orleans, La.	7 P.M. (CDT)

CHAMPIONSHIP SEASON

Sun.	Sept. 18	New York Jets	Astrodome	3 P.M. (CDT)
Sun.	Sept. 25	Green Bay Packers	Green Bay, Wis.	1 P.M. (CDT)
Sun.	Oct. 2	Miami Dolphins	Miami, Fla	12:00 P.M. (CDT)
Sun.	Oct. 9	Pittsburgh Steelers	Astrodome	1 P.M. (CDT)
Sun.	Oct. 16	Cleveland Browns	Astrodome	1 P.M. (CDT)
Sun.	Oct. 23	Pittsburgh Steelers	Pittsburgh, Pa.	12:00 P.M. (CDT)
Sun	Oct. 30	Cincinnati Bengals	Cincinnati, O.	12:00 P.M. (CST)
Sun	Nov. 6	Chicago Bears	Astrodome	1 P.M. (CST)
Sun.	Nov. 13	Oakland Raiders	Oakland, Cal.	3 P.M. (CST)
Sun.	Nov. 20	Seattle Seahawks	Seattle, Wash.	3 P.M. (CST)
Sun.	Nov. 27	Kansas City Chiefs	Astrodome	1 P.M. (CST)
Sun.	Dec. 4	Denver Broncos	Astrodome	1 P.M. (CST)
Sun.	Dec. 11	Cleveland Browns	Cleveland, O.	12:00 P.M. (CST)
Sun.	Dec 18	Cincinnati Bengals	Astrodome	1 P.M. (CST)

NOTE: ALL TIMES LISTED ARE HOUSTON TIME

HOUSTON OILER TRAINING CAMP INFORMATION STEPHEN F. AUSTIN STATE UNIVERSITY NACOGDOCHES, TEXAS 75961

TELEPHONE NUMBERS

General Office	569-7766
Adrian Burk	569-8107
Pat Peppler	569-7685
Public Relations	569-0415
(Bob Ellis)	569-6164
Assistant Coaches	569-7766
Photographic Services	569-0036
(Ronnie Brown-Keith Few) (713)	569-7766
Trainers	569-7766
(Charlie Henry-Jerry Meins) (713)	569-8565
Equipment Manager (Greg Doramus)(713)	
	569-1140
Camp Mailing Address:P.O.	Box 6212
Stephen F. Aus	tin Station
Nacogdoches, Te	xas 75961
(The team, staff, and media will be quartered in Dorn	n Fourteen)

1960	5
ALL	-
-CHAMPION	



1962

1967

HOUSTON OILERS CLUB DIRECTORY & INFORMATION

Owner-President K.S. "Bud" Adams, Jr. Senior Vice President Ladd K. Herczeg Assistant to the President-General Counsel . Adrian M. Burk Head Coach-General Manager O.A. "Bum" Phillips Assistant General Manager
Defensive Coordinator
Offensive Coordinator
Onensive Coordinator
Assistant Coaches Andy Bourgeois,
Joe Bugel,
King Hill,
Richie Petitbon,
Wade Phillips
Wade Phillips Business Manager
Controller
Assistant ControllerL. Wayne Fisher
Director of Public Relations Jack Cherry
Assistant Public RelationsBob Ellis
Director Speakers Bureau-Group Sales Walt Schlinkman
Assistant Ticket Manager
Club Scouts
Bill Groman
Associate Trainers
Jerry Meins
Equipment Manager
Assistant Equipment Manager
Director Photographic Services Ronnie Brown
Photographic Services Assistant
Still PhotographyLou Witt
Club Address
Houston, Texas 77001
Houston, Texas 77001 Club Telephone
Public Relations (713) 797-1272 (Office)
(713) 498-3616 (Home)
Stadium-Capacity-Surface THE ASTRODOME
50,000, Astroturf
SECRETARIES
Ann Smith K.S. "Bud" Adams, Jr.
Towe Bailey
Joyce Bailey Ladd Herczeg Dania Fisher O.A. "Bum" Phillips
Dama Fisher
Pat Peppler Margaret Wicke Coaches
Margaret wicke Coaches
Mary K. Clark Public Relations
Doris Sands
Sherri Landrum
Jean Perry
MEDICAL STAFF
Dr. Tom Cain
Dr. Robert H. Fain
Dr. Roy Bell
Published by
HOUSTON OILERS, INC. Printed by Edited by GULF COAST GRAPHICS
Jack Cherry, Public Relations Director 4650 Beechnut
Bob Ellis, Ass't. Public Relations Director Houston, Texas 77096

TABLE OF CONTENTS

The 1977 Houston Oiler Fact Book is divided into four color-coded sections for your assistance in quickly finding the information that you desire. We hope that this format meets with your approval and that it will make your duties easier.

1977 Schedule Inside Front Cover
Training Camp Directory Inside Front Cover
President-Owner, K.S. "Bud" Adams, Jr
General Manager-Head Coach, O.A. "Bum" Phillips . 5 - 7, 9
Football Staff
Front Office
1977 Player Profiles
Final 1976 Team & Individual Statistics 67 - 69
Player Career Statistics
1977 Numerical Roster
Final 1976 Depth Chart
Pronunciation Guide
All Time Coaches Roster
Houston Oiler 1977 Roster Foldout
1977 Oiler Opponents
1976 Season In Review
All-Time Series Results
All-Time Pre-Season Scores
All-Time Regular Season Scores
Oiler Historical Highlights
Oiler Championship Games
Oiler All-Time Draft Lists
All-Pro Oilers
Oiler Leaders By Years
All-Time Roster
Oiler Individual Records
Oiler Team Records, Offense
Oiler Team Records, Defense
Oilers-Opponent Long Plays
The Last Time
Houston in the NFL Manual
Attendance Figures
1976 Vinal/NEUSranding
1977 NPL Pizyer Personnel Data 2-4
NFT The Breaking Formul
1077 Country MALES ALL





K. S. "Bud" ADAMS, Jr. President - Owner

The name Kenneth Stanley Adams, Jr. has been synonymous with sports and diversified business interests in the Southwest for over twenty years.

One of the conceivers and founders of the American Football League back in 1959, Bud Adams had played a major role in bringing big league sports to the city of Houston and the Gulf Coast area.

As sole owner of the Houston Oilers since the team's inception, Adams has seen his team win two AFL championships and four division titles since 1960.

Although professional football has been the dominant force in Adams' sports endeavors, he was a stockholder in the Houston Sports Association and worked diligently to bring major league baseball to Houston. He also fielded a basketball team — Ada Oilers — in the powerful National Industrial Basketball League and has been involved in professional boxing at various times.

Sports and football in particular, is only one of his many successful endeavors. On February 22, 1946, Bud Adams started his business career in Houston after serving 3 years in the Navy Air Corp during World War II.

On June 3, 1947, his company was incorporated under the laws of the State of Delaware, as Ada Oil Company. Through an exchange offer effective March 31, 1974, Ada Resources, Inc. was formed.

Today, Bud Adams is the owner of Bud Adams Enterprises, and president and chairman of Ada Resources, Inc. – the keystone of Adams' interests.

Adams heads a business complex of 15 companies engaged in the oil business, farming and ranching, automobile sales, real estate, securities and several other related interests. He just recently opened a 26-story Doctors Center, the first phase of one of the finest medical complexes in the Southwest.



K.S. "Bud" Adams, Jr., with four of the lovely ladies from the San Jan Dancers who will be a part of all of the 1977 Houston Oiler pregame festivities. From left to right are: Charlene Wilkerson of Pasadena, Laurie Miller of Deer Park, Mr. Adams, Dana Murphy of Pasadena, and Jenifer Maurer of Humble.

One of Adams' farming interests is the River Garden Farms Company, one of the largest irrigated farms in the United States, located in the Sacramento River Valley of California.

Born in Bartlesville, Oklahoma, Adams attended grade and junior high schools in that city and later went to Culver Military Academy, where he won letters in football, basketball and baseball.

Majoring in petroleum engineering, Adams attended his first year of college at Menlo College in Menlo Park, California. He won letters in football and rugby.

In 1941, Adams transferred to the University of Kansas to continue his studies in petroleum engineering. He also lettered in football and was a member of Sigma Chi Fraternity.

While at Kansas, Adams joined the Naval Reserve and in 1944 was selected for Officer Midshipman School and was later commissioned an ensign in the U.S. Naval Reserve. After further training, Adams joined a Pacific Fleet Carrier Aircraft Service Unit, where he was an engineering officer at an aviation repair installation.

Following V-J Day, Adams was sent to a Naval Air Station in Norman, Oklahoma, and later to Washington, D. C. as an aide to the Commanding Officer of the U. S. Navy's Congressional Liaison Office. He was later honorably discharged in 1946.

After his discharge, Adams moved to Houston, entered the oil business and became one of the city's leading sports figures.

In recognition of his knowledge and experience, Adams was named to the board of trustees of the Pro Football Hall of Fame in Canton, Ohio. He participates in a wide variety of civic and charitable activities and has been honored as Houston's "Salesman of the Year", "Sportsman of the Year", and "Westerner of the Year."

O.A. PHILLIPS

Head Coach - General Manager

In January of 1975, O.A. "Bum" Phillips was named the Head Coach and General Manager of the Houston Oilers. At the time he was an "unknown" to football fans throughout the nation, but was hardly "unknown" to the men in the coaching fraternity.

And, now Bum isn't an "unknown" to anyone.

His Houston Oilers made a run at the Pittsburgh Steelers in the AFC Central Division in his first season, and on the way they captured the imagination of fans around the country who were pulling for Bum and his hustling football team.

The Oilers didn't quite make it to the playoffs in 1975the 10-4 record marked the first time since the playoffs were initiated that ten wins didn't qualify a team-but the Oilers came of age, and Bum became the toast of the NFL.

Who is this man who won the hearts of his players and the admiration of fans everywhere?

Paul "Bear" Bryant says of Bum, "He has a keen football mind, knows how to deal with and motivate people, and has a great deal of football imagination." Darrell Royal calls him "a coach's coach whose defensive innovations have spread throughout the country." Hayden Fry says, "He is a great teacher because he takes into consideration the mental and physical limitations of each individual player and then motivates them to perform well above their capabilities. He cares for his players as if they were his own children."

And, University of Houston coach Bill Yeoman said, "Bum's extreme professional qualifications and dedication to the game are unequaled."

The crew-cut, folksy, sit-a-spell coach of the Oilers sluffs off the credit for success. "It's the people who play the game and the assistant coaches who get them ready. That is what wins football games," Bum declares.

It is rather ironic that if Bum had not had a squabble with a supervisor at his refinery job, following a three year tour of combat with the Marines in World War II, the Oilers might not be blessed with his talents today.

When told to donate to a certain charity, Bum declined, asking instead to be able to donate to another charity. He was told no, so Bum said, "In that case, tell the man at the gate to have my check ready. I'm leaving."

Newly married, 21-years old, equipped with a high school diploma and untrained for anything but jungle warfare, Bum left the plant wondering what he was going to do.

"My idea of a permanent job was to hire on at a refinery and work there until I retired, That's what just about everyone else in our part of the country did after high school." "I had no idea what to do after I quit. I just climbed into my pickup and started driving home.

"On the way I passed Lamar College (now Lamar University). There were some people practicing football. I stopped to watch, and the coach came over and asked me if I was interested in trying out. I told him I was just watching."

The coach persuaded Phillips to try out, then talked him into accepting a scholarship.

"I really wasn't that interested," Bum recalls. "I figured it would be something to do until I got a good job."

That was 32 years ago and Bum, now 53, has risen to the top level of the coaching profession. Opposing coaches wish Bum had made the donation.

Bum-the nickname was bestowed on him by his younger sister Edrina whose attempts to say brother emerged as "Bumble" and later, when her vocabulary improved, to "Bum"-doesn't care about images. He is just himself.

He wears cowboy boots, western style clothes, is a super countrywestern music lover, but that isn't anything new just because he is now in the limelight. He's always been that way.

He hates to lose, but the few times it happens, he takes the blame. He loves to win, but after every Oiler win, he refuses the credit, giving it instead to his staff and players.

Bum loves his family, his life, and his job. His wife Helen is the mother of Bum's six children. Three are still at home, Dee Jean, 19; Andrea, 17; and Kim Ann, 10. They have three married children, Susan Reeves of Orange, Cicely Springer of Houston, and son Wade, an assistant coach with the Oilers.

Bum says he learned to appreciate life during the war.

"You'd talk to someone one day, and he'd be dead the next. Maybe even the same day."

"Somebody didn't walk up to you and say, 'Oh, so-and -so's dead,' either. You'd see the fellow. I hope people today don't have to see death to appreciate life."

Oh yeah, there is one thing we forgot to tell you about Bum.

He's a real softie. Anytime his two year old grand-daughter Tracy can't get what she wants from her parents Laurie and Wade Phillips, she knows just where to go—and like grandpa, she's got one heckuva winning percentage.



For more information on Bum, see page 9.



HAPPINESS IS WINNING!





O.A. "Bum" PHILLIPS Head Coach & General Manager

PROFESSIONAL: Named head coach of the Houston Oilers January 25, 1975.... Appointed additional duties and title of General Manager on February 14, 1977 succeeding Sid Gillman in both capacities Named defensive coordinator of the Houston Oilers March 7, 1974.... Was defensive coordinator of the San Diego Chargers, 1967-71.

COLLEGE: Head coach at University of Texas at El Paso 1962 . . . Defensive coordinator at University of Houston 1965-67 Assistant coach at Texas A&M 1957 Defensive coordinator at Southern Methodist University 1972 . . . Defensive coordinator at Oklahoma State University 1973.

PERSONAL: Born September 29, 1923 in Orange, Texas Played high school football at Beaumont French High School Played college football at Lamar Junior College and Stephen F. Austin State University Combat veteran of the U.S. Marine Corps during World War II Coached high school football at Nederland, Texas, Port Neches, Texas, Amarillo, Texas and Jacksonville, Texas Voted Texas Pro Coach of the Year in 1975 He and his wife Helen are the parents of six children, two married daughters, Susan Reeves of Orange, Texas and Cicely Springer of Houston, one married son, Wade, defensive line coach with the Oilers, and three daughters at home, Dee Jean, 19, Andrea, 17, and Kim Ann, 10.

For more information on Bum, see page 5.

ED BILES Defensive Coordinator

PROFESSIONAL: Initiated NFL career with New Orleans Saints in 1969 as Administrative Coordinator under head coach Tom Fears.... The following season he was named defensive backfield coach.... In 1971 Biles joined the New York Jets as an assistant coach, '72 and '73 he coached the Jets defensive backs working under Weeb Ewbank In February, 1974.

Biles came to the Houston Oilers as a defensive assistant, the following year head coach Bum Phillips named Biles defensive coordinator. . . Tutoed safety Burgess Owens with the Jets to a first team berth on the All-NFL Rookie team Has played a big role in the development of free agent Ted Washington who is rated among the top linebackers in pro ball As defensive coordinator with the Oilers, Houston's defense finished the 1975 season first in the National Football League in rushing defense with allowing just 3.4 yards a play . . . The Oilers finished 8th in the NFL in passing defense in 1976 allowing just 137 yards a game . . . The club finished 4th in the NFL in quarterback sacks in 1975 with 45, and 3rd in 1976 with 50, both club records . . . Three Oiler players have won all-pro honors under Biles in the past two campaigns, outside linebacker Robert Brazile, middle guard Curley Culp, and defensive end Elvin Bethea.

COLLEGE: Began his collegiate coaching career as Freshmen coach at Xavier of Ohio in 1956 Served as an assistant until 1962 when he was named to the head coaching post . . . Compiled an overall 40-27-3 record Named Catholic Coach of the Year in 1965 after Xavier finished with an 8-2 record While at Xavier, he coached future NFL greats Dan Abramowicz, WR, and OG John Shinners, the Saints 1st draft choice in '69 and presently playing with the Cincinnati Bengals. . . . Guided Xavier University's Freshman team to a four year 16-4 record including a pair of unbeaten and untied campaigns.

PERSONAL: Born in Glendale, Ohio Four sport standout at Reading High in Reading, Ohio Football, baseball, basketball and track Attended Miami University on an athletic scholarship Played under Ara Parseghian and was a teammate with John McVay present head coach of the New York Giants While at Miami he served as baseball coach and as a graduate assistant football coach Has lectured at numerous clinics throughout the nation Enjoys golf Married to the former Jackie Price of Covington, Kentucky Four children; Jim, Jay, Mike and Sharon Resides in Missouri City, Texas.

KEN SHIPP



Offensive Coordinator PROFESSIONAL: Started NFL career with St. Louis Cardinals in 1968 as quarterback and receivers coach under head coach Charlie Winner . . . Highly instrumental in developing QB Jim Hart, the most proficient passer in St. Louis history and worked closely with receivers Jackie Smith and John Gilliam . . . After three seasons in St. Louis, 1968-

69-70, Shipp joined the New Orleans Saints as QB and receivers coach under J.D. Roberts . . . Tutored Archie Manning his first two years in the NFL Manning finished second in the League in yards gained passing his second season . . . In 1973, Shipp joined the New York Jets as QB and receivers coach under Weeb Ewbank In 1974 new head coach Charlie Winner named Shipp his offensive coordinator Shipp served as head coach of the Jets for the final five games of the 1975 season With New York he worked very closely with Joe Namath and receivers Rich Caster and Jerome Barkum In 1976 he moved to the Detroit Lions where he was the offensive coordinator and QB and receivers coach under Rick Forzano Shipp coached in the Canadian Football League for one year, 1959-60, at Montreal under Perry Moss as QB and receivers coach In January 1977, Houston coach Bum Phillips named Shipp offensive coordinator for the Oilers.

coordinator for the Oilers. COLLEGE: Began college coaching career at Middle Tennessee in 1951 as receivers coach Moved to Trinity in 1953 and served as receivers coach through 1957 In 1958, he tutored the receivers at Florida State, working with Tony Romeo before he joined the New England Patriots and became one of the AFL's standout tight ends In 1961 Shipp joined the staff at Tulsa, where he recruited Howard Twilley from Galena Park High in Houston and assisted in the acquisition of QB Jerry Rhome Twilley and Rhome established a complete new slate of NCAA passsing records, led the Hurricanes to the Missouri Valley Conference Title in 1962 and the Bluebonnet Bowl Title in '64 In 1963 Shipp served as QB and receivers coach at South Carolina working with QB Dan Reeves who later became an All-Pro running back and is presently an assistant coach with the Dallas Cowboys In 1968 and 70 Shipp coached the QB's and receivers at Miami, Florida, working under Charlie Tate . . . He was with Miami in '68 when they were ranked Number 1 in the nation through most of the season and played in the Blue Bonnet Bowl The following year Miami went on to win the Liberty Bowl.

PERSONAL: Born in Murfreesboro, Tennessee Played football and baseball at Central High in Murfreesboro Attended Middle Tennessee State University on an athletic scholarship Hobbies: golf, tennis and swimming Resides in Quail Valley, Texas.



ANDY BOURGEOIS Offensive Backs

PROFESSIONAL: Joined the Oilers in 1973 as special teams coach Moved to offensive backfield in '74.

COLLEGE: Coached the receivers at TCU in 1971-72 . . . Tutored the Tulane freshmen team in 1970.

PERSONAL: Spent nine highly successful years in high school sports as a Athletic Director and head coach.... Began coaching at St. Aloysius

High in Vicksburg, Mississippi, served for four years, 1961 through 1964, as Athletic Director and Head Coach for football and track While at St. Aloysius his team won the Mississippi Catholic School Championship In 1965 he moved to Cor Jesu High in New Orleans as AD and initiated their athletic program Served as AD and head football coach for four years before Cor Jesu consolidated with St. Aloysius in New Orleans and became Brother Martin High He coached football and served as AD at Brother Martin for one year . . . Born in New Orleans, Louisiana . . . Attended St. Aloysius High, standout three sport performer, football, baseball, and track Matriculated at LSU, earned scholarship as a football walk-on Played on LSU's 1958 National Champions and in the '59 and '60 Sugar Bowls Was a two year member of LSU's famed Chinese Bandits Senior year was a two-way starter (DB and WR) All-SEC Third Baseman and two-year captain Clinic Director for Bud Wilkinson and Duffy Daugherty Kodak Football Clinics in New Orleans Received BS from LSU in Education, Masters in Guidence and Counseling from Loyola of New Orleans in '70 Hobbies: golf and duck hunting Married to the former Lola White of Jackson, Mississippi Three children, Troy, Blake and Drew Resides in Houston.





JOE BUGEL Offensive Line

PROFESSIONAL: Joined the Oilers in January, 1976, as offensive line coach Was with the Detroit Lions past two seasons, worked under coach Rick Forzano Served as offensive line coach and running game coordinator . . . While with the Lions Bugel helped develop two players who were named on the All-NFL Rookie Team, Lyn Boden (OG) and David

Hill (TE) During his two year stint the Lions moved from 14th in total offense in the NFC to 5th.

COLLEGE: Began coaching with his alma mater Western Kentucky in 1964 under Jim Feix Served as offensive coordinator and later was assistant head coach and recruiting supervisor The Hilltoppers led the NCAA Division II in total offense twice and were two-time runner-ups for the National Title, 1965 and '66 In 1970 Bugel moved to the United States Naval Academy where he was offensive line coach for four years under Rick Forzano In 1974 he joined Earl Bruces' staff at Iowa State as defensive line coach In 1975 Bugel literally moved in with Ohio State mentor Woody Hayes He joined the Buckeye staff as offensive line coach and resided with the Hayes' family Bugel worked with three first team All-Americans, Doug France (Drafted No. 1 by Los Angeles), Kurt Schumacher (Drafted No. 1 by New Orleans) and Steve Meyers (Drafted by Detroit).

PERSONAL: Born in Pittsburgh, Pennsylvania Munhall High, All-State selection Played guard, fullback and linebacker Played in Big 33 game Two year starter in basketball Attended Western Kentucky on a football scholarship Four year starter, All-American in '64, played guard and MLB Named Top Lineman in Ohio Valley Conference in '63, named All-Conference twice Selected Top Lineman by teammates Two year captain Played in Tangerine Bowl, WK defeated Coast Guard Academy coached by Otto Graham Received BS in physical education, Masters in guidance and counselling At graduation he was the Senior Athlete with the highest academic standing Married to the former Brenda Sage of Nashville, Tennessee Three children, Angie, Holly and Jennifer Resides in Missouri City, Texas.





KING HILL Receivers

PROFESSIONAL: Joined Houston as a scout in 1970 Started 1971 as a scout but worked with the Oilers quarterbacks the final half of the season Will tutor the receivers this season Selected as bonus pick (First player chosen) by Chicago Cardinals in the 1958 NFL draft Played twelve years in the NFL Four with the Cardinals, seven and

and a half with the Philadelphia Eagles and one half season with the Minnesota Vikings . . . Best season was '63, completed 91 of 186 for 1213 yards and 10 TD's Finished career with a 42.2 yard punting average Throughout career always had his best games against the Dallas Cowboys Served as Vice President of the Players Association and was team rep for 11 years Served on the Executive Committee which negotiated the first collective bargaining agreement between the players and the NFL.

COLLEGE: A three sport standout at Rice All-American QB, seeded second on the golf team behind Jay Riviere and a three year starter on the basketball team Played QB and DB for three years Shared QB duties with Frank Ryan Teammates included WR Buddy Dial and OT J.D. Smith Tutored under coach Jess Neely Named football MVP by teammates and Houston Post MVP Captain in College All-Star game ... Played in '58 Hula Bowl against Pro's, intercepted one pass against idol Tobin Rote Recently inducted into the Rice Hall of Fame.

PERSONAL: Born in Hamilton, Texas Brazosport High, All-State in football and basketball and also played with the golf and baseball teams . . . Tied the Freeport Country Course record, 64, as a teenager and was heavily recruited by the University of Houston on a golf scholarship . . . Enjoys music in general . . . Married to the former Sharon Alexander of Fort Worth, Texas . . . The Hills' have one child, Cody and reside in Houston, Texas.





RICH PETITBON Defensive Secondary

PROFESSIONAL: Initiated coaching career with the Oilers in 1974 when he joined Houston as the defensive backs coach Selected in the second round of the 1959 draft by the Chicago Bears Was one of the premier defensive backs in the NFL for 14 years Played 10 seasons with the Bears, two with Los Angeles Rams and two with Washington Red-

skins . . . Holds five Chicago interception records Best season was 1963; eight interceptions, named all-Pro and was a defensive leader on the Bears NFL Championship Team Played in four Pro-Bowls In the '68 Pro-Bowl his 70 yard TD interception return spearheaded the West to a 38-20 victory Played with the Rams in '69 when they were the NFC's Western Division Titlelist and was a member of the '73 Washington Super Bowl squad Finished career with 48 interceptions, for 801 yards and three TD's.

COLLEGE: Attended Tulane on a football scholarship All-SEC QB Participated in track Selected MVP by teammates Sports Illustrated Player of the Week MVP in Oyster Bowl Played with RB Tommy Mason.

PERSONAL: Born in New Orleans, Louisiana Jesuit High Played football and ran tack Selected All-City QB and team won State Championship in '53 Hobbies: golf and tennis Married to the former Beverly Fuglem of Minneapolis, Minnesota Three children, Hope, Richard and Vicki Leigh Resides in Houston.





WADE PHILLIPS Defensive Line

PROFESSIONAL: Joined the Oilers in 1976 as linebacker coach . . . Will oversee the defensive line this season. COLLEGE: Began coaching career at his alma mater Houston in 1969 under Bill Yeoman as freshmen coach and assistant linebacker coach . . . In 1970 he moved to Orange, Texas High where he served as defensive coordinator for three years

Phillips joined the coaching staff at Oklahoma State in '73 under Jim Stanley ... At OSU he tutored the defensive ends and linebackers and was heavily involved in recruiting and scouting ... In '74 the Oklahoma State defense finished first in the conference in pass defense, second in total defense and participated in their first bowl game in 16 years defeating Brigham Young University in the Fiesta Bowl ... In 1975 Phillips was the defensive line coach at Kansas working under Bud Moore While serving at Kansas he worked with DE Mike Butler, selected in the first round of the '77 draft by the Green Bay Packers, and the Jayhawks snapped the long Oklahoma winning streak with a 23-3 victory in Norman, Oklahoma Kansas played in the Sun Bowl that year bowing to Pittsburgh

PERSONAL: Born in Orange, Texas . . . All-District quarterback and middle linebacker at Port Neches Groves High . . . Also a standout with the basketball and baseball squads . . . Attended the University of Houston on an athletic scholarship Started three years (30 consecutive games) for Houston teams that lost only seven times during that span Teammates included Elmo Wright and Royce Berry Received BS degree in physical education and speech Son of Oiler head coach Bum Phillips . . . Enjoys country and western music Married to the former Laurie Nunez of Port Neches, Texas The Phillips' have one daughter, Tracy, and reside in Missouri City, Texas.

ASSISTANT COACH WADE PHILLIPS (BUM'S SON) ON WHAT WOULD HE DO IT AN ERROR WAS TRACED TO HIS COACHING:

"If something goes wrong, I'll just plead hereity."



JERRY MEINS Associate Trainer

Meins has been with the Oilers since 1974 when he was named strength coach. Before joining the Oilers, he was the assistant trainer at the University of Southern California for four years. While at Southern Cal, he worked with the 1972 National Champion football team, two Rose Bowl squads and four baseball Championship teams. Meins also served as head trainer at Pueblo

High in Tucson, Arizona. A native of Hawarden, Iowa, he received a BA degree in physical education from the University of North Iowa and his Masters from the University of Arizona. Meins was in the initial Athletic Training Class in a Masters Program at Arizona. He is a Certified Athletic Trainer and a member of the Southwest Athletic Trainers Association. Jerry, whose main hobby is training dogs for Field Trials, won his first ribbon this past May. He is a bachelor and resides in Houston.



CHARLIE HENRY Associate Trainer

Henry has been with the Oilers since 1973, when he was named Assistant Trainer. Henry is a graduate of Lamar University where he was a student trainer for four years. Prior to joining the Oilers, he was head trainer at Port Neches-Groves High for two years and Anahuac High for two years. Henry, a native of Groves, Texas, is a Certified Athletic Trainer and a mem-

ber of the Southwest Athletic Trainers Association. When he joined the Oilers, he was the first full-time assistant trainer in the clubs history. Charlie and his wife, the former Peggy Wilborn of Anahuac, Texas, have two daughters, Candy and Amy, and reside in Sugarland, Texas, where he is an active Deacon in the First Baptist Church.



GREG DORAMUS Equipment Manager

Doramus joined the Oilers Public Relations department in 1973 after a two-year stint with the San Diego Chargers as Assistant Equipment Manager and Special Projects Coordinator. In '74 he moved into the ticket office handling player engagements and group sales. In 1975 Bum Phillips named Doramus Equipment Manager. Doramus, a member

of the Southwest Athletic Trainers Association, is a native of Corpus Christi, Texas. He attended Texas A&I where he served as trainer and equipment manager and received his BBA and Teachers Certificate in business. During the off season, he coached the Oilers basketball squad to a perfect 15-0 record. Greg is married to the former Sharon Mihalko of San Antonio, Texas, who is presently teaching math at Pearland High. The Doramus' reside in Houston.



EDDIE TEMPLE Equipment Assistant

Temple, a native of New Braunfels, Texas, joined the Oilers equipment department prior to the opening of training camp. He attended Stephen F. Austin University where he was equipment manager for the football team for four years. Temple resides in Houston, Texas.









ADRIAN BURK

Assistant to the President/General Counsel

Burk joined the Houston Oilers in his present capacity in February of 1976, but is not a new name on the Oiler or football scene, having been a part of football as a player, coach, official, and administrator. After a brilliant prep career at Gaston High School in Joinerville, Texas, Burk played tailback, wingback, and defensive back as well as

handling the punting chores on the 1946 Kilgore Junior College National Champions who played in the first ever Little Rose Bowl in Pasadena, California. In that game Burk grabbed off four interceptions. He also was captain of the Kilgore College State Championship teams in basketball and track. Burk then moved on to Baylor University where he won All-American honors and was the nation's top collegiate passer in 1949 and a number one draft pick of the Baltimore Colts in 1950. Burk also pitched and played first base for the Bears and is a member of the Baylor Sports Hall of Fame. Burk is a co-holder of the National Football League record for most touchdown passes in a single game, seven, set against Washington (10-17-54) while playing for the Philadelphia Eagles. He also became the 12th player in NFL history in 1954 to throw for twenty touchdown passes in a single season, and played in the 1955 and 1956 Pro Bowl Games. In 1951. Burk served as backfield coach at the University of Florida. Earning his law degree in the off season, he was a trial attorney for Vinson, Elkins Law Firm from 1957 to 1968 and left private practice to join the Oilers. As an official in the National Football League, he was a member of the crew that worked football's longest game, the playoff battle between Kansas City and Miami on Christmas Day, 1971. A co-founder of the Houston Touchdown Club, Burk assisted K.S. "Bud" Adams, Jr. in setting up the Oiler organization in 1959 and 1960 and was instrumental in the signing of many players to their first Oiler contracts, including Heisman Trophy winner and LSU great Billy Cannon. The 49 year old Burk is married to the former Neva Nelle Wright of Henderson, Texas and is Chairman of the Board of Trustees, Deacon and Adult Bible Study teacher at Westbury Baptist Church in Houston.



LADD K. HERCZEG Senior Vice-President

joined the Oilers Herczeg organization in March of 1976 in the duel role of Financial Vice-President of Bud Adams Enterprises, Inc. (parent company) and the Houston Oilers. Shortly thereafter he was elected to the Oilers Board of Directors. In January, 1977, Herczeg was elevated to the post of Senior Vice-President of both companies and elected to the

Enterprise's Board of Directors. A native of Cleveland, Ohio, Herczeg played high school football at Cleveland Benedictine and earned a football scholarship to the University of Hawaii, but after one year transferred to Ohio State University where he graduated third in his class June, 1968, with a B.S. degree in Accounting. Upon graduation, he joined Arthur Andersen & Co., an international CPA firm, where he earned his Certified Public Accountant Certificate before being inducted into the U.S. Army in May, 1969. His nineteen months of active duty included a one-year tour of duty in South Vietnam. Herczeg re-joined Arthur Andersen & Co. in February, 1971 and was promoted to Audit Manager in 1975. During his tenure with the Company, he was involved with clients in numerous industries including the Cleveland Browns, Inc. The 31-year-old Herczeg is a member of the American Institute of Certified Accountants, Beta Gamma Sigma and the Pacesetters of Ohio State University. His primary duties with Bud Adams Enterprises include overall responsibility of the financial area, long range planning and development of management personnel for the company and all its affiliates including the Houston Oilers, Inc. Herczeg is married to the former Kathleen M. Vinson of Bedford, Ohio, and resides in Missouri City, Texas, a suburb of Houston.



PAT PEPPLER Assistant General Manager

Pat Peppler joined the Houston Oilers organization on February 2, 1977 as assistant general manager and brings a wealth of professional football experience to the post, and has played a vital role in the molding of four Super Bowl championship teams. A 1948 graduate of Michigan State University where he played football, basketball and baseball, Pep-

pler launched a coaching career in East Lansing, Michigan

after a brief stint in pro baseball before moving into the collegiate ranks as an assistant coach at North Carolina State University for eight years. After a one- year tour with Wake Forest University, Peppler joined Vince Lombardi at Green Bay as Director of Player Personnel, and put the pieces in place during the golden era of the Packers that saw them winning the NFL title in 1965, and back-to-back Super Bowl titles in 1967 and 1968. During his tenure at Green Bay Peppler also served as the club's assistant general manager. In 1971 he became the Director of Pro Scouting for the Miami Dolphins and twice more (1973 and 1974) shared in the glory of consecutive Super Bowl championships. A native of Baltimore, Maryland, Peppler moved on to Atlanta to begin the monumental task of rebuilding the Falcons as the team's General Manager, and last season assumed the role as head coach for the latter part of the season, and stunned the football world with consecutive wins over Dallas and San Francisco. The guick-witted and personable Peppler is the father of six children, Mrs. Greg (Pamela) Nickoli, 28; Susan, 26; Walter, 24; Terry, 21; John, 16; and Jim, 14.



JACK CHERRY Director of Public Relations

Cherry, 42, came to the Oilers as Director of Media Services in July, 1975 and was named Director of Public Relations in January, 1977. After graduating from Xavier University, Ohio, he attended Ohio State University's Journalism and Radio-TV graduate school. He then began his career as a sports writer for the Columbus Ohio

Evening Dispatch and the Daily Call in Piqua, Ohio, After serving as Sports Editor for the Eagle Gazette in Lancaster, Ohio, Cherry was named Sports Information Director at his alma mater Xavier (O.) University. He served as the Musketeers SID from 1958 till '72 when he was appointed Assistant Sports Information Director at Louisiana State University. In 1973, he was the Sports Information Director at Kansas University, and in 1974, he joined the Houston Texans of the World Football League as Director of Public Relations and Promotions. He was also the NCAA District Four representative on the NCAA Public Relations Committee from 1965 till 1971 and served as a press aide for the NCAA National Basketball Championships from 1965 till 1974. Cherry is married to the former Barbara O'Brien of Columbus, Ohio. The Cherry's have four children, Jack, 16, Lisa Anne, 14, Patrick, 13, and Tom, 12, and reside in Alief, Texas.



BOB ELLIS Assistant Director of Public Relations

Ellis is the newest member of the Oiler staff, joining the club on April 15, 1977. Ellis comes to Houston after spending the past 10 years working in the Sports Publicity field in Philadelphia, Pennsylvania. He initiated his career with his alma mater, Villanova University, as Assistant Sports Information Director for four years before assuming the

head post in 1972. After three years with the Wildcats, he was named Director of Public Relations and Publicty with the Philadelphia Bell Football Club in the World Football League. Ellis remained with the Bell until the League ceased operations in 1975. He has also worked in the Public Relations department for the Philadelphia Eagles and was a Staff Writer and Assistant Editor with the Philadelphia Eagles Exclusive Newspaper. Ellis is married to the former Pat Shanahan of Philadelphia, Pa. The Ellis' have one son, Robbie, and reside in Houston, Texas.



BOB BOEN Controller

Bob Boen joined the Houston Oilers as assistant controller in August of 1976, and this past January was elevated to the post of Controller. A native of Muskogee, Oklahoma, Boen is a graduate of Northeastern State College in Oklahoma and brought previous sports administration experience to his duties with the Oilers, having served in various capacities with the

San Francisco Giants, the Oakland A's and with the Southern California Sun in the World Football League. Boen also was formerly associated with the Arthur Andersen & co. Boen and his wife Sharon make their home in Houston.



WAYNE FISHER Assistant Controller

Fisher has been a member of the Houston Oiler organization since its inception, and has served in numerous capacities. A native of Cedar Bayou, Texas, Fisher holds a BBA Degree in Accounting from Texas A&M University and after several years of accounting duties with major industries, Fisher joined Ada Oil in 1949. With the Oilers, Fisher has held a number of financial positions within the

Bud Adams Enterprise corporate organization. Fisher and his wife, Audry, are the partents of two sons, David and Dean.



LEWIS MANGUM Business Manager

Mangum came to the Oilers after working for six years with Oiler owner K.S. (Bud) Adams, Jr. as an accountant for Ada Oil Company. During his 11 year tenure, Mangum has been a key behind-thescenes administrator in the Oiler organization whose duties have included controller, traveling secretary, business manager and just about anything connected

with the general operating procedures of a major sports franchise. A native of Kosciusko, Mississippi, he attended Ole Miss for two years, graduated from the University of Houston with a BBA major in Accounting. Mangum is married to the former La Verne Michalka of Cameron, Texas. The Mangums' have three children, twin girls Lucy and Laura and one sone Larry. They reside in Sharpstown, Texas, where Lewis is very active in Little League baseball.



RICK NICHOLS Assistant Ticket Manager

Nichols joined the Oilers in 1973 as a part-time aide in the public relations department. Two years later he became a permanent member of the Oilers ticket office staff and this past January was named Assistant Ticket Manager. Nichols is a 1975 graduate of the University of Houston with a BBA in Marketing. While at Houston, he served as a Student Assist-

ant Sports Information Director for one year. A native of Tulsa, Oklahoma, Nichols is married to the former Pam Lipsmeyer of Little Rock, Arkansas. The Nichols' reside in Missouri City, Texas.



WALT SCHLINKMAN Director Speakers Bureau/Group Sales

Walt Schlinkman, a long time associate of the Houston Oilers as a coach and scout, was named to the newly created post of Director Speakers Bureau & Group Sales this past spring. A native of Dumas, Texas, Schlinkman was an all-time great running back at Texas Tech and was the number-one draft pick of the Green Bay

Packers in 1946, playing a running back for the Packers through 1950. In 1952, he launched a coaching career at Lake Forest College as an assistant coach and two years later joined the staff at Marquette University. In 1956, Schlinkman moved on as an aide at Columbia University before spending one season in the Canadian Football League at Vancouver. Schlinkman then returned to the states to serve as an assistant coach with the Chicago Cardinals for the 1959 season, and then signed on with the Houston Oilers in 1960 and except for a one-year stint with the St. Louis Cardinals (1964) has been a member of the Oiler family as an offensive and defensive coach and scout. He and his wife Pat are the parents of three daughters, Penny, Holly, and Kelly, and one grand daughter, Amanda.



BILL GROMAN Scout

Groman, who joined the Oilers scouting staff in March, is enjoying his first association with a Houston football team since his playing days with the Oilers. Groman has spent 15 years in the AFL and NFL as an All-Pro receiver and later as a college scout with the BLESTO scouting combine. He signed with the Oilers as a free agent in 1960 and immediately established

himself as one of the premier receivers in the AFL. He finished second in the league in receiving and was named All-Pro. Groman was a vital part of the Oilers AFL Championship teams in 1960 and 61 and with the Buffalo Bills title teams in 1964 and 65. He still holds numerous Oiler receiving records and shares the NFL mark for most TD receptions in a season; 17, shared with Don Hutson and Elroy Hirsch. A native of Tiffin, Ohio, Groman matriculated at Heidelberg College on an athletic scholarship and was a three sport stand-out athlete. He was the nations leading scorer among small colleges, playing halfback, an All-Conference basketball player and his record 9.7 in the 100yard dash stood until last year. After receiving his BS in education, he remained with his alma mater and served as offensive backs coach. The following year, 1959, he coached at Perrysburg High in Perrysburg, Ohio. In all Groman played seven years in the AFL, 1960-61-62 and 66 with Houston, '63 with Denver and 1964-65 with Buffalo. After retiring as a player, he worked for three years as a stock broker and then joined BLESTO in 1970. Groman is married to the former Ellie Garcia of Mc Allen, Texas. They have two children David and Gigi and reside in Houston. Texas.



GEORGE BLACKBURN Scout

Blackburn has been with Houston for four years, he joined the Oilers in 1973 after serving with the SEPO scouting combine for two seasons. Blackburn, who hails from Columbus, Ohio, has an impeccable background for his duties with the Oilers as a talent scout. He was an All-Ohio Conference quarterback at Findlay College, Ohio, and was recently inducted into

the Findlay Hall of Fame. He was a highly successful coach in the Ohio school system for eight years before moving into the college ranks. Included among his collegiate coaching assignments were three head coaches positions; the University of Virginia, Cincinnati and Miami of Ohio. Under coach Blackburn, Miami won the Mid-American-Conference Championship in 1948 and he was named the Atlantic Coast Conference Coach of the Year in '68. Among the many standout players he tutored are Ara Parseghian, Jacky Lee and Ron Kostelnik. Blackburn is married to the former Elaine Bright of Vanlue, Ohio. They have four children, daughters Judy and Jan and twin sons John and Jim, and two grandsons, Tommy and Jamie. Both sons seem to be following in their dad's footsteps, John is the defensive coordinator at Randolph-Macon College and Jim coaches at Habersham Central High in Cornelia, Georgia. The Blackburns reside in Houston, Texas.



RONNIE BROWN Director of Photographic Services

Ronnie Brown joined the Houston Oilers on a part-time basis in 1973, while still managing a photo lab business for Brown and Associates in Houston and Beaumont. Following the 1975 campaign, Brown was named Director of Photographic Services for the Oilers and undertook the

formation of a Photographic Services division that extended beyond the Oilers and was named Oiler Sports Productions. It serves as a complete athletic film service from every aspect, sales, servicing and processing of game films for colleges and high schools in the Greater Houston area. Brown is a native of Pascagoula, Mississippi and became interested and involved in photography work while at the University of Houston as a history major. Brown and his wife, the former Kathey Kirsh of Houston, have one son, Tommy, and reside in Houston.



KEITH FEW Graphic Services Assistant

Few joined the Oilers Photographic Services department on a part-time basis in July, 1976. Six months later he was named Graphic Services Assistant joining the Oilers staff full time. Few is a native Houstonian who attended the University of Houston on a football scholarship majoring in Radio and TV. He is a bachelor and resides in Houston, Texas.



JESSE CANTU Field Superintendent

Cantu will be beginning his sixteenth season with the Houston Oilers in charge of the field operations at the Oiler training center. A full time employee of the City of Houston in the Traffic Department, Cantu finds time each day to keep the Oiler practice facilities in first class shape. He and his wife Mary are the parents of five children, three boys, Lupe, Jesse Jr., and Joe, and two daughters Letecia and Rosie.



ANN SMITH Secretary



JOYCE BAILEY Secretary



DANIA FISHE Secretary



MARY KAY CLARK Public Relations



JEAN PERRY Ticket Office



SHERRI LANDRUM Ticket Office



DORIS SANDS Receptionist



SAMAJI ADI AKILI, CB-S



New Mexico Highlands 6-2 192 Born: July 22, 1952 Year Oiler: 2

Year NFL: 4

How Acquired: Free Agent, 1976

PRO: (Formerly know as Sam Williams) Selected by San Diego 12th round, 1974 Traded by Chargers to Atlanta for DB Tom Hayes and a draft choice, 1976 Released by Falcons and signed with Oilers, 1976 Was a top alternate for the Oilers last year . . . A two-year starter with the Chargers, led the San Diego secondary in tackles each season.

COLLEGE: After two seasons at New Mexico Highlands, transferred to the University of California Played defensive back and linebacker . . .

PERSONAL: Born in Cameron, Texas Rockdale High Makes home in Houston.

WILLIE ALEXANDER, CB



46



Alcorn A&M 6-3 195 Born: September 21, 1949 Year Oiler: 7

Year NFL: 7

How Acquired: Drafted 6th, 1971

PRO: Played in 12 games last season, started 11.... Credited with 42 tackles Earned a starting berth late in his rookie season and has played in 79 games through the 1976 season Has 13 career interceptions Most thefts, 4 in 1971.

COLLEGE: Two-time All-Southwestern Conference cornerback Played on National Negro College Champion in 1968 and 1969 and runner-up in 1970 Pittsburgh Courier All-America.

PERSONAL: Native of Montgomery, Alabama George Washington Carver High played linebacker Resides in Houston and is very active with the Big Brothers Selected for the 'Outstanding Big Brother Award' in 1975 Married to the former Carolyn Elaine Whitney of Yazoo City, Mississippi.

Bum says, "Willie has been a fine player with us, and contributes in every way we ask of him, and he plays several spots for us in addition to special teams. He's a fine all-around player."

RICHARD ALLEN, LB



Oklahoma State 6-2 235 Born: August 8, 1954 Year Oiler: Rookie Year NFL: Rookie How Acquired: Free Agent, 1977

Played nose guard, end and linebacker at OSU Lettered four

years Started three years, saw a lot of action as a frosh Lettered four years at Lawton High in Lawton, Oklahoma All-Conference and All-District Also All-League in track Born in Reagan, Texas Resides in Lawton, Oklahoma.

WARREN ANDERSON, WR





West Virginia State 6-2 195 Born: July 3, 1955 Year Oiler: Rookie Year NFL: Rookie How Acquired: Drafted 4th round, 1977

Nicknamed Mr. Offense. Holds virtually all the school receiving and kickoff return records Set school and NAIA Kickoff Return Record, 106 yards (11 seconds expired on score clock) Also made 99 yard return Teams leading receiver past two years

Return Record, 106 yards (11 seconds expired on score clock) Also made 99 yard return ... Teams leading receiver past two years ... Career rushing: 31 attempts for 141 yards, 4.6 average Career scoring 80 points 106 yard K.O. Return longest in W.V.I.C. and longest ever in W. Virginia Did not play till 6th game in 1973, then proved durability by never missing a game throughout career Triple teamed in one game but made 5 last quarter catches for 123 yards and one TD leading team to victory School records: Most receptions season, 31; most yards receiving season, 550; most TD receptions season, 4; most receptions game, 8; most kickoff return yards game, 176; most career receptions, 95; most yards receiving career, 1394; most TD receptions career, 11; most kickoff returns career, 39; most kickoff return yardage career, 920 yards Longest reception was 47 yards All-W. V. I. C. Honorable Mention N.A.I.A. All American. Enjoys community work Criminal Justice major Played at James Blair High in Williamsburgh All-Peninsula, All-Eastern Regional and All-State selection as an end Started two years at Guard on the basketball team.

MIKE BARBER, TE



Louisiana Tech 6-3 235 Born: June 4, 1953 Year Oiler: 1 Year NFL: 1

How Acquired: Drafted 2nd, 1976

PRO: Missed the 1976 season because of tendonitis Played briefly against Tampa Bay.

COLLEGE: First team All-American, AP and NEA. Senior Bowl... Played with 1974 NCAA Division II Finalists... 4.5 speed in the 40... 13.7 in college high hurdles. 57 career receptions for 1,235 yards and 17 TD's... First catch as a collegian was a school record 94-yard TD... Started at QB early in college career... Two-time All-America... Placed in both 440-yard and 120-yard hurdle races in Southland Conference track meet.

Moved to wide receiver as a sophomore and then to tight end, PERSONAL: Born in Marshall, Texas ..., White Oak High OB and MLB Enjoys the outdoors and meeting people Makes home in Missouri City, Texas ..., Outstanding player in the Texas High School All-Star game as a linebacker.

Bum says "Mike is like and extra value for us because we didn't get a chance to evaluate him last year. Its like having two second round draft choices."

HORACE BELTON, RB



Southeastern U.

5-9 197

Born: July 16, 1955

Year Oiler: Rookie

Year NFL: Rookie

How Acquired: Free Agent, 1977

A Standout college ball carrier ... Started three seasons gained 1061 yards on 206 carries, 5.2 average, junior year Also scored 15 TD's Named All-GSC, All-District NAIA Honorable mention All-American Born in Baton Rouge, Louisiana Studied Law Makes home in Baton Rouge, La.

ELVIN BETHEA, DE



36



North Carolina A&T 6-2 260 Born: March 1, 1946 Year Oiler: 10 Year NFL: 10 How Acquired: Drafted 3rd, 1968

PRO: Started all games last year Led team in QB sacks, 14¹/₂.... Was team leader in sacks five times in the last eight years Credited with 86 tackles and 63 assists in '76 Team leader

COLLEGE: Two-year NAIA All-American at North Carolina A&T Also participated in track program.

PERSONAL: Born in Trenton, New Jersey Central High in Trenton Enjoys fishing and hunting and archery Nickname; Big E Brother Warren is DT at N. Carolina A&T

Father of two children, Lamonte and Brittany Now makes home in Houston.

Bum says, "Elvin had the best year of his whole career in 1976. He played better last year than I even dreamed he could play. He played good the year before, but he played great last year. Elvin is one of those guys who practices and plays every game every week, hurt or otherwise, it doesn't make any difference."

GREGG BINGHAM, MLB



 LB
 54

 Purdue
 54

 6-1
 230

 Born: March 13, 1951

 Year Oiler: 5

 Year NFL: 5

 How Acquired: Drafted 4th, 1973

PRO: Started in all 14 games last season Team leader in

tackles, 100, and assists, 91.... Credited with 2 sacks, 2 interceptions, 2 forced fumbles and was co-leader in fumbles recovered, 3 Had led the Oilers in tackles and assists each of the past three seasons Started in every game since joining the Oilers

seasons Started in every game since joining the Olers Plays on field goal and PAT special teams 12 career interceptions Made 3 interceptions against Buffalo in '74 Selected on All Rookie Team and Honorable Mention All-Pro '74

COLLEGE: All-Big Ten and All American . . . UPI Lineman of the Week at least once per year during his last three years at Purdue Made 128 unassisted tackles in junior season North-South All-Star Game.

PERSONAL: Native of Chicago, Illinois Gordon Tech High Nickname, Devil Married to the former Maureen Foster of Long Beach, California Resides in Houston and operates a small fleet of car wash agencies.

Bum says, "He's a four year starter and all he's done is improve every year."

DAVID BOHANNON, LB





Prairie View

6-1 249

Born: February 15, 1954

Year Oiler: Rookie

Year NFL: Rookie

How Acquired: Free Agent, 1977

A star running back at Prairie View Was one of top rushers in Southwestern Conference as a soph when he gained 522 yards . . . Also scored 4 TD's Named Outstanding Offensive Player by team-mates Also threw the discus, best was over 159 feet Born in Dekalb, Texas All-State RB at Dekalb High, gained over 1000 yards senior year Was a Physical Education major College nickname: Shack Makes home in Dekalb.

ROBERT BRAZILE, OLB



Jackson State 6-4 238 Born: February 7, 1953 Year Oiler: 3 Year NFL: 3

How Acquired: Drafted 1st, 1975

PRO: Has been a starter since joining the Oilers Made 82 tackles, 75 assists, 6½ sacks and forced 2 fumbles last year ... All-Pro last year and played in his first Pro-Bowl ..., NFL Defensive Rookie of the Year in '75 and named to virtually every All-Rookie squad ... NFL Rookie of the Year ... Credited with 7 sacks, 138 total hits, two forced fumbles and 4 fumble recoveries in his rookie season ... Has 4.6 speed in the 40 Has seen action on special teams and was a stand-out performer.

COLLEGE: Started college career as a tight end but moved to linebacker sophomore year Set school record with 129 tackles and 79 assists in '74 Concensus All-American and unanimous All-Conference Conference interception leader in '74 with 9 Senior Bowl and College All-Star Games Was the 6th player selected in the '75 NFL draft.

PERSONAL: Born in Mobile, Alabama Married to the former Alice Cook. The Braziles' have two children, Sherri and Robert III and reside in Jackson, Mississippi. Bum says, "He could start for this football team in about three or four different places. He's that kind of an athlete, he's not only big and fast, he's a great athlete. He could play tight end, defensive line and any one of the linebackers."

WILLIE BRISTER, TE



85 Southern U. 6-4 236 Born: January 28, 1952 Year Oiler: 1 Year NFL: 3

How Acquired: Free Agent, 1977

PRO: Drafted by New York Jets 15th round, 1974 Released by Jets, 1976, signed with Houston, 1977 Played both tight end and wide receiver with Jets Played in 12 games each season, started against Vikings in '75 Caught 4 passes for 49 yards in another start, against the Oilers.

COLLEGE: Used mainly as a blocker at Southern U. . . . Honorable mention All-SWAC Graduated with degree in History-Social Studies.

PERSONAL: Born in Tylertown, Mississippi Southern Lab High in Baton Rouge, La. . . . Has three brothers, all involved in athletics at either the high school or collegiate level Nickname; Slick Resides in Baton Rouge, Louisiana.

GARY BROUSSARD, WR



McNeese State 6-1 178 Born: May 12, 1953 Year Oiler: Rookie Year NFL: Rookie How Acquired: Free Agent, 1977

A top receiver at McNeese Led team in '73.... An all around athlete, scores in the 70's on the golf course Born in Port Sulphur, Louisiana... Delta Heritage High, won letters in baseball, football, basketball and track Received degree in Health and Physical Education Makes home in Port Sulphur, La.

KEN BURROUGH, WR



Texas Southern 6-4 210 Born: June 14, 1948 Year Oiler: 7 Year NFL: 8 How Acquired: Trad

How Acquired: Trade from New Orleans, 1971

PRO: Drafted by New Orleans, 1st round in 1970.... Traded with DT Dave Rowe to Houston for RB Hoyle Granger, OT Terry Stoepel, DE Charlie Blossom and the Oilers 2nd choice in '71.... Has made at least one reception in 50 consecutive games since joining Houston, the streak started Oct. 7, 1973 vs Los Angeles.... Did not play in the final 3 games of the '74 season due to a broken







arm . . . Oilers leading receiver last year, 51 for 932 yards and 7 TD's, longest was 67-yard TD pass against San Diego . . . Oilers top receiver past 3 years . . . Top performance in '76 was against the Chargers: 5 receptions for 136 yards and 2 TD's . . . Fifth leading receiver in the AFC last year. . Despite being double covered all season Burrough missed becoming the first receiver since the AFL-NFL merger to post back to back 1000-yard receiving seasons by 68-yards . . . His 53 catches in '75 produced 1,063 yards and 8 TD's and an invitation to the Pro-Bowl . . . Set two Pro-Bowl records; Most yards gained receiving, game, 96; Longest reception, 64-yards for a TD . . . Oiler QB Dan Pastorini was the passer on the record passing play . . . Had 5 games in '76 in which he caught passes for 90 yards or better, 2 over the 100 yard mark . . . His 24 TD receptions since joining the Oilers average 50.1 yards per catch . . . His scoring aerials are: 62, 57, 52, 80, 3, 49, 25, 47, 22, 56, 77, 57, 59, 46, 68, 13, 75, 42, 67, 54, 53, 69, 16, and 54 yards Was also used as a kickoff return man early in his NFL career, 23 returns for 455 yards.

COLLEGE: A stand-out athlete at Texas Southern All-American in both Football ('69 and '70) and Track All-SWAC '67, '69 and '70 138 receptions for 1,912 yards during college career College All-Star and Senior Bowl Games Texas Southern University MVP Award 1969-70 New Pittsburgh Courier All-American Award 1970.

PERSONAL: Native of Jacksonville, Florida.... Quarterback and defensive back at William Raines High.... Hobbies include: tennis, golf, billiards and backgammon Burrough is also an avid amateur horticulturist.... Very active in Civic, Charity and Community affairs.... Campaign Chairman for the NAACP.... Board of Directors with the Leukemia Society of America, Inc..... Jacksonville Pro Football Player of the Year Award, 1975..... Houston Lawyers Ass. Award, 1975..... Pat Neff Elementary School Leadership Award, 1975-76..... Nickname: Double O..... Resides in Houston.

Bum says, "He's a special class individual, a class person as well as being a class football player. Kenney's a great leader on our team, but he's one of those quiet leaders. He doesn't talk, he does. He's an actor not a talker."

AL BURTON, DE



Bethune-Cookman

68

6-5 265

Born: March 30, 1952

Year Oiler: 2

Year NFL: 2

How Acquired: Free Agent, 1976

PRO: Signed as free agent by Dallas, 1975.... Released by Cowboys September '75; signed with Houston Played in 12 games last year, started 6 Credited with 21 tackles and 13 assists.

COLLEGE: Received degree in religion and philosophy from Bethune-Cookman . . . All-Conference 1st team 1973-74-75, All-American 1974-75 (Mutual Black Network).

PERSONAL: Born in Daytona Beach, Florida Mainland Sr. High, starred at DE and OT Hobby, creative gadgetry . . . Performed in movie 'Semi-Tough' Very active with the churches in Daytona Beach in improving the community by working with young people and their parents through the Fellowship of Christian Athletes Nickname: Tracy and Reb.

Bum says, "He improved all year long. In the middle of the year, I didn't know if he was going to be good enough to be a starter, but he started coming along and he got better as the season progressed."

SKIP BUTLER, KI-P



Texas-Arlington

6-0 200

Born: October 21, 1947

Year Oiler: 6

Year NFL: 7

How Acquired: Free Agent, 1972

PRO: Drafted by Green Bay, 4th in 1970 ... Released by Packers and signed by New Orleans in '70; released by Saints and signed by New York Giants in '71; signed with Houston after being released by Giants Second All-Time Oiler scorer, 330 points Holds Oiler mark for consecutive PAT's, 75.... Is closing in on numerous Houston kicking records Successful on 16 of 27 FG's last year Conversions were: 33, 44, 54, 28, 22, 40, 31, 18, 31, 36, 39, 29, 43, 22, 32, and 31 yards Misses: 45, 44, 46, 55, 44, 36, 50, 44, 36, 32 and 55 yards Butlers 54-yard three pointer against Buffalo, September 19, 1976, was his career longest and second longest in Oiler history Connected on 24 of 24 PAT attempts in '76 Punted 12 times last year, averaged 33.6 Serves as Houston player co-rep. 58.8 FG percentage with Houston.

COLLEGE: All time scoring champion while at Texas-Arlington Scored 216 points, more points by kicking than any other collegian, 44 FG's Established 13 college records, 5 National records Sporting News, AP, Sports Illustrated (2-years) and Little All-American.

PERSONAL: Born in Gladwater, Texas ... QB-kicker at Gladwater High ... Hobbies include: tennis, golf, bowling and basketball ... Co-chairman for the National Association for Retarded Children ... Co-chairman Big Brother ... Recipient of Special Award for Special Olympics Coordinator ... Married to the former Sandra Hill of Irving, Texas ... The Butlers reside in Arlington, Texas, along with their two children, Karon Brooke and Kyle Blaine.

Bum says, "He finished in the NFL's top ten, his consistency was pretty good. In fact, he didn't miss and extra point last year, and I can't remember the last time he missed one."

BOBBY BYARS, DB



Cheyney State 6-1 185 Born: August 14, 1952 Year Oiler: 1 Year NFL: 1 How Acquired: Free Agent, 1977

PRO: Selected by Houston 15th round 1976 draft Released by Oilers before season Signed as a free agent, 1977.

COLLEGE: All-around athlete at Cheyney 4.7 speed in the 40.

PERSONAL: Born in Cheyney, Pa. . . . Makes home in Cheyney area.

GEORGE CAMPBELL, WR



McMurry

6-1 190

Born: November 29, 1953

Year Oiler: Rookie

Year NFL: Rookie

How Acquired: Free Agent, 1977

41

26

Joined Houston as a free agent, 1977 Three year starter at McMurray Selected Most Outstanding Back by teammates and coaches All-District NAIA in '74 Holds school records for most receptions, game, 13, against Arkansas at Monticello and longest run from scrimmage, 87 yards Born in Houston, Texas Jesse H. Jones High . . . All-District Four WR Played under coach Buddy Hamrick Nickname: Soup Hobbies: knitting and punch needlepoint Makes home in Houston, Texas.

ROB CARPENTER, RB



Miami, Ohio 6-1 214 Born: April 20, 1955 Year Oiler: Rookie Year NFL: Rookie How Acquired: Drafted 3rd choice

in 3rd round, 1977

Rushed for over 1,000 yards each of past two season . . . One of top rushers in schools history . . . Played on three winning Tangerine Bowl teams . . . MVP in East-West and Ohio Shriners All Star Games despite playing on losing team Honorable mention All American as a Junior . . . All Conference twice . . . Mid American Player of the Week several times . . . Led team in scoring two years Education major Broke Rex Kern's total and single season yardage records at Langester High single season yardage records at Lancaster High Rushed for 1556 yards Senior year including 300 in one game Named for Ernie-Godfrey Scholar-Athlete Award AP & UPI All State Pole Vaulter in high school hobbies include farming and carpentry Helped father construct home.

DAVID CARTER, C



Western Kentucky



6-2 225

Born: November 27, 1953

Year Oiler: Rookie

Year NFL: Rookie

How Acquired: Drafted 2nd choice in 6th round, 1977

Four year starter All-Ohio Valley Conference in junior year . . Played in North-South All-Star game . . . Starter in Division II national playoffs in 1973-75 Was the long snapper for four straight years and never made a bad one Captain at Western Kentucky his senior season . . . Education major . . . Catcher on the baseball term at Western Kentucky for two seasons and was also the designated hitter Tied school record for most doubles in a season Credited as the team leader on the football squad Won high school All-State honors at Lincoln High School in Vincennes, Indiana.

RONNIE COLEMAN, RB



Alabama A&M 5-10 198 Born: July 9, 1951 Year Oiler: 4 Year NFL: 4 How Acquired: Free Agent, 1974

PRO: The Oilers top rusher last season, 684 yards on 171 attempts for a 4.0 average and 2 TD's ... Also the teams 3rd leading receiver, 39 catches for 228 yards and 3 TD's Returned 7 punts for 91 yards including a 69-yard scoring return against Cincinnati Top effort was 142 yards vs. Tampa Bay Started all but one game in '76, injured and missed contest with Oakland Oilers top rusher in '75, 790 yards.

COLLEGE: Standout athlete at Alabama A&M Football and baseball Team MVP, 1970, All-SIAC, 1970-71-72 and North Alabama MVP, 1970 Played and roomed with brother for two years in college, in one game Ronnie scored two TD's on offense while his brother, Percy a middle linebacker, scored two on interceptions Received Bachelor of Science Degree in social studies. PERSONAL: Born in Jasper, Alabama Shares birthday with O.J. Simpson Walker High, QB, RB, DB and LB Hobbies include: Bowling, diving, swimming, sledding, hunting and fishing Nickname: Bubble Eyes ... Recently honored when his hometown, Jasper, Ala. celebrated 'Ronnie Coleman Day' Married to the former Linda Means of Eutan, Ala..... The Colemans and their daughter Taffany make their home in Houston. Bum says, "Ronnie's going to be an excellent back this year. We're going to have a lot stronger running game and Ronnie's the guy thats going to help make it stronger. He's also a good punt returner and special teams player, he does everything well."

ORLANDO JAMES COLLERT, RB



Year NFL: 1

Middle Tennessee

Year Oiler: 1

Born: July 21, 1951

5-10 200

How Acquired: Free Agent, 1977

PRO: (Formerly know as Bobby Joe Easter) Selected by Buffalo 8th round, 1976 Released by Bills prior to the start of the season Signed by Houston March, 1977

COLLEGE: Rushed for 791 yards and six TD's senior year Played four different positions as a junior Also caught 11 passes for 240 yards and two TD's final two years.

PERSONAL: Born in Lincolnton, North Carolina . . . Lincolnton High . . . Resides in Lincolnton, NC.

CHARLES COLLINS, OT



Southwest Texas State 6-2 265 Born: February 12, 1954 Year Oiler: Rookie Year NFL: Rookie

How Acquired: Free Agent, 1977

Played both guard and tackle at Southwest Texas State.... Native of Bellaire, Texas . . . Played at Bellaire High Played two years at Wharton Junior College Makes home in San Marcos. Texas.

EDWIN COLLINS, WR



78



Rice

6-1 189 Born: February 10, 1952

Year Oiler: 1

Year NFL: 1

How Acquired: Free Agent, 1977

Has had trials with the Baltimore Colts and New York Jets Played his college ball at Rice Resides in Houston Received degree in business.

CURLEY CULP, MG



Arizona State 6-1 265 Born: October 10, 1946 Year Oiler: 4 Year NFL: 10

How Acquired: Trade from Kansas City, 1974

PRO: Drafted by Denver, 2nd 1968 Traded by Broncos to Kansas City for 4th round draft choice, 1968 Traded with 1st round choice from Chiefs to Oilers for DT John Matuszak and a 3rd choice, 1974 Has started in all games since joining the Oilers ... Credited with 69 tackles, 42 assists, 7 sacks, 3 forced fumbles and 2 fumble recoveries last season All-Pro and Pro Bowl past two years Pro Bowl following 1971 season Led Oilers in sacks in '75, 11½.... Named to just about every All-AFC and most All-Pro teams in '75.... Selected the NFL's Outstanding Defensive Player by NEA and received the George Halas Trophy in '75.... Played with Kansas City in Super Bowl victory over Minnesota in 1970 Played in AFC Championship game and the AFL All-Star game in '69.

COLLEGE: Two-sport standout at Arizona State ... All-America in football and NCAA heavyweight wrestling champion in '68.... Named to the U.S. '68 Olympic wrestling squad ... Three time WAC wrestling champ ... Time and Sporting News All-America ... Captained ASU wrestling team and won All-America honors twice ... Student-Athlete of the Year Award ... Maintained near B average in business.

PERSONAL: Born in Yuma, Arizona Excellent paddle ball player One of ten children Strengthened body tossing 50-pound barrels on fathers farm Enjoys music Makes home in Houston.

Bum says, "I'm glad we've got him, he's so strong and so fast. He's what a football player ought to be."

BILL CURRIER, DB



20 South Carolina 6-0 190 Born: January 5, 1955 Year Oiler: Rookie Year NFL: Rookie How Acquired: Drafted 9th, 1977

Three year starter . . . High among teams leading tacklers past two seasons Selected on All South Independent All Star squad Blue-Gray Game Active member of Fellowship of Christian Athletes Business Administration Major.

STEVE DAVIS. WR





6-1 210 Born: June 11, 1954 Year Oiler: Rookie Year NFL: Rookie How Acquired: Drafted 8th, 1977

in 1976 Cotton Bowl and 1977 Sugar Bowl.

JOE DAWKINS, RB



33 Wisconsin 6-2 220 Born: January 27, 1948 Year Oiler: 2 Year NFL: 8 How Acquired: Trade from New

York Giants, 1976

PRO: Drafted by Houston 10th round, 1970 Traded by Oilers to Denver for RB Dickie Post, 1971 Traded by Broncos to New York Giants for 3rd round draft choice, 1974 Traded by Broncos to New York Giants for 3rd round draft choice, 1974 Came back to Oilers from Giants in '76 for 7th round draft choice. Played in all 14 games last season, started 2 Gained 67 yards on 31 attempts Has played in 98 straight regular season games since entering the NFL Gained 999 yards in two years with the Giants Rushed for 706 in '73 with Denver Led Giants in rushing and receiving in '74 and rushing in '75.

COLLEGE: Started collegiate career at Los Angeles City College

.... Moved to Wisconsin, earned two letters gaining 816 yards on 188 carries for a 4.3 average Played WR, HB, FB, and LB.... Junior College All-League Also played baseball and basketball. **PERSONAL:** Born in Los Angeles, California Freemont High, QB, HB and LB Hobbies include: photography, tennis and film editing Nickname: Joe D Makes his home in Los Angeles with wife Cheryl.

KARL DOUGLAS, QB



Texas A&I 6-3 215 Born: June 17, 1949 Year Oiler: 1 Year NFL: 1

How Acquired: Free Agent, 1977

12

PRO: Selected by Baltimore 3rd round, 1971.... Member of Colts Taxi squad in '71.... Released by Colts in '72.... Played in Canadian Football League three years... 1973, 16 games, and 1974, 13 games with British Columbia Lions.... 1974, 3 games, and 1975, 16 games with Calgary Stampeders... Signed as free agent by Houston, 1977.

COLLEGE: Broke most of Randy Johnson's records at A&I MVP in NAIA Championship game Best season was junior year, 141 of 249 for 2025 yards and 14 TD's

PERSONAL: Born in Houston, Texas . . . E.E. Worthing High Resides in Houston, Texas.

ELBERT DRUNGO, OT



Tennessee State 6-5 265 Born: April 30, 1943 Year Oiler: 9 Year NFL: 9

How Acquired: Drafted 3rd, 1969

PRO: Started in all 14 outings last year, has been a starter since second year with Oilers Plays on all FG and PAT teams Has played both guard and tackle during career Has recovered 4 fumbles returned one KO in his career Named Oilers Outstanding Lineman in '71.

COLLEGE: All-Conference tight end for three years ... Played linebacker as a freshman ... All-America as a junior and senior ... Most Improved Player Award, '67... Royal Crown, Pittsburgh Courier and Ebony All-American selections ... Played with 1966 National Collegiate Champion Tennessee A and I... Twotime winner of the W.A. Scott II Award presented by the Atlanta Daily World.

PERSONAL: Born in Columbus, Mississippi R.E. Hunt High, FB.... Hobbies: drawing and tennis Married to the former Deborah Louise McMichael of Springfield, Ohio Makes home in Hermitage, Tennessee.

Bum says, "Will probably be a guard this year, he's got enough ability to play either guard or tackle. He's a tough kid and he's consistent, whatever he does, he does it consistently, he gives you an honest days work."

CHEZ EVANS, OT



Oklahoma 6-2½ 270 Born: November 13, 1954 Year Oiler: Rookie Year NFL: Rookie How Acquired: Free Agent, 1977

Played on Oklahoma's National Champion in 1974 and '75 A three year starter Played both DT and OT during collegiate career Credited with key block for Oklahoma's initial score in the '74 game against Texas Sophomore year he backed up Leroy Selmon on defense before switching to offense for the Texas game A star RB at Seminole High in his hometown Seminole, Oklahoma.

ED FISHER, OG





Arizona State 6-3 250 Born: May 31, 1949 Year Oiler: 4 Year NFL: 4

How Acquired: Free Agent, 1974

PRO: Signed as a free agent in 1973 by Kansas City..., Claimed on waivers by Oilers in '74.... Started all 14 games last season Played in 14 games in '75, his first full season at OG after playing with the defense in '74.

COLLEGE: All-Conference OT at Arizona State . . . Received Bachelor of Arts degree in secondary education.

PERSONAL: Born in Stockton, California Lincoln High, OT and DT Hobbies: working with stain glass windows, racketball and restoring antiques Married to the former Nan Seidner of Chicago, Illinois, and resides in Phoenix, Arizona.

Bum says, "Ed Fisher is one of the most talented football players on our offensive line, ability wise he could probably play center or guard, and play either very well. He's getting bigger every year, his first year here he was 238. And of course he's a great special teamer too."

EDDIE FOSTER, WR



Houston 899 5-10 185 Born: June 5, 1954 Year Oiler: Rookie Year NFL: Rookie How Acquired: Drafted 8th, 1977

Led team in receiving, 25, and yards gained receiving, 520 Scored 2 TD's Longest reception 45 yards Played tight end last season after starting the two previous years at split end Played for Southwest Conference Champion Started in three Bowl Games; last year's Cotton and two Bluebonnet Made 73 yard TD catch in '74 Bluebonnet Bowl Hotel Restaurant Management Major Native Houstonian All America and two time All City and All District at Kashmere High

HAYDEN FRY, RB



North Texas State 6-2 205 Born: September 30, 1953 Year Oiler: Rookie Year NFL: Rookie How Acquired: Free Agent, 1977

Played defensive back and flanker at North Texas State Started at both positions Oldest son of Hayden Fry, 1973 College Coach of the Year by the Texas Sports Writers Association Born in Quantico, Virginia Makes home in Denton, Texas.

JIMMY GILES, TE





Alcorn State 6-3 225 Born: November 8, 1954 Year Oiler: Rookie

Year NFL: Rookie

How Acquired: Drafted 2nd choice in 3rd round, 1977

Enrolled at Alcorn on baseball scholarship ... Also played basketball ... Played football two years ... Considered top prospect Played 3rd base and outfield in minor leagues for Dodger organization. Played in S.W. vs S.E. All Star Game in Los Angeles Used primarily as a blocker last season, made 10 catches for 113 yards, 1 TD. "We feel Jimmy will make an outstanding contribution to the Oilers because he has speed, size and ability and has proven to us he can catch the ball in traffic. He should develop into one of the top tight ends in the NFL," stated Alcorn Coach Marino H. Casem.

MIKE GREEN, P-WR



Ohio University 6-4 195 Born: August 15, 1954 Year Oiler: 1 Year NFL: 1

How Acquired: Free Agent, 1977

PRO: Selected by Miami 16th round 1976 draft Released by Dolphins, signed with Houston in 1977.

COLLEGE: All-Mid-American Conference punter twice and All-MAC wide receiver in 1975.... Averaged 41.8 yards on 59 punts in '75.... Longest was a school record 75 yards.... AP honorable mention All-American Team MVP in '73 and '75.... Caught 50 passes for 642 yards and 3 TD's senior year Career total of

88 receptions for 1288 yards and 8 TD's Played in East-West Shrine game.

PERSONAL: Born in Cedar Fallas, Iowa . . . All-State honorable mention in basketball at Athens (Ohio) High and baseball letterman . . . Brother of punter David Green, Cincinnati Bengals Resides in Athens, Ohio.

JOHN HADL, QB



Kansas

6-1 214

Born: February 15, 1940

Year Oiler: 2

Year NFL: 16

How Acquired: Trade from Green Bay, 1976

21

PRO: Drafted by San Diego 3rd round, 1962.... Traded by Chargers to Los Angeles Rams for DT Coy Bacon and RB Bob Thomas, 1973.... Traded by Rams to Green Bay for five draft choices (1st, 2nd and 3rd in '75 and 1st and 2nd in '76), 1974.... Traded with DB Ken Ellis and two draft choices to Houston for QB Lynn Dickey, 1976.... Started four games in '76 when Dan Pastorini was injured He directed the 13-point underdog Oilers to a 3-point advantage over the Bengals in his first start; before Cincinnati escaped with a last minute victory on a 49-yard scoring bomb.... The following week against the Steelers Hadl directed the Oilers to 16 points, the first scores allowed by the Pitt defense in 23 quarters, but the Steelers, capitalizing on Oiler errors posted the victory In his third start, vs. Atlanta, Hadl piloted the Oilers to a 20-14 victory which snapped a six-game losing streak Against the Falcons he completed 18 of 26 for 222 yards and 2 TD's Hadl finished the '76 season with 60 completions in 113 attempts for 644 yards and 7 TD's Ranked among the top three NFL passers for Most Yards Gained, leftime, and Most Passes Attempted, lifetime, and fourth for Most TD Passes, lifetime Three-time Charger MVP Still Holds most of San Diego passing records Played in four AFL All-Star games, '64, 65, '68, '69 Played in three AFL Championship games, '64, 65, '68, '69 Played in three AFL Championship games, '64, 65, '68, '69 Played in three AFL Championship games, '63, '64, '65 Had a streak of 36 TD passes in 38 games from '66 to '68 Had a streak of 36 tD passes in 38 games from '66 to '68 Had a streak of 36 tD passes in 38 games from '66 to '68 Had a streak of 36 tD passes in 38 games from '66 to '68 Had a streak of 36 tD passes in 38 games from '66 to '68 Had a streak of 36 tD passes in 38 games from '66 to '68 Had a streak of 36 tD passes in 38 games from '66 to '68 Had a streak of 36 tD passes in 38 games from '66 to

COLLEGE: Three-time All-Big Eight and two-time All-American Only player to be selected MVP in East-West shrine and College All-Star games Led NCAA University Division in punting, 1959.

PERSONAL: Born in Lawrence, Kansas . . . Now makes home in Houston . . . Active in many charity projects, including a program to aid the American Indian.

Bum says, "He has so much to offer us, and with his experience he is a great asset. I know that John is going to have a great year with us. He has just a great attitude about the game and what it takes to win." TED HAND, C



Eastern Michigan U.

6-2	25	0
Year	Oiler:	1
Year	NFL:	1

Born: July 10, 1951

How Acquired: Free Agent, 1977

Joins the Oilers after two seasons with the Hamilton Tigers in the Canadian Football League, and one with Detroit in the WFL..... Went to camp with New England in 1974.... Born in Hazel Park, New Jersey.... West Milford High in West Milford, N.J.... Has degree in business administration Makes home in Butler, New Jersey.

DON HARDEMAN, RB



61



Texas A&I 6-2 235 Born: August 13, 1952 Year Oiler: 3 Year NFL: 3

How Acquired: Drafted 1-A, 1975

PRO: One of two first round draft choices in '75 Played in 12 games last season, started two 32 carries for 114 yards and one TD 24.4 kickoff return average on 7 returns Standout special teams performer, among leading tacklers on kickoff coverage team Started most of 1975 gaining 648 yards and scoring 5 TD's Named on numerous All-Rookie teams 4.6 in the 40 15th player chosen in the '75 draft.

COLLEGE: Two-way All-America, RB and LB Led Texas A&I to National Championship senior season rushing for 1,547 yards, 7.2 average, and 18 TD's . . . 3rd in nation in scoring, 108 points . . . 119.9 yards per game average . . . All-American line backer as soph and junior . . . All-American RB senior campaign . . . MVP in NAIA Champion Bowl . . . Senior Bowl and College All-Star game . . . Received degree in Physical Education.

PERSONAL: Born in Killeen, Texas Hobby: writing poetry Resides in Houston with wife June and two sons.

Bum says, "We're expecting a lot out of Don Hardeman this year. He's one of those players who can be as good as he wants to be if he just makes up his mind he wants to. He's going to have some good competition this year, so it isn't going to come easy for him."

LARRY HARRIS, G-T



Oklahoma State 6-3 274 Born: August 4, 1954 Year Oiler: 1 Year NFL: 1

How Acquired: Drafted 7th, 1976

PRO: Selected in 7th round, 1976 Was on injured reserve in '76.

COLLEGE: Played defensive tackle as soph Moved to OT for junior and senior seasons Played for Bum Phillips frosh year. PERSONAL: Born in Sherman, Texas Played OT in high school, All-District Also lettered in basketball and track, won district discus title Resides in Houston, Texas.

DENNIS HAVIG, G





Colorado 6-3 251 Born: May 6, 1949 Year Oiler: 2 Year NFL: 7 How Acquired:Trade from Atlanta,

1976

70

PRO: Selected by Atlanta 8th round, 1971.... Traded by Falcons to Houston for LB Guy Roberts, 1976.... Played in all 14 games last year A starter for the Falcons since mid '73.... Taxied in '71.... UPI and Football Digest All-Rookie squads in '72....

COLLEGE: All-Big Eight and Outstanding Lineman with Colorado in '70'69 and '70 Liberty Bowls East-West Shrine All-Star Game and Senior Bowl.

PERSONAL: Born in Powell, Wyoming Powell High, FB Hobbies: golf, tennis and bowling Works in transportation Married to the former Debra Burgener of Powell, Wyoming The Havigs' have three children; Megan, Mandi and Mallory and make their home in Marietta, Georgia.

CONWAY HAYMAN, G



Delaware

6-3 260

Born: January 9, 1949

Year Oiler: 3

Year NFL: 5

How Acquired: Free Agent, 1975.

PRO: Drafted by Washington 6th round, 1971.... Released by Redskins and signed by New England, 1972.... Released by Patriots and signed by Los Angeles, 1974.... Released by Rams and signed with Houston, 1975.... Did not play in '71, taxied in '72 and '73.... Started all 14 games for Oilers last season.... Was stand-out alternate and played on special teams in '75.

COLLEGE: Three-year letterman at Delaware All-MAC, All-East and All-America Also played basketball.

East and All-America ... Also played oaskerball. PERSONAL: Born in Newark, Delaware ... Newark High, end and tackle ... Brother Gary played with Seattle in '76 and Buffalo in '74 and '75 ... Hobbies: tennis, reading, writing, dancing, boxing and sewing ... Is currently attending the University of Houston in a Masters of Business Administration program Enjoys working with young people ... One of three elected 'Concerned Citizen of Columbia, 1973'.... Nickname; Earl ... Makes home in Houston.

JOHN HOUSMAN, RB



Houston



6-3 208

Born: October 28, 1954

Year Oiler: Rookie

Year NFL: Rookie

How Acquired: Free Agent, 1977

The seventh leading rusher in Cougar history with 1788 yards in three campaigns . . . Named Outstanding Offensive Player in the '75 Astro-Bluebonnet Bowl . . . Best season was soph year, 988 yards gained rushing . . . A native of Killeen, Texas . . . Two-time Ail-District player at Killeen High, also a straight A student and a member of the National Honor society.

HARVEY HULL, LB



Four year starter Made 76 solo tackles, 31 assists, 8 sacks and recovered 2 fumbles last season Named first team all Southeastern Conference by A.P. & U.P.I. Second team All America . . . North-South and East-West All Star Games Led team with 90 primary tackles, 57 assists and 18 sacks Junior year . . . U.P.I. Lineman of the Week after 15 unassisted tackle performance against Southern Mississippi Created fumble against Alabama sophomore year; recovered ball and scored on 45 yard return Birmingham News Freshman All-SEC, two time MVP in High School Education Major.

KEVIN HUNT, T



Doane, Neb. 6-5 260 Born: November 29, 1948 Year Oiler: 5 Year NFL: 7

How Acquired: Free Agent, 1973

PRO: Drafted by Green Bay 10th round, 1970 Traded by Packers to New England for OG Bill DuLac, 1973 Claimed on waivers from Patriots by Oilers, 1973 Played in 13 games for Houston last year, started 7 Saw a lot of action on special teams Was top backup OT in '75 Started several games for Packers.

COLLEGE: NAIA Small College All-America ... Also played baseball Standout DT Also a kicking specialist.

PERSONAL: Born in Framingham, Massachuestts.... Wahconah Regional High in Dalton, Mass.... Drafted by the Minnesota Twins baseball team Married to the former Joan Sahling of Woodriver, Nebraska... The Hunts reside in Houston and became the proud parents of twin daughters born in January, Mandy and Kelly.

Bum says, "Boy, he did a heck-of-a job for us last year. When (Greg) Sampson was hurt Kevin stepped right in and started seven games and in those seven games he was the aggressor."

OVE JOHANSSON, K



Abilene Christian 5-10 175 Born: March 31, 1948 Year Oiler: Rookie Year NFL: Rookie How Acquired: Drafted 12th, 1977

Kicked the longest field goal in history of game, 69 yards A soccer All American at Davis and Elkins before transferring to Abilene Christian Hit on 8 of 15 FG's and 34 of 37 PAT's Conversions were from; 21, 22, 28, 33, 37, 42, 43 and 69 yards Misses were; 34, 41, 47, 53, 53, 57, and 57 yards In pre-game practice before 69 yard FG he hit on two from 70 yards First team All Lone Star Conference NAIA Second Team Shrine Bowl in Houston Consistently kicks off into end zone.

AL JOHNSON, RB



Cincinnati 6-0 200

Born: June 17, 1950

Year Oiler: 6

Year NFL: 6

How Acquired: Free Agent, 1972

15

PRO: Saw action in all 14 games last season Excellent special teams performer Returned 8 kickoffs for 150 yards Played in 33 games in first three seasons with Oilers.

COLLEGE: QB at Cincinnati.... Most Improved Player, freshman year.... Outstanding Offensive Back awards three years in a row Co-captain.... Sigma, Sigma Honorary Fraternity, Inc.

PERSONAL: Born in Baltimore, Maryland Douglas High, HB, TE and QB Hobbies include, home, music and cars Nicknames: Dog, AJ and Lord Baltimore Married to the former Cheryl Ann Kearney of Linden, New Jersey Resides in Missouri City, Texas.

Bum says, "Al Johnson is one of the best special teamers I have ever seen in all the time I've been watching the game. He's 'Mr. Special Teams'. He can play for you anywhere, he's filled in at running back, wide receiver, and in the secondary. He'll do whatever you want him to do, plus he's such a great special teamer, I mean excellent and underline excellent."

BILLY JOHNSON, WR



Widner



5-9 170

Born: January 21, 1952

Year Oiler: 4

Year NFL: 4

How Acquired:Drafted 15th, 1974

PRO: Perhaps the best 15th round selection in the History of the NFL draft . . . Played in all games last season, started 13, somewhat hampered by injuries part of the season Oilers 2nd leading receiver for third straigh year, 47 for 495 yards and 4 TD's . . . Longest reception 40 yards Teams top punt and kickoff return man; 39 punt returns for 397 yards (10.2 average, longest 46 yards) and 26 KO returns for 579 yards (22.3 average, longest 53 yards) . . . NFL ranking in '76: Punt Returns, 11th (6th AFC); Kickoff Returns, 22nd (16th AFC); Pass Receiving, 15th (8th AFC) Top game receiving in '76 was 5 for 104 yards and 1 TD against Atlanta Is the All-Time NFL punt return leader, 108 returns for 1424 yards averaging 13.2 yards per return Coholder of NFL record for most TD's scored on returns (punt and kickoff) in a season; 3 punts and 1 KO returned for TD's in 1975 12 career TD's average 41.9 yards per score TD passes: 6, 29, 27, 9, 32, 34 and 40 yards; Punt Returns: 63, 52, and 83 yards; KO Return: 81 yards; Rushing: 47 yards . . . Combined career yardage for receptions, rushing, punt returns and KO returns is 4, 961 yards on 326 plays for an average of 15.3 yards per play Named to the Pro-Bowl in '75, Johnson responded with a record shattering performance and was selected MVP; in 7 plays his offensive output was 263 yards, Pro-Bowl records: Most Yards Gained on Punt Returns, 159; Longest Punt Return, 90-yards; Tied the record for Most Punt Returns, Game, 4 He also returned 3 KO's for 74 yards . . . Two-time Houston MVP in NEA poll . . . Holds majority of Oiler punt and kickoff return

COLLEGE: Set 12 All-time Mid-Atlantic Conference records College Division All-America in '73 Two-time NCAA Division II rushing leader. 1,494 yards in '73 and 1,556 in '74 Tied for lead in points scored with 162 in '72 Career rushing average 8.8, 2,946 yards on 332 carries Last two years averaged 9.7 with 2,518 yards on 258 attempts Scored 45 career TD's including record 20 in '73 Career total offense was 3,737 yards and he scored in 25 consecutive games Also established 9 new alltime NCAA records Averaged 41.7 yards on his TD runs and scored every 7.7 times he touched the ball Shattered virtually all of Whizzer White's seemingly unapproachable all-time rushing records. Referred to in Phila. media as 'Billy Boxoffice'.

PERSONAL: Born in Marcus Hook, Pennsylvania ..., Works in Oiler public relations department in off season making public appearances ..., Does outstanding work with young people ..., Nicknames: 'Billy J' and 'Billy White Shoes' ... Resides in Houston with wife, the former Barbara De Shields, and two children, Marcia and Kendra.

Bum says, "I'd like to see him well this year so he can get back on special teams. He can change the field position for you quicker than anybody other than the referee."



Tennessee 6-1 225 Born: June 12, 1947 Year Oiler: 4 Year NFL: 7

How Acquired: Trade from New England, 1974

PRO: Selected by Dallas 3rd round, 1970 Traded from Cowboys to New England for 4th round choice, 1971 Traded from Patriots to Miami for OT Bill Griffin, 1972 Released by Dolphins and signed by Washington, 1972 Claimed by New England on waivers from Redskins, 1973 Traded by Pats to Houston for 9th draft choice, 1974 Played in all 14 contests for Oilers last three seasons, started all but one in '76 Oilers 2nd leading tackler for second year in a row, 87 tackles and 70 assists 5 QB sacks and forced 2 fumbles A three year starter Played in the '71 Super Bowl Has played in 84 games in 6 years.

COLLEGE: Two-time All-American Southeastern Conference Soph of the Year Once made 12 unassisted tackles and two interceptions in a game while playing with a broken wrist.

PERSONAL: Born in Sandstone, Minnesota Hillsborough High in Tampa, Florida Makes home in Houston.

Bum says, "Steve Kiner has got to be the best the Houston Oilers ever got for a ninth round draft choice. He's been a starter for us for three years and I can't remember him ever missing a game or a practice session."

ERNEST KIRK, DE



Howard Payne 6-2 265 Born: April 14, 1952 Year Oiler: 1 Year NFL: 1 How Acquired: Free Agent, 1977

79

PRO: Joined the Oilers as a free agent in 1974.... Release by Houston prior to start of season.... Signed with Edminton Eskimos in the Canadian Football League in '75.... Started at two positions, DE and OG Was leading tackler on team when moved to guard mid-way through season Move was brought about by rash of injuries on offensive line Was with Edminton when they won the Grey Cup in '75.

COLLEGE: Three year starter All-Conference Second team Little All-American Leading tackler senior and junior year.

PERSONAL: Born in Marlin, Texas . . . Hobbies: basketball, tennis and motorcycle riding . . . Off-season employment: Resident house parent with Texas Youth Counselors Married to the former Adelia Mae Houston of Brownsville, Texas Resides in Brownsville, Texas.

ERNEST KNOX, LB



Southern Methodist 6-2 240 Born: September 20, 1952 Year Oiler: 1 Year NFL: 1

How Acquired: Free Agent, 1977

Was in camp with Kansas City in '75 Played with semi-pro Farris Wheels in '76 Played outside linebacker and defensive end Wharton Junior College, two years Four year performer at Southern Methodist Temple High, Temple, Texas Resides in Dallas.

DANNY LEE, P



NE Louisiana 6-2 190 Born: September 3, 1953 Year Oiler: 1 Year NFL: 1

How Acquired: Free Agent, 1977

11

An 11th round draft choice by New Orleans in 1975.... Set school record junior season averaging 42.9 on 76 punts.... Also set school record with a 73-yard punt Younger brother of David Lee, two-time NFL punting champion while with the Baltimore Colts Surpassed all of Dave's collegiate punting records Born in Minden, Louisiana.... Minden High.

JACK LeVECK, LB



Ohio U. 6-1 225 Born: February 3, 1950 Year Oiler: 1 Year NFL: 3 How Acquired: Free Agent, 1977

PRO: Joined Atlanta as a free agent, 1972 Released by Falcons and signed by St. Louis, 1973 Released by Cardinals and had try-outs with Cleveland and Chicago Played in 24 games with Cards over two-year span Considered a top reserve and a standout on special teams.

COLLEGE: A top performer at Ohio U..... Collected 22 tackles in one game Received Bachelor of Science degree in education. PERSONAL: Born in Columbus, Ohio Watkins-Memorial High Makes home in Pataskala, Ohio.

CHARLES MALITO, WR



Nebraska

6-2 160

Born: September 19, 1953

Year Oiler: Rookie

YEAR NFL: Rookie

How Acquired: Free Agent, 1977

39

55

Joined the Oilers as a free agent in 1977 Played three years at Nebraska Was standout track performer Won the Big 8 outdoor 440 title with a 48.7 in a driving rainstorm Attended Lakewood High, Lakewood, Colorado All-Metro and All-State (State 440 champ) Nickname: Mosquito and Skeeter Resides in Lincoln Nebraska.

CARL MAUCH, C



Southern Illinois 6-4 250 Born: July 7, 1947 Year Oiler: 3 Year NFL: 9 How Acquired: Trade

How Acquired: Trade from San Diego, 1975

PRO: Selected by Baltimore 13th round, 1969.... Released by Colts to Miami on waivers, 1970.... Traded by Dolphins to San Diego for 4th round draft choice, 1971.... Traded by Chargers to Houston for the negotiating rights to G Booker Brown and DB Benny Johnson.... Was the starting center in all 14 outlings last season.... Superb leader both on and off the field.... Team captain.... Has started 83 consecutive NFL games.... Recovered one fumble for a TD in '72.

COLLEGE: Team Captain Spirit Award in senior year Graduated from Southern Illinois with honors, 4.57 out of a possible 5.0, in business management Had the highest grade point average among athletes, senior year at SIU.

PERSONAL: Native of McLeansboro, Illinois McLeansboro Township High, LB and C Hobbies: softball, raquetball and basketball Leading scorer on Oilers basketball team Makes home in Houston with wife Vickie and their three children; Timmy, Christina and Teresa.

Bum says, "Carl Mauch is the leader of our offensive line, he's a spirited leader and a fierce competitor."

STEVE MEYER, DE



Sam Houston State 6-5 245 Born: January 31, 1954 Year Oiler: Rookie Year NFL: Rookie How Acquired: Free Agent, 1977

A native Houstonian Played at Reagan High, Blinn Junior College and Sam Houston State Played both defensive tackle and end Received degree in Physical Education Makes home in Houston.

LINCOLN MINOR, RB

Year NFL: 2

New Mexico State

2:

Year Oiler: 1

Born: January 22, 1950

6-2 210

How Acquired: Free Agent, 1977

PRO: Signed as free agent by Washington, 1973.... Released by Redskins and signed by Kansas City, 1973.... Traded by Chiefs to New Orleans for a draft choice Played with Birmingham in the WFL in '74....

COLLEGE: New Mexico State, played one season . . . 14 rush attempts for 65 yards, 4.6 average.

PERSONAL: Born in Moutain View, California Ravenswood High in Palo Alto Has worked for the juvenile court in San Francisco Resides in Mountain View, California.

ZEKE MOORE, CB





Lincoln

6-3

Born: December 2, 1943

195

Year Oiler: 11

Year NFL: 11

How Acquired: Drafted 5th, 1967

PRO: Most experienced ace on the Oilers air-patrol... Started all 14 contests in 1976.... Has played in 131 AFL-NFL games, all with Houston.... 35 tackles, 13 assists and 1 interception last year.... 21 career interceptions.... Has started at both cornerback and safety during career... Oilers top interceptor in '75.... Led AFL in KO returns and played in AFL championship game, 1967.... Played in '69 AFL All-Star game and the NFL Pro-Bowl in '71 and '72.... Has returned 64 KO's for 1,618 yards (25.3) during career.

COLLEGE: All-Conference RB at Lincoln Also played basketball

PERSONAL: Born in Tuskegee, Alabama Tuskegee Institute High, RB Local Dodge-NFL Man of the Year Award in '75 Outstanding Achievement Award by the National Alliance of Businessmen Hobbies: basketball and softball Very active in community relations and various charitable organizations

A standout performer with the Oilers basketball squad ... Married to the former Norma Jones of Houston; makes home in Houston with wife and four children, Tina, Eleska, Reginald and Ezekial III. Bum says, "Zeke is a pro's pro. He knows his position and the opposition probably as well as anyone playing the game. He is a real student and like fine wine, he gets better with age."



Colorado State 5-10 194 Born: February 10, 1954

Year Oiler: 1

Year NFL: 1

How Acquired: Free Agent, 1977

25

PRO: Selected by Houston 13th round, 1976 Released by Oilers before season and resigned as a free agent, 1977

COLLEGE: CSU's number two all-time receiver, 85 receptions for 1299 yards . . . Three year starter . . . All-Western Athletic Conference in '75 Has 4.5 speed in the 40.

PERSONAL: Born in Freeport, Illinois ..., Running back in high school, was All-Ohio along with Archie Griffin ..., Also ran track Resides in Fort Collins, Colorado.

DANTE PASTORINI, QB



Santa Clara 6-3 205 Born: May 26, 1949 Year Oiler: 7 Year NFL: 7

How Acquired: Drafted 1st, 1971

PRO: Played in 13 games last season, started 10.... Has been the Oilers starting QB since rookie season ... Despite suffering a rib injury which sidelined him for one game and severely limited his playing time to eight plays in three other games (five were punting plays) Pastorini finished the season with some impressive stats: 167 of 309 for 1795 yards, 54.0 comp. pct., 10 TD's 67t long, 10 interceptions.... The following is how he finished in the NFL rankings: Overall Passing, 15th; Attempts, 11th; Completions, 12th; Percent of Completions, 14th; yards gained, 16th; Percent of Interceptions, 6th Top performances in '76 were: 25 of 39 for 329 yards and 3 TD's vs San Diego; 24 of 40 for 217 yards vs Denver; 16 of 36 for 216 yards and 1 TD vs Oakland Pastorini also handled the Oiler punting chores in '76; 70 for 2571 yards 36.7 average, 74 long, 12 inside the 20 ... Pastorini had started in 33 straight games before missing the second Cincinnati game last year In 1975 he piloted the Oilers to their best season since 1962, winning 10 and losing 4 barely missing the playoffs.... Connected for a career high 14 TD's and 2053 yards in '75.... Selected to play in the Pro-Bowl in 1976, he responded with a record setting 64-yard TD pass to Oiler teammate Ken Burrough. In all Dan completed 5 of 12 for 133 yards.

COLLEGE: Finest quarterback in Santa Clara history, still holds most of schools passing records . . . Second team AP Little All-American, First team UPI Little All-Coast . . . Played in East-West Shrine game and named MVP Selected Most Valuable Back in Senior Bowl Played in College All-Star game.

PERSONAL: Born on May 26, 1949 in San Francisco, California... ... Attended Bellarmine Prep in San Jose All-League selection in football and baseball MVP in California High School All-Star game Drafted out of high school by the New York Mets Serves on the Board of Directors for the National Leukemia Society of America Works with the Easter Seal Foundation Does a lot of work with various youth groups and charitable organizations Operates a race and pleasure boat business in Houston Holds world record for elapsed time in Unlimited Jet Class in quarter mile drag, :08:91 Holds Southern Drag Boat Association record, 127.88 MPH, elapsed time :08:26 seconds Hobbies: golf, tennis, fishing, skiing Nickname: Dan Married to the former June Wilkinson of East Borne Sussex, England The Pastorinis' have one child, Brahna Marie and reside in Houston, Texas.

Bum says, "I think he's going to have an excellent year in 1977. I've never seen anybody work as hard as he did during the offseason. Now nobody told him to, he just went out and did it. He made up his mind that we're going to have a great year and he's going to have a great year. Dan's a great competitor, he'll play with pain and do whatever you want him to do. He's another leader who leads by his actions."

JIM PHILLIPS, OT



Angelo State 6-4 273 Born: August 24, 1954 Year Oiler: 1 Year NFL: 1

How Acquired: Free Agent, 1977

67

17

Was in the Dallas try-out camp last year ... Played offensive and defensive tackle at Angelo State Played high school ball at Jayton, Jayton Texas Makes home in San Angelo.

ROBERT RAY, QB-P-K



North Texas State

6-4 222

Born: November 3, 1953

Year Oiler: Rookie

Year NFL: Rookie

How Acquired: Free Agent, 1977

A starting quarterback for coach Hayden Fry . . . Assumed the starting position mid-way through junior season and directed the Mean Green to four victories Played two years with Nebraska before transfering to North Texas Born in Midland, Texas Midland High Resides in Wichita Falls, Texas.

HOUSTON OILERS 1977 ROAD HEADQUARTERS

OPPONENT Oakland New Orleans Green Bay Miami Seattle Cincinnati Pittsburgh Cleveland HOTEL Berkeley Marriott Hyatt Regency Port Plaza Marriott Washington Plaza Stouffer's Towers Marriott Inn Marriott Inn TELEPHONE (415) 548-7920 (504) 561-1234 (414) 432-4811 (305) 649-5000 (206) 624-7400 (513) 721-8600 (412) 922-8400 (216) 252-5333

GEORGE REIHNER, G



Penn State 6-4½ 263 Born: April 27, 1955 Year Oiler: Rookie Year NFL: Rookie How Acquired: Drafted 2nd, 1977

64

Was a defensive lineman freshman year Three year starter at tackle Played in four post season bowls: Orange, Sugar, Cotton, and Gator; was a starter in the last three played in Senior Bowl All East, A.P. & U.P.I. ... Honorable mention All American on several teams ... Tri-captain ... Health and Physical Education Major Outstanding high school athlete So and 5 wrestling record Heavily recruited by Eastern and Mid-Eastern Colleges "George is not only a fine football ahead of him, and he will work to become a stronger player", praised Penn State Coach Joe Paterno "I hate to say that I was hoping to go that high in the draft, but I'm very pleased and I did have high hopes. I'm very happy to be going to Houston. It seems to be a very progressive area and the Oilers organization impressed me very much", said Reihner.

MIKE REINFELDT, S



Wisconsin-Milwaukee 6-2 195 Born: May 6, 1953 Year Oiler: 2 Year NFL: 2 How Acquired: Free Agent, 1976

PRO: Signed as free agent by Oakland, 1975 Sat out '75 season due to an ankle injury Played in two games with '76 Raiders before being released and signed by Oilers Played in 11 games with Houston last season, started 10 Credited with 44 tackles, 30 assists and one interception 2nd team on '76 All-Rookie squad.

COLLEGE: Four year starter . . . Captain in '73 and '74 Voted Outstanding Performer in '74 Established school record for career interceptions, 24, and single game mark, 4 Scored 5 TD's during career, 2 on punt returns and 3 on interception returns Received B.S. degree in business Chancellors Award in '74.

PERSONAL: Born in Baraboo, Wisconsin Baraboo High, All-Conference and three year starter in football and basketball . . . All-Conference WR and CB on undefeated team Hobbies: tennis, golf and real estate Chairman of Captains Council, 1975 Resides in Houston.

Bum says, "Mike came in here as a free agent on a Wednesday and the next weekend he started which was a shock to him and us too. How often do you get a free agent come in, in the middle of the week and start the next ball game. Mike did and he did a good job for us, he's also a good special teamer, a good tackler and an intelligent player."

AL ROMANO, LB



Pittsburgh 6-3 225 Born: April 4, 1954 Year Oiler: Rookie Year NFL: Rookie How Acquired: Drafted 11th, 1977

Three year starter Runner-up for Outland Trophy One of four finalists for Lombardi Trophy Numerous All American Teams including; A.P., U.P.I., Kodak, Walter Camp Foundation Played in three Bowls; Sun, Fiesta and Sugar Named outstanding lineman in '75 Sun Bowl In 11 regular season games last season, made 65 tackles, 55 assists, and 9 sacks Played in Hula and Japan Bowls Economics Major.

ANDRE ROUNDTREE, LB



Iowa State 6-3 220 Born: July 1, 1953 Year Oiler: 1 Year NFL: 2 How Acquired: Fre

How Acquired: Free Agent, 1977

36

73

PRO: Selected by Detroit in 12th round, 1975 Released by Lions, 1976 Missed the '75 season due to an injury.

COLLEGE: Played defensive end at Iowa State Played every game after transfering from Santa Ana Junior College in California Named All-Conference senior year College nickname: Shaft Received Bachelor of Arts degree in sociology.

PERSONAL: Born in Garden Grove, California Westminster High Makes home in Garden Grove, Ca.

GREG SAMPSON, T



Stanford 6-6 270 Born: December 25, 1950 Year Oiler: 6 Year NFL: 6

How Acquired: Drafted 1st, 1972

PRO: Played in 8 games last year, started 7.... Hampered part of the season by minor injuries Started every game in '74 and '75.... Played defensive tackle first two years with Houston AFC All-Rookie team in 1972.

COLLEGE: Started DE on Stanfords '71 and '72 Rose Bowl championship teams Named on several All-West Coast teams Pro-Scouts All-America.

PERSONAL: Born in Bellingham, Washington R.A. Millikan High in Long Beach, California Hobbies: hunting, water skiing and tennis Owns a Recreational Vehicle Park in Oceanside, California, which he operates during the off-season Married to the former Kathy Price of Trinity, Texas Makes home in Missouri City, Texas.

Bum says, "One of the most gifted lineman that we have and may be one of the better athletes on the whole football team. He can do a lot of things, he can play guard or tackle and he can play defense."

JOHN SAWYER, TE



Southern Mississippi 6-2 230 Born: July 26, 1953 Year Oiler: 3 Year NFL: 3 How Acquired: Drafted 11th, 197

PRO: Played in all 14 games last year, started 4.... 18 receptions for 208 yards, longest 53-yards Plays on special teams Sidelined with an injury for six games in his rookie year.

COLLEGE: 79 career catches for 971 yards and 4 TD's ... All-South Independent . . . MVP Jackson Touchdown Club Senior and All-American Bowls . . . MVP Big Gold Club.

PERSONAL: Born in Brookhaven, Mississippi Baker High Hobbies: fishing and hunting Nickname: Country Married to the former Suzie Wilkinson of Baton Rouge, Louisiana Makes home in Baker, Louisiana.

Bum says, "John's a good sound blocker and he has excellent hands, he's also a standout on special teams."

SPENCER SETTLES, LB



74

81

UCLA

6-11/2 235

Year Oiler: 1

Born: February 25, 1953

Year NFL: 1

How Acquired: Free Agent, 1977

Was with the Atlanta Falcons part of last season ... Played at UCLA four years and was a two year starter Selected MVP by teammates in '74 Received degree in Economics Nickname: Rock A native Houstonian, played at Elmore High.

BOBBY SIMON, OG



Grambling 6-5 265

Born: December 13, 1952

Year Oiler: 1

Year NFL: 1

How Acquired: Drafted 8th, 1976

PRO: Did not play in 1976, on the injured reserved list with Houston. COLLEGE: A top offensive lineman at Grambling Has 4.8 speed in the 40.... Was a top pass-protection blocker who earned the 'Tag' watchdog for the QB's Won several Outstanding Lineman Awards Selected for the John G. and Most Durable Player Awards.

PERSONAL: Born in Mansfield, Louisiana De Soto High Hobbies: arts and crafts and fishing Resides in Houston, Texas.

Bum says, "Bobby is the kind of player that we anticipate great things out of. He has excellent speed to go with his size and has all the potential of being an outstanding pro player."

GREG STEMRICK, CB



Colorado State

5-11 185

Born: October 25, 1951

Year Oiler: 3

Year NFL: 3

How Acquired: Free Agent, 1975

27

PRO: Played in all 14 games last year, started 4 Made one interception Played in 11 games with Oilers in '75 Was with Chicago WFL in '74.

COLLEGE: First team All-WAC Honorable mention All-American Selected Best Defensive Back Also played basketball.

PERSONAL: Born in Cincinnati, Ohio Lincoln Heights High Brother Ken coaches at Oklahoma Christian Enjoys music Nickname: Stem Married to the former Pamela Crawford of Lincoln Heights, Ohio; one son, Gregory Makes home in Houston.

Bum says, "A very good special teamer, aggressive football player. He has good range and knows the coverage areas. Greg could crack the starting line-up this year."

ART STRINGER, OLB



Ball State

6-2 223

Born: January 30, 1954

Year Oiler: 1

Year NFL: 1

How Acquired: Drafted 9th, 1976

39

PRO: Selected in 9th round, 1976 Was on injured reserve in '76.

COLLEGE: First team All-MAC in '75 Three year starter Standout on special teams Has also played fullback. PERSONAL: Born in Troy, Alabama All-State and All-America in high school Writes poetry as a hobby ... Makes home in Houston.

ALTIE TAYLOR, RB



Utah State

5-10 200

Born: September 29, 1947

Year Oiler: 2

Year NFL: 9

How Acquired: Free agent, 1976

PRO: Selected by Detroit 2nd round, 1969.... Released by Lions and signed by Houston, 1976.... Played in 11 games last year... Lions All-time leading rusher, 4,297 yards on 1,165 attempts.... Only Detroit ball carrier to rush over 1000 times.... Led Lions in rushing three straight years Ranked among top active rushers in League.... Scored 30 career TD's.... 160 yards gained rushing against Green Bay in '73 is career high Topped 100yards rushing in four games.

COLLEGE: One of Utah States All-time leading rushers, 3,925 yards in three year career Also KO return specialist, made a 105 yard return against West Texas State Starred in '69 North-South game.

PERSONAL: Born in Pittsburgh, California Starred at Diablo Junior College before enrolling at Utah State Makes home in Detroit with wife, Adela, and three children, Rona, Taya and Altie III.

Bum says, "I look for him to be the same Altie Taylor he was two years ago in Detroit when he was setting all those records. He's sure going to have the chance."

EARL THOMAS. WR



Houston 6-3 215 Born: October 4, 1948 Year Oiler: 2 Year NFL: 7

How Acquired: Free Agent, 1976

82

PRO: Selected by Chicago in 6th round, 1971 Traded by Bears to St. Louis for OC Wayne Mulligan, RB Cliff McClain and a 7th round choice, 1974 Traded by Cardinals to Green Bay for a draft choice, 1976 Released by Packers and signed with Houston, 1976 Played in 6 games for Oilers last year, started productive receiver for S1. Louis in '75.... Best season was in '74, 34 receptions for 513 yards and 5 TD's playing a major role in the Cards drive to the NFC Eastern Division title.

COLLEGE: Started at Houston senior season Caught 15 for 271 Alternated at TE soph and junior years.

PERSONAL: Born in Greenville, Texas Greenville High, QB . . Brother of Redskins RB Mike Thomas, and Jimmy Thomas

former 49er RB ... Enjoys playing chess and writing short stories ... Most interested in music and how the artists relate their feelings through their work Married to the former Marie Smith of Houston The Thomas's have one child, Christopher, and reside in Houston.

Bum says, "He didn't get the chance to go through training camp with us last year so we didn't have the opportunity to play him like we think we can this year.'

TED THOMPSON, LB



Southern Methodist

6-1 220

Born: January 17, 1953

Year Oiler: 3

Year NFL: 3

How Acquired: Free Agent, 1975

51

76

2

PRO: Played in 12 games last season and 14 in '75.... Has played both outside and in the middle Standout special teams performer.... Can also be used as a backup punter and placekicker. **COLLEGE:** Three-year starting linebacker at Southern Methodist Academic All-SWC.... Captain Named on Outstanding College Athletes of America Also played baseball.... Received Bachelors Degree in business administration.

PERSONAL: Born in Atlanta, Texas Atlanta High, RB Hobbies: golf and guitar Enjoys playing basketball, softball and horseback riding ..., Nickname: Silver ..., Makes home in Houston.

Bum says, "Ted has been a very consistent player for us, he's most consistant on the special teams."

MORRIS TOWNS, T



Missouri

6-4 275

Born: January 10, 1954

Year Oiler: Rookie

Year NFL: Rookie

How Acquired: Drafted 1st, 1977

Became starter as a sophomore after moving from defense Tom Harmon's All-American Team Blue-Gray, Hula and Japan Bowls N.E.A. First Team All-American All-Big 8 selection Engineering Major Played one of his better games in victory over Nebraska "You got a heck of a football player, as good as any I've seen," said Missouri Coach Al Onofrio Vashon High - All State selection twice at defensive tackle Heavily recruited Likes all outdoor sports, fishing and enjoys basketball "I really didn't believe I'd go as high in the draft as I did. I know I have a lot to contribute and I'm glad that I'll be contributing to a team like the Oilers," said Towns.

DONNIE WALKER, S



Central State, Ohio 6-2 180 Born: December 26, 1950

Year Oiler: 1

Year NFL: 3

How Acquired: Free Agent, 1977

PRO: Selected by Buffalo 4th round, 1973.... Traded by Bills to Los Angeles for 5th round draft choice, 1975.... Released by Rams and signed by New York Jets, 1975.... Released by Jets

and signed with Houston, 1977 Very adept punt returner, in his first two seasons he returned 68 for 594 yards 43 returns in '74 established a new record in Buffalo and tied for the third most in NFL history Has played cornerback and safety.

COLLEGE: Played defensive back and wide receiver Pitts-burgh Courier All-American All-NAIA, second team Named Outstanding Defensive Player for the West in the Ohio Shrine Bowl.

PERSONAL: Born in the Bronx, New York City... Lindenhurst High Standout football and track athlete Enjoys music, plays the piano and trombone Makes home in Los Angeles, California.

LLOYD WALLS, DB





Arkansas State 5-10 176 Born: November 14, 1950 Year Oiler: 1

Year NFL: 1

How Acquired: Free Agent, 1977

Was a Navy veteran who won a walk-on scholarship at Arkansas State in '74 ..., Enjoyed starters' status throughout college career Political Science major Played wide receiver on three straight undefeated teams at Lincoln High in Forrest City, Arkansas Also starred four years in baseball Enjoys singing and doing impressions Resides in Forrest City, Arkansas.

TED WASHINGTON, LB



59 Mississippi Valley 6-1 245 Born: February 16, 1948 Year Oiler: 4 Year NFL: 5

How Acquired: Free Agent, 1973

PRO: Selected by Kansas City 17th round, 1972.... Released by Chiefs and signed by New York Jets, 1974.... Traded from Jets to Houston for C Warren Koegel, 1974.... A three year starter Credited with 82 tackles, 37 assists, 5½ sacks and 2 forced fumbles in '76.... Led Oilers in sacks in '74 with 11.... Oilers second leading tackler in '75; 96 tackles, 23 assists, 2½ sacks, 3 interceptions and recovered 4 fumbles A most proficient special teams player. special teams player.

COLLEGE: 1st team All-SWAC in 1971-72 All SWAC in '69 and '70 at middle guard and tackle Named Outstanding Defensive Player in the first Black All-Star game in Houston in '71 ... Outstanding Defensive Player in the SWAC in '71 ... AP All-American third team in '72 ... Captain junior and senior years ... Participated in Track ... Received Bachelor of Science degree

in physical education.

PERSONAL: Born in Tampa, Florida Middleton High in Tampa and Tuskegee High in Tuskegee, Alabama, played OT and DT Enjoys hunting and fishing Married to the former Jennifer Oliver of Tuskegee, Alabama The Washingtons have two children, Michelle and Phebe, and reside in Tuskegee, Alabama. Bum says, "Whew, he's like a block of granite for us. Without him on that side, when he's not in there you can really tell it. When he's out we miss him probably as much as anyone on our team. When you miss him you're missing a whole lot cause he's a load."

MIKE WEGER, S



Bowling Green 6-2 200 Born: October 2, 1945 Year Oiler: 2 Year NFL: 10

How Acquired: Free Agent, 1976

21

PRO: Selected by Detroit 9th round, 1967.... Played out option and signed with Houston, 1976.... Started in four outings for Houston in '76 before being sidelined for the season with an injury Has earned his reputation as one of the NFL's top air-policemen... Played in 108 games with the Lions.... 17 career interceptions and 5 fumbles recoveries.... Has scored two TD's in career; 27-yard interception return and 52-yard fumble recovery and return Intercepted 3 passes in game against Chicago in '68 Named AP Player of the Week several times during career and honorable mention All-Pro twice.

COLLEGE: All-Conference and All-American HB and DB Participated in track program Was Bowling Greens first All-American Received Bachelor of Science Degree in business administration.

PERSONAL: Born in Sherman, Texas ..., Bowling Green (O.) High, FB ..., Father was a music professor at SMU ..., Hobbies include: horses, guitar, furniture building and refinishing, wood carving, writing poetry, gardening and golf ..., Awards include; Who's Who in American Colleges and Universities, B.G.S.U. Outstanding Citizen Award and Outstanding Young Men in America, 1971 ..., Nickname: Wegs ..., Married to the former Sharon Barkham of Rochester, Michigan ..., The Wegers and their two children, Kurtis and Brian, reside in Oxford, Michigan.

Bum says, "He was doing an excellent job for us last year till he got hurt. He's fully recovered now and we anticipate he'll do the job for us this year. He's smart and an excellent leader."

ALVIN WHITE, P



Oregon State 6-3 200 Born: March 23, 1953 Year Oiler: 1 Year NFL: 1 How Acquired: Free Agent, 1977

16

PRO: Selected by Los Angeles Rams 15th round 1975.... Released by Rams and signed by the So. California Sun, WFL, 1975.... Signed by San Diego when WFL folded, 1976.... Released by Chargers and signed by Rams, 1976.... Claimed on waivers from Rams by New Orleans, 1976. Released by Saints and signed by Houston.... Was the second leading punter in WFL.

COLLEGE: Attended Orange Coast JC before transferring to Oregon State Career stats: 250 or 575 for 3099 yards and 10 TD's.

PERSONAL: Born in Ontario, California.... Newport Beach High Makes home in Newport Beach, California.

C.L. WHITTINGTON, S



Prairie View A&M 6-1 200 Born: August 1, 1952 Year Oiler: 4 Year NFL: 4

How Acquired: Free Agent, 1972

38

A two-year starter, led the Oilers in interceptions last year, PRO: 5 for 103 yards Made 64 tackles, assisted on 35 and recovered 3 fumbles; scored on a 96-yard fumble recovery return against New Orleans Was a high school coach when presented with the opportunity to try out with Houston Rookie year he played tight end, wide receiver, running back, linebacker and defensive back . . . The following year he settled in at safety and since coming under coach Bum Phillips tutelage is rapidly developing into one of the premier free safties in the NFL Considered among the elite as a special teams player; is nearly always the first man down under punts and kickoffs.

COLLEGE: All-Conference Played defensive back and linebacker

PERSONAL: Born in Beaumont, Texas Chariton-Pollard High, LB and TE Makes home in Houston.

Bum says, "He's a super special teamer and a good weak safety. He's a tough tackler, an extremely tough tackler and he improved quite a bit last year.

FRED WILLIS, RB



Boston College 6-0 205 Born: July 22, 1952 Year Oiler: 6 Year NFL: 7 How Acquired: Trade from Cincinnati, 1972

PRO: Selected by Cincinnati 4th round, 1971.... Traded with RB Paul Robinson to Houston for LB Ron Pritchard and WR Charlie Joiner.... Played in 13 games last year, started 12.... A starter 590 yards Has taken ballet lessons in off-season in effort to improve coordination and agility Works extremely hard on weight program in off-season Serves as Houston player co-rep.

COLLEGE: One of the all-time greats at Boston College . Finished career with 419 attempts for 2217 yards, 5.1 average, 19 TD's 1077 rushing yards senior year Made 11 career TD receptions and is still Boston Colleges all-time scoring leader with 30 for 180 points All-East and All-New England in '70 Received Bachelor of Science degree in marketing.

PERSONAL: Born in Natick, Massachusetts ... Played high school ball at Kimball Union Academy in New Hampshire Owns and operates a motorcycle shop Wifes name is Laurinda



44

.... The Willis' have two children and reside in Sugarland, Texas. Bum says, "He can play halfback or fullback and he's one of the few on the team that can play both positions." TIM WILSON, RB



Maryland

6-3 220 Born: January 14, 1954 Year Oiler: Rookie Year NFL: Rookie How Acquired: Drafted 1st choice in 3rd round, 1977

Was primarily the blocking back in Maryland's "I" Gained 610 years on 138 carries and scored 6 TD's, 4.4 average, ... Has played at both Up and Tailback spots ... started Gator and Cotton Bowls Played in Liberty and Senior Bowls Gained 398 yards on 82 carries, 4.9 average, and scored 3 TD's junior year Also caught 15 passes for 160 yards, 2 TD's Bench presses 315 lbs. Had 5.4 rushing average sophomore season much sought after following brilliant high school career at DeLaWarr High in New Castle, Delaware Scored 19 TD's, 7.3 average, 1134 yards his senior season "Tim's going to be an outstanding pro, he bas the size, speed and is a tough football blayer. He'll be a 1134 yards his senior season "Tim's going to be an outstanding pro, he has the size, speed and is a tough football player. He'll be a real asset, he can catch the ball out of the backfield and is a real fine blocking back, " said Maryland Coach Jerry Claiborne. GARY WOOLFORD, CB



Florida State 6-0 178 Born: May 4, 1954 Year Oiler: Rookie Year NFL: Rookie How Acquired: Drafted 1st choice in 6th round, 1977

77

Started collegiate career at Western Illinois before transferring to Florida State after sophomore season starter both years at Florida State and was highest graded defensive player both seasons . . Has played all positions in secondary started senior cam-paign as defensive back but was moved to wide receiver when team was hit with a rash of injuries caught five passes, rushed for 44 yards played in All-American Bowl.

JAMES YOUNG, OG



Texas Southern 6-2 260 Born: July 8, 1950 Year Oiler: 1 Year NFL: 1

How Acquired: Free Agent, 1977

A native Houstonian Played at Wheatly High before matriculating at Texas Southern Went to camp with the Washington Redskins last year after playing the 1975 season with Oklahoma City in the Continental League.

HOUSTON OILERS' FINAL 1976 TEAM STATISTICS

	1970 IEA	MOIN	ALIS	1103			
OILERS 199 71 110 18 65-210	TEAM S TOTAL F Third D	OPP	ONENT 226 117 90 19 79-221				
3570 255.0 839 4.1	Ave	Third Down Efficiency TOTAL NET YARDS Avg. Per Game Total Plays Avg. Per Play					
1498 107.0 416 3.6	To	RDS RJ g, Per Ga tal Rush g, Per R	ime ies	G		2072 148.0 540 3.8	
2072 148.0 39-357 2429 423-227 -537 19	Tackl G Attemp Pct. o	RDS P. g. Per Ga ed/yards ross Yar ots/Comp f Compl Interce	ame s Lost ds pletion letions		9	1915 136.8 50-344 2259 345-173 .501 11	
100-35.3	PUN	TS/AVE	RAGE	5		96-38.7	
27.9	NET PUN	TING A	VERA	GE		32.2	
48-10.5	PUNT RET	URNS/	AVER	AGE		60-11.0	
58-21.1	KICKOFF R	ETURN	S/AVE	RAGE		53-21.2	
8-19.2	MISC. RET	TURN/A	VERA	GE		15-27.9	
11-16.0	INTERCEPTI	IONS/A	VG. R	ETURN		19-10.3	
99-776	PENAL	TIES/Y	ARDS		107-963		
25-14	FUMBL	ES/BAI	LLO	ST		83-17	
25 6 17 2	TOUCHDOWNS Rushing Passing Returns				31 13 17 1		
24-25	EXTRA PO	DINTS/	ATTEN	APTS		29-31	
16-27	FIELD GO	DALS/A	TTEM	PTS		18-29	
222	TOT	TAL PO	INTS			273	
SCORE BY PE OILERS Opponents		2 57 76	3 61 63	4 82 97	OT X X	Total 222 273	
	INDIVID	UAL ST	ATIST	ICS			
RUSHING	At	t Y	ards	Avg.	LG	TD	
COLEMAN WILLIS HARDEMAN DAWKINS PASTORINI BURROUGH TAYLOR BAKER JOHNSON, B. HADL BUTLER	1	8211353661	684244511675211261000000000000000000000000000000000	4.0 3.6 2.21 7.320 1.80 1.80	$ \begin{array}{r} 39 \\ 44 \\ 21 \\ 7 \\ 11 \\ 12 \\ 82 \\ 10 \\ 60 \\ 0 \end{array} $	2211 1000000000000000000000000000000000	
OILERS TOTA	LS 41		498	3.6	44	6	

	416	1498	3.6	44	6
	540	2072	3.8	69	13
No.	Yards	Avg.	тв	In 20	LG
70 11 10 8 1	$2571 \\ 370 \\ 335 \\ 221 \\ 32$	35.7 33.6 33.5 27.5 32.0	4 0 0 0 0 0	12 0 0 0 1	74 39 47 38 32
100	3529	35.3	4	13	74
96	3717	38.7	5	16	78
	No.	Yards	Avg.	LG	TD
	52	103 18	20.6 9.0	50 15	0
	1	28			0
	ĩ	8	8.0	8	ŏ
	No. 70 11 10 8 1 100 96	540 No. Ýards 70 2571 11 370 10 335 8 221 1 32 100 3529 96 3717	540 2072 No. Yards Avg. 70 2571 35.7 11 370 33.6 10 335 33.5 8 221 27.5 10 3529 35.3 96 371.7 38.7 No. Yards 5 103 2 18 1 28 1 1 19 19	540 2072 3.8 No. Yards Avg. TB 70 2571 35.7 4 11 370 33.6 0 10 335 33.5 0 8 221 27.5 0 100 3529 35.3 4 96 3717 38.7 5 No. Yards Avg. 5 103 20.6 2 18 9.0 1 28 28.0 1 19 19.0	540 2072 3.8 69 No. Yards Avg. TB In 20 70 2571 35.7 4 12 11 370 33.5 0 0 10 335 33.5 0 0 8 221 27.5 0 0 1 32 32.0 0 1 100 3529 35.3 4 13 96 371.7 38.7 5 16 No. Yards Avg. LG 5 103 20.6 50 2 18 9.0 15 1 28 28.0 28 1 19 19.0 19

STEMRICK OILERS TOTALS Opp. Totals		1 11 19	0 176 197	0.0 16.0 10.3	0 50 39	0 0 0
RECEIVING		No.	Yards	Avg.	LG	TD
BURROUGH		51	932	18.2	691	7
JOHNSON, B.		47	495	10.5	40t	4
COLEMAN		39 32	228	5.8	19	3
WILLIS SAWYER		18	255 208	$7.9 \\ 11.5$	42 53	1
ALSTON		18	165	9.1	29	î
HARDEMAN		7	25	3.6	11	0
BAKER THOMAS		3	32 15	$10.7 \\ 3.7$	14	0
STEMRICK		1	10	11.0	11	ő
TAYLOR		2	15	7.5	7	0
DAWKINS		3	21		7	0
OILERS TOTALS		227	2429	10.7	69t	17
Opp. Totals		173	2258	13.0	81t	17
PUNT RETURNS	No.	FC	Yards	Avg.	LG	TD
JOHNSON, B. WHITTINGTON	38	9	403	10.6	46	0
	37	02	10 91	3.3	7 69t	0
COLEMAN MOORE	ó	1	91	$13.0 \\ 0.0$	090	10
OILERS TOTALS	48	12	504	10.5	69t	1
Opp. Totals	60	13	659	11.0	67	0
KICKOFF RETUR	NS	No	Yards	Ave.	LG	TD
JOHNSON, B.	240	26	579	22.2	53	0
TAYLOR		15	296	19.7	32	0
HARDEMAN JOHNSON, A		78	$171 \\ 150$	24.4	40 25	0
BAKER		1	15	$18.7 \\ 15.0$	15	ő
BEIRNE		î	12	12.0	12	õ
OILERS TOTALS		58	1223	21.2	53	0
Opp. Totals		53	1125	21.2	41	0
PASSING	Att.	Comp.	Yards	Pet.	Ave./	Att. TD
PASTORINI	309	167	1795	.540	5.81	
HADL	113	60	634	.531	5.61	7
COLEMAN	1	0	0	.000	0.0	0
OILERS TOTALS	423	227	2429	.537	4.48	
Opp. Totals	345	173	2259	.501	4,85	17
PASSING		Dat min	int a		101	
con't. PASTORINI		Pet. TD. 3.2	Int. 1 10	et Int. 3.2		ost/Att. 24-234
HADL		6.1	8	7.1	67t 69t	15-123
COLEMAN		0.0	1	0.0	0	0-0
OILERS TOTALS		4.0	19	4.5	69t	39-357
Opp. Totals		4.9	11	3.2	81t	50-344
SCORING 7	DR	TDP T	DRT	FG	PAT	TP
BUTLER	0	0	0	16-26	24-24	72
BURROUGH	0	7	0	0-0	0-0	42 36
COLEMAN JOHNSON, B.	20	34	10	0-0	0-0	36
WILLIS	2	1	ő	0-0	0-0	18
HARDEMAN	1	0	0	0-0	0-0	6
ALSTON WHITTINGTON	0	1	0	0-0	0-0	6
DAWKINS	1	0	ô.	0-0	0-0	6
SAWYER	0	1	0	0-0	0-0	6
	6	17	2	16-27	24-24	222
OILERS TOTALS			1	18-29	29-31	273
OILERS TOTALS Opp. Totals	13	17		10-23	40-01	
	13	17	20-29	30-39	40-49	754
Opp. Totals	13			Course 2	- 145 F - 1	704

INDIVIDUAL DEFENSIVE LEADERS 1974-76 (14 Game Totals)

(17)	same rorais)		
TACKLES	76	75	74
Bingham	100	110	128
Kiner	87	93	92
Bethea	86	67	50
Brazile	82	75	
Washington	82	96	89
Culp	69	86	32
Whittington	64	32	
Reinfeldt	44	49	71
Alexander Moore	35	50	57
Burton	21	20	21
Darion			
ASSISTS	76	75	74
Bingham	91	75	78
Brazile	75	63	10
Kiner	70	45	49
Bethea	63	55	51
Culp	42	28	23
Washington	37	23	53
Whittington	35		
Reinfeldt	30		
Burton	27 13		
Moore	15		
SACKS	76	75	74
Bethea	141/2	10	5
Culp	7	111/2	6
Brazile	61/2	7	
Washington	512	21/2	11
Kiner	5	2	2 1/2
Little	3		
Bingham Eaur Blauar	2		
Four Players			
INTERCEPTIONS	76	75	74
Whittington	5	1	
Bingham	2	4	4
Brazile	1		
Moore	1	5	2
Reinfeldt	1		
Stemrick	1		
Alexander		3	2
Washington		3	
FUMBLES FORCED	76	75	74
Bethea	4		
Culp	3	6	2
Bingham	2		
Brazile	2	2	
Kiner	2		5
Washington	2 1	2	2
Three players	1	1	
FUMBLES RECOVERED	76	75	74
Bingham	3		
Whittington	3		
Beathea	2		
Culp	2	3	
Five players	1	1	
Brazile		4	
Washington		4	



PLAYER'S CAREER STATISTICS

SAMAJI ADI AKILI (Formerly Sam Williams)

	CAR	EER INTER	CEPTIONS		
Year	No.	Yards	Avg.	TD	LG
1974 (S.D.)	1	25	25.0	0	25
1975 (S.D.)	1	0	.0	0	0
1976 (Hou)	None				
Totals	2	25	12.5	0	25

Additional statistics: Recovered one fumble, 1974

WILLIE ALEXANDER

	CAR	EER INTER	CEPTIONS		
Year	No.	Yards	Avg.	TD	LG
1971	4	74	18.5	0	30
1972	1	16	16.0	0	16
1973	.3	3	1.0	0	3
1974	2	56	28.0	Ó	29
1975	3	41	13.7	0	32
1976	0	0	0	0	0
Totals	13	190	14.6	0	36

Additional statistics: Recovered two fumbles for 27 yards, 1972

ELVIN BETHEA

Recovered two fumbles, 1970: recovered five fumbles, 1972; recovered one fumble, 1973; recovered two fumbles for 38 yards and one TD, 1974; scored one safety, 1975; recovered two fumbles for four yards, year 1976.

GREGG BINGHAM

	CAR	EER INTER	CEPTIONS		
Year	No.	Yards	Avg.	TD	LG
1973	2	22	11.0	0	18
1974	4	36	9.0	0	18
1975	4	57	14.3	D	26
1976	2	18	9.0	0	15
Totals	12	133	11.1	0	26

Additional statistics: recovered one fumble, 1974; recovered three fumbles, 1976.

ROBERT BRAZILE

Recovered five fumbles for 18 yards, 1975; intercepted one pass for eight yards, year 1976.

WILLIE BRISTER

	CA	REER REC	CEIVING		
Year	No.	Vards	Avg.	TD	LG
1974 (N.Y.J.)	5	90	18.0	0	32
1975 (N.Y.J.)	1	3	3.0	0	3
1976	None				
Totals	6	93	15.5	0	32

Additional statistics: Recovered one fumble in end zone for a touchdown, 1975.

KEN BURROUGH

	C	AREER REC	CEIVING		
Year	No.	Yards	Avg.	TD	LG
1970 (N.O.)	13	196	15.1	2	35

1971 (Hou)	25	370	14.8	1	62t
1972 (Hou)	26	521	20.0	4	801
1973 (Hou)	43	577	13.4	2	49t
1974 (Hou)	36	492	13.7	2	51
1975 (Hou)	53	*1063	20.1	8	77t
1976 (Hou)	51	932	18.2	7	69
Totals	247	4152	16.8	26	80t
* - denotes le	d the NFI	L,			4.04

Additional statistics: Returned 15 kickoffs for 298 yards, 1970; returned eight kickoffs for 157 yards, 1971.

SKIP BUTLER

CAREER STATISTICS FIELD GOALS

					Over	
Year	1-19	20-29	30-39	40-49	50	Total
1971 (N.O.)	0-0	0-0	1-3	0-2	0-0	1-5
1972 (Hou)	3-3	3-5	3-4	3-6	0-1	12-19
1973 (Hou)	4-4	2-2	6-8	3-8	0-2	15-24
1974 (Hou)	0-0	4-6	2-5	3-7	0-1	9-19
1975 (Hou)	0-0	8-9	4-8	6-12	0-1	18-30
1976 (Hou)	1-1	3-3	8-11	3-8	1-3	16-26
Totals	8-8	20-25	24-29	18-43	1-8	71-123
		PUNT	ING			
Year	No	Yards	Avg		B1	LG
1972 (Hou)	3	105	35.0	Y	0	47
1973 (Hou)	36	1344	37.	3	0	55
1976 (Hou)	11	370	33.0	5	1	39
Totals	50	1819	36.3	3	1	55
		SCOR	ING			
Year	FGA-	FG	EPA	A-EP		Total
1971 (N.O.)	5-1		6	-5		8
1972 (Hou)	19-1	7	16	-15		51

1972 (Hou)	19-12	16-15	51
1973 (Hou)	24-15	21-21	66
1974 (Hou)	19-9	29-29	56
1975 (Hou)	30-18	34-31	85
1976 (Hou)	26-16	24-24	72
Totals	123-71	130-125	338

Additional statistics: Recovered one fumble, 1972

RONNIE COLEMAN

		CAREER RU	SHING		
Year 1974 1975 1976	TC 52 175 171	Yards 193 790 684	Avg. 3.7 4.5 4.0	TD 1 5 2	LG 37 461 39
Totals	398	1667	4.2	8	46t
		RECEIV	ING		
Year 1974 1975 1976	No. 4 18 39	Yards 9 129 228	Avg. 2,3 7.2 5.8	TD 0 0 3	LG 7 15 19
Total	61	366	6.0	3	19
	К	ICKOFF RE	TURNS		
Vear 1974 1975 1976	No. 3 8 None	Vards 91 149	Avg. 30.3 18.6	ТD 0	LG 39 27
Totals	11	240	21.8	0	39

		PUNT R	ETURNS			
Year	No.	FC	Vards	Avg.	TD.	LG.
1975	1	0	0	.0	0	0
1976	7	2	91	13.0	69t	1
Totals	8	2	91	11.4	69t	1

Additional statistics. Recovered one fumble, 1976.

CURLEY CULP

Recovered one fumble, 1970; recovered two fumbles for four yards, 1972; recovered two fumbles, 1973; recovered three fumbles for 38 yards and one TD, 1975; recovered two fumbles, 1976.

JOE DAWKINS

	CA	REER RU	JSHING		
Year	TC	Yards	Avg.	TD	LG
1970 (Hou)	124	517	4.2	2	49
1971 Hou (6)-					
Den (8)	42	135	3.2	2 2 2 2 2 2	21
1972 (Den)	56	243	4.3	2	19
1973 (Den)	160	706	4.4	2	72
1974 (NYG)	156	561	3.6	2	16
1975 (NYG)	129	438	3.4		15
1976 (Hou)	31	67	2.2	1	7
Totals	698	2667	3.8	13	72
		RECEIV	ING		
Year	No.	Vards	Avg.	TD	LG
1970 (Hou)	15	94	6.3	Ó	17
1971 Hou (6)-					
Den (8)	9	53	5.9	0	13
1972 (Den)	18	242	13.4	0	60
1973 (Den)	30	329	11.0	0	42
1974 (NYG)	46	332	7.2	3	51
1975 (NYG)	24	245	10.2	0	39
1976 (Hou)	3	21	7.0	0	14
Totals	145	1316	9.1	3	60
	KI	CKOFF R	ETURNS		
Year	No.	Yards	Avg.	TD	LG
1970 (Hou)	None				
1971 Hou (6)-					
Den (8)	2	34	17.0	0	17
1972 (Den)	15	357	23.8	0	28
1973 (Den)	10	222	22.2	0	31
1974 (NYG)	4	154	38.5	0	53
1975 (NYG)	1	32	32.0	0	32
1976 (Hou)	None				
Totals	32	799	25.0	0	53

Additional statistics: Returned one punt for no yards, 1970; recovered one fumble, 1973 and 1975; recovered three fumbles, 1974.

ELBERT DRUNGO

Recovered one fumble, 1969; returned one kickoff for 25 yards, 1970; recovered three fumbles for seven yards, 1973; recovered two fumbles, 1976.

EDDIE FISHER

Recovered one fumble, 1975; recovered two fumbles, 1976.

JOHN HADL

CAREER PASSING

Year	Att	Comp	Pct	Vards	тю	LG	Int	Avg. Gain
1962 (S. D.)	260	107	.411	1632	15	72	24	6.28
1963 (S. D.)	64	28	438	502	6	69	0	7.84
1964 (S. D.)	274	147	.536	2157	18	76	15	7 87
1965 (S. D.)	348	174	.500.	*2798	20	85	21	*8.04
1966 (S. D.)	375	200	.533	2846	23	78	14	7 59
1967 (S. D.)	427	217	508	3365	24	72	22	7.88
1968 (S. D.)	*440	*208	473	*3473	* 27	84	* 32	7 89
1969 (S. D.)	324	158	488	2253	10	70	11	6.95
1970 (S. D.)	327	162	.495	2388	22	67	15	7 30
1971 (S. D.)	*431	*233	.541	* 3075	*21	77	25	713
1972 (S. D.)	370	190	.514	2449	15	61	26	6.62
1973 (L. A.)	258	135	523	2008	22	69	11	7 78
1974 (L. A.)	115	53	461	680	5	38	6	5 91
(G, B.)	184	89	484	1072	3	68	8	5.83
1974 (LA/GB)	299	142	475	1752	×	68	14	5 86
1975 (G. B.)	353	191	.541	2095	0	54	21	5 93
1976 (Hou)	113	60	.531	634	7	69	8	5.61
Totals *Indicates led k	4663 cague o		.504 or lead	33427	244	85	265	7.16

		RUSHIN	NG		
Year	TC	Yards	Avg.	TD	LG
1962 (S.D.)	40	139	3.5	1	18
1963 (S.D.)	8	26	3.3	0	33
1964 (S.D.)	20	70	3.5	1	20
1965 (S.D.)	28	91	3.3	1	23
1966 (S.D.)	38	95	2.5	2	21
1967 (S.D.)	37	107	2.9	3	26
1968 (S.D.)	23	14	0.6	2	9
1969 (S.D.)	26	109	4.2	2	17
1970 (S.D.)	28	188	6.7	1	34
1971 (S.D.)	18	75	4.2	1	37
1972 (S.D.)	22	99	4.5	1	17
1973 (LA)	14	5	0,4	0	6
1974 LA (6)-					
GB (7)	19	25	1.3	0	9
1975 (GB)	20	47	2.4	0	9
1976 (Hou)	6	11	2.2	0	6
Totals	347	1081	3.1	15	27

HADL'S 300-YARD PLUS GAMES

Year	Opponent	Att	Comp	Yds	Pet	TD	Int	Long
1968	Oakland	52	21	359	.404	1	2	62
1971	N. Y. Jets	27	19	358	.704	4	1	49
1967	At Denver	34	15	345	.441	3	2	67
1966	At Houston	35	20	341	.571	4	3	78
1971	Denver	29	12	332	.414	4	0	77
1966	At New York	41	22	331	.537	1	0	67
1968	At New York	37	17	326	.459	3	.3	84
1968	Cincinnati	37	20	325	.541	2	0	48
1968	At Denver	35	21	325	.600	5	1	79
1971	At Oakland	36	20	321	.556	2	1	40
1968	Denver	18	9	321	.500	4	1	74
1967	At Oakland	39	19	318	.487	1	3	71
1965	Buffalo	38	18	315	.474	0	2	68
1967	Oakland	40	18	315	.450	2	3	60
1965	At Buffalo	29	18	314	.621	3	1	52
1967	Kansas City	32	17	307	.531	2	1	60

Additional statistics: Punted twice for 37,5 average, 1963; punted 62 times for a 39.5 average, 1964; punted 38 times for a 40.6 average, 1965; caught two passes for minus 13 yards, 1966; punted twice for 35.0 average, 1967; recovered one fumble and punted once for a 30.0 average, 1970; recovered one fumble for minus one yard, 1971; caught one pass for four yards and recovered four fumbles for minus 16 yards, 1972; recovered one fumble, 1974; recovered three fumbles for minus 12 yards, 1975; recovered two fumbles, 1976.

DON HARDEMAN

	C	AREER RU	SHING		
Year	TC	Vards	Avg.	TD	LG
1975	166	648	3.9	5	39
1976	32	114	3.6	1	21
Totals	198	762	3.9	6	39
		RECEIVI	ING		
Year	No.	Yards	Avg.	TD	LG
1975	5	10	2.0	0	9
1976	7	25	3.6	0	11
Totals	12	35	2.9	0	11

Additional statistics: Recovered one fumble, 1975.

DENNIS HAVIG

Recovered one fumble, 1972-73-74.

AL JOHNSON

	C	AREER RU	SHING		
Year	TC	Yards	Avg.	TD	LG
1972	11	13	1.2	0	7
1973	1	- 3	-3.0	0	0
1974	None				
1975	None				
1976	None				
Totals	12	10	0.8	0	7
		RECEIV	ING		
Year	No.	Yards	Avg.	TD	LG
1972	6	24	4.0	0	16
1973	None				
1974	None				
1975	None				
1976	None				
Totals	6	24	4.0	0	16

Additional statistics: Returned two punts for no yards, returned seven kickoffs for 154 yards, recovered one fumble for four yards, 1972; returned eight kickoffs for 150 yards, 1976.

BILLY JOHNSON

	C.	AREER R	ECEIVING			
Vear 1974 1975 1976	No. 29 37 47	Vards 388 393 495	Avg. 13.4 10.6 10.5		TD 2 1 4	LG 44 30 40
Totals	113	1276	11.3		7	44
		PUNT RE	TURNS			
Year	No.	FC	Yards	Avg.	TD	LG
1974	30	3	409	13.6		49
1975	40	1	612	15.3	3	83t
1976	38	9	403	10.6	0	46
Totals	108	13	1424	13.2	3	83t
	К	ICKOFF I	RETURNS			
Year	No.	Vards	Avg.		TD	LG
1974	29	785	27.1		0	67
1975	33	798	24.2		1	811
1976	26	579	22.2		0	53
Totals	88	2162	24.6		1	81t

		RUSHIN	IG		
Year	TC	Yards	Ave.	TD	LG
1974	5	82	16.4	1	471
1975	5	17	3.4	0	19
1976	6	6	1.0	0	6
Totals	16	105	7.2	1	47t

	COMBINED RE	TURN YARDAG	GE
Year	P-Ret	KO-Ret	Total
1974	409	785	1194
1975	612	798	1410
1976	403	579	982
Totals	1424	2162	3586

COMBINED VARDAGE

	(Rush - Receiving - P-Ret - KO-Ret)								
							Avg.	in mal	
Year	Plays	Yds	Yds.	Yds.	Y ds.	Yds.	Per Play	10	s LG
1974	93	82	388	409	785	1664	17.9	3	67
1975	115	17	393	612	798	1820	15.8	5	831
1976	117	6	495	403	579	1483	12.7	4	53
Totals	325	105	1276	1424	2162	4967	15.3	12	83t

Additional statistics: Recovered one fumble for four yards, 1972.

STEVE KINER

	CARE	ER INTER	CEPTIONS		
Year	No.	Yards	Avg.	TD	LG
1970 (Dal)	1	28	28.0	0	28
1971 (N.E.)	4	25	6.3	0	25
1973 (N.E.)	None				
1974 (Hou)	1	34	34.0	O	34
1975 (Hou) 1976 (Hou)	2 None	7	3.5	Q	7
Totals	8	94	11.7	0	34

Additional statistics: Recovered one fumble for two yards, 1971; recovered one fumble for eleven yards and scored on a safety, 1973; recovered one fumble, 1975; recovered one fumble for six yards, 1976.

JACK LeVECK

Returned two kickoffs for 32 yards and recovered one fumble, 1974.

CARL MAUCH

Recovered three fumbles for minus three yards and one TD, 1972; recovered one fumble, 1973.

LINCOLN MINOR

Three rushing attempts for 10 yards, one reception for five yards, 1973.

ZEKE MOORE

	CAL	REER INTE	RCEPTIONS		
Year	No.	Yards	Avg.	TD	L.G
1967	0	0	0.0	0	0
1968	0	0	0.0	0	0
1969	4	71	17.8	1	511
1970	6	85	14.2	0	32
1971	3	29	9.7	0	26
1972	0	0	0.0	0	0
1973	0	0	0.0	0	0
1974	2	38	19.0	1	221

1975	5	137	27.4	0	74
1976	1	28	28.0	0	28
Totals	21	388	18.5	2	74

Additional statistics: Recovered two fumbles, 1969; recovered one fumble 1972 and 73.

DAN PASTORINI

CAREER PASSING

			6.10	1000	24.25	3.41	Sec. 1.	Avg.
Year	Att	Comp	Pct		TD	LG	Int	Gain
1971	270	127	.470	1702	7	62t	21	6.3
1972	299	144	.482	1711	7	82r	12	5.7
1973	290		.531	1482	5	50	17	5.1
1974	247	140	.566	1571	10	65	10	6.4
1975	342	163	.477	2053	14	771	16	5.0
1976	309	167	,540	1795	10	67t	10	5.8
Totals	1757	895	.509	10,314	53	82t	86	5.9
			R	USHING				
Year		TC	Ya	rds	Avg.		TD	LG
1971		26	14	40	5.4		3	27
1972		38	205		5.4		2	17
1973		31	10	02	3.3		0	17
1974		24		-6	-0.2		0	7
1975		23		97	4.2		1	19
1976		11	4	45	4.1		0	11
Totals		153	5	83	3.8		6	27
			P	UNTING	2			
Year		No.	Y	ards	Avg.		LG	B1
1971		73	3	044	40.6		62	1
1972		82	3	381	41.2		63	2
1973		27	1	087	40.3		59	0
1975		62		447	39.5		68	0
1976		70	2	571	36.7		74	0
Totals		314	12	530	39.9		74	3

Additional statistics: Recovered three fumbles, 1971; recovered two fumbles for minus 10 yards, 1972; recovered three fumbles for minus 37 yards, 1973; recovered four fumbles for minus 17 yards, 1974; recovered four fumbles, 1975.

MIKE REINFELDT

Made one interception for 19 yards, recovered two fumbles, 1976.

TIM ROSSOVICH

	CARE	ER INTER	CEPTIONS		
Year	No.	Yards	Avg.	TD	LG
1971 (Phil)	1	24	24.0	0	24
1972 (S.D.)	1	0	.0	0	0
1973 (S.D.)	1	9	9.0	0	0
1974 (WFL)	2	5	2.5	0	
1975 (WFL)	None				
1976 (Hou)	None				
Totals	5	38	7.6	0	74

Additional statistics: Returned two kickoffs 20 yards, 1968; recovered two fumbles, 1969; returned one kickoff 22 yards, recovered two fumbles for two yards, 1970; recovered two fumbles for five yards, 1971; recovered one fumble 1971 and 1973.

GREG SAMPSON

Recovered one fumble, 1976.

JOHN SAWYER

	G	AREER REC	CEIVING		
Year	No.	Yards	Avg.	TD	LG
1975	7	144	20.6	1	51
1976	18	208	11.5	1	53
Totals	25	352	14.1	2	53

Additional statistics: Recovered two fumbles, 1976.

GREG STEMRICK

Returned three kickoffs 59 yards, 1974; recovered one fumble, 1975 and 1976.

ALTIE TAYLOR

	C	AREER RU	JSHING		
Year	TC	Yards	Avg.	TD	LG
1969 (Det)	118	348	2.9	0	26
1970 (Det)	198	666	3.4	2	34
1971 (Det)	174	736	4.8	4	361
1972 (Det)	154	658	4.3	4	38t
1973 (Det)	176	719	4.1	5	34
1974 (Det)	150	532	3.5	5	27
1975 (Det)	195	638	3.3	4	24
1976 (Hou)	5	11	2.2	0	8
Totals	1170	4308	3.7	24	38t
	CA	REER RE	CEIVING		
Year	No.	Yards	Avg.	TD	LG
1969 (Det)	13	86	6.6	0.	20
1970 (Det)	27	261	9.7	2	42
1971 (Det)	26	270	10.4	1	40
1972 (Det)	29	250	8.6	2	401
1973 (Det)	27	252	9.3	0	35
1974 (Det)	30	293	9.8	1	34
1975 (Det)	21	111	5.3	0	17
1976 (Hou)	2	15	7.6	Û.	7
Totals	175	1538	8.8	6	64

Additional statistics: Recovered two fumbles 1970 and 1971; recovered one fumble, 1972; recovered one fumble and returned 12 kickoffs 295 yards, 1973; recovered one fumble; returned 15 kickoffs for 296 yards, 1976.

EARL THOMAS

	CAREER	RECEIVING	G		
Year	No.	Yards	Avg.	TD	LG
1971 (Chi)	3	40	13.3	0	28
1972 (Chi)	20	365	18.3	2	44
1973 (Chi)	20	343	14.3	4	38
1974 (St. L)	34	513	15.1	5	52
1975 (St. L) 1976 (Hou)	21	375	17.9	2	80t
Totals	102	1636	16.0	13	801

Additional statistics: Recovered one fumble, 1971; scored an 82 yard touchdown with a lateraled kickoff, 1972; threw one interception, recovered one fumble, ran 12 yards with a lateral from a kickoff, 1973.

TED THOMPSON

Returned one kickoff for minus five yards, recovered one fumble, 1975.

DONNIE WALKER

	CARE	EER PUNT	RETURNS		
Year	No.	Yards	Avg.	TD	LG
1973 (Buf)	25	210	8.4	0	23
1974 (Buf)	43	384	8.9	0	52
1975 (NYJ)	None				
1976 (Hou)	None				
Totals	68	598	8.8	0	52

Additional statistics: Recovered one fumble, 1974.

TED WASHINGTON

Recovered two fumbles, 1974; recovered four fumbles, 1975; recovered one fumble, 1976.

MIKE WEGER

	CAR	EER INTER	CEPTIONS		
Year	No.	Yards	Avg.	TD	LG
1967 (Det)	0	0	0.0	0	0
1968 (Det)	5	50	10.0	0	18
1969 (Det)	3	44	14.7	0	25
1970 (Det)	5	52	10.4	1	29t
1971 (Det)	1	16	16.0	0	16
1972 (Det)	0	0	0.0	0	0
1973 (Det)	2	20	10.0	0	12
1974 (Det)		INJURED -	DID NOT P	LAY	
1975 (Det)	1	23	23.0	0	23
1976 (Hou)	None				
Totals	17	205	12.1	1	29t

Additional statistics: Recovered two fumbles, 1969; recovered one fumble, 1970; recovered two fumbles, one for a 52 yard touch-down, 1971; recovered one fumble, 1975.

C.L. WHITTINGTON

	CAR	EER INTER	CEPTIONS		
Year	No.	Yards	Avg.	TD	LG
1974	None				
1975	1	5	5.0	0	5
1976	5	103	20.6	0	50
Totals	6	108	18.0	0	50

Additional statistics: Recovered one fumble, returned three kickoffs 37 yards, 1974; recovered one fumble, returned one kickoff for no yards, 1975; recovered three fumbles for 96 yards, including one for a 96 yard touchdown.

FRED WILLIS

	C	AREER RU	SHING		
Year	TC	Yards	Avg.	TD	LG
1971 (Cin)	139	590	4.3	7	36
1972 (Cin/Hou)	134	461	3.4	0	43
1973 (Hou)	171	579	3.4	4	25
1974 (Hou)	74	239	3.2	3	18
1975 (Hou)	118	420	3.6	2	23
1976 (Hou)	148	542	3.6	2	44
Totals	784	2831	3.8	18	44
	C/	REER REG	CEIVING		
Year	No.	Yards	Avg.	TD	LG
1971 (Cin)	23	223	9.3	0	29
1972 (Cin/Hou)	45	297	6.6	2	57
1973 (Hou)	*57	371	6.5	1	50
1974 (Hou)	25	130	5.2	1	21
1975 (Hou)	20	104	5.2	0	20
1976 (Hou)	32	255	7.9	1	42
Totals	202	1380	6.8	5	57

Additional statistics: Recovered one fumble, 1971; recovered two fumbles, 1973; recovered three fumbles for minus three yards, 1975. *Led AFC

1977 HOUSTON OILER

NUMERICAL ROSTER

00 - BURROUGH, Ken 2 - BUTLER, Skip 7 - PASTORINI, Dan 11 - LEE, Danny 12 - DOUGLAS, Karl 14 - GREEN, Mike 15 - JOHNSON, AI 16 - WHITE, Alvin 17 - RAY, Robert 18 - JOHANSSON, Ove 19 - ALEXANDER, Willie 20 - CURRIER, Bill 21 - HADL, John 22 - MOORE, Zeke 23 - MINOR, Lincoln 24 - WOOLFORD, Gary 25 - O'ROURKE, Dan 26 - CARPENTER, Rob 27 - STEMRICK, Greg 28 - WEGER, Mike 29 - WALKER, Donnie 30 - HARDEMAN, Don 31 - COLLERT, Olando James 32 - FRY, Hayden 32 - WALLS, Lloyd 33 - DAWKINS, Joe 34 - BYARS, Bobby 35 - DAVIS, Steve 36 - BELTON, Horace 36 - ROUNDTREE, Andre 37 - REINFELDT, Mike 38 - WHITTINGTON, C.L. 39 - MALITO, Chas. 39 - SETTLES, Spencer 39 - STRINGER, Art 40 - BOHANNON, David 40 - HOUSMAN, John 41 - CAMPBELL, George 42 - TAYLOR, Altie 44 - WILLIS, Fred 45 - WILSON, Tim 46 - ALLEN, Richard 46 - COLLINS, Edwin 47 - COLEMAN, Ronnie

48 - HULL, Harvey 49 - AKILI, Samaji Adi 49 - BARBER, Mike 51 - THOMPSON, Ted 52 - BRAZILE, Robert 54 - BINGHAM, Greg. 55 - MAUCK, Carl 56 - LE VECK, Jack 56 - HAVIG, Dennis 57 - KINER, Steve 59 - WASHINGTON, Ted 60 - FISHER, Ed 61 - HARRIS, Larry 62 - EVANS, Chez 63 - CARTER, David 63 - COLLINS, Charles 64 - KNOX, Ernest 64 - REIHNER, George 65 - BETHEA, Elvin 66 - HAND, Ted 66 - MEYER, Steve 67 - KENNARD, Kenneth 67 - PHILLIPS, Jim 68 - BURTON, AI 69 - ROMANO, AI 70 - HAYMAN, Conway 72 - HUNT, Kevin 73 - SAMPSON, Greg 74 - SIMON, Bobby 75 - DRUNGO, Elbert 76 - TOWNS, Morris 77 - YOUNG, James 78 - CULP, Curley 79 - KIRK, Ernest 80 - BROUSSARD, Gary 80 - LITTLE, John 81 - SAWYER, John 82 - THOMAS, Earl 83 - ANDERSON, Warren 84 - JOHNSON, Billy 85 - BRISTER, Willie 88 - GILES, Jimmy

89 - FOSTER, Eddie

		RIGHT END 65 ELVIN BETHEA (10) 6-2, 255, No. Carolina A&T	OUTSIDE LINEBACKER 52 ROBERT BRAZILE (3) 6-4, 238, Jackson St.	RIGHT CORNERBACK 22 ZEKE MOORE (11) 6-3, 195, Lincoln	49 SAMAJI ADI AKILI (4)6-1, 187, N. Mexico Highlands	SPECIALISTS PUNTING 7 DAN PASTORINI	PLACEMENTS 2 SKIP BUTLER
OILER DEPTH) Were Active With Houston in 1976)	VSE)	RIG 10) 65 E a St.	INSIDE LINEBACKER 54 GREGG BINGHAM (5) 6-1, 230, Purdue	51 TED THOMPSON (3) 6-1, 220, SMU 22 ZE 6-	49 S	o-2, 200, Bowling Green	
1977 HOUSTON OILER DEPTH (The Only Players Listed Are Those Who Were Active With Houston in 1976)	(DEFENSE)	MIDDLE GUARD 78 CURLEY CULP (10) 6-1, 265, Arizona St.	INSIDE LINEBACKER 57 STEVE KINER (7) 6-1, 225, Tennessee		FREE SAFETY 38 C.L. WHITTINGTON (4)	o-1, 200, Praıre View 37 MIKE REINFELDT (2) 6-2, 195, Wisconsin (Milwaukee)	Number (5) after a players name indicates 1977 year of NFL experience. Samaji Adi Akili was formerly listed on the roster as Sam Williams. Art Stringer was drafted in 1976, and was injured reserve all season.
E)		LEFT END 68 AL BURTON (3) 6-5, 270, Bethune-Cookman	OUTSIDE LINEBACKER 59 TED WASHINGTON (5) 6-1, 245, Mississippi Valley	LEFT CORNERBACK 27 GREG STEMRICK (3) 5-11, 185, Colorado St.	19 WILLIE ALEXANDER (7) 6-3, 195, Alcorn A&M	NOTES:	 a) Number (5) after a players name indicates 1977 year of NFL experib) b) Samaji Adi Akili was formerly listed on the roster as Sam Williams. c) Art Stringer was drafted in 1976, and was injured reserve all season.

DEPTH
OILER
HOUSTON
1977 H

(The Only Players Listed Are Those Who Were Active With Houston in 1976)

(OFFENSE)

LE	GFT TACKLE	LEF	LT.
73	GREG SAMPSON (6)	70 C	õ
	6-6, 270 Stanford		0
72	72 KEVIN HUNT (7)	56 DI	D
	6-5, 260, Doane	1	5

ONWAY HAYMAN (5) ENNIS HAVIG (7) 3, 265, Delaware **F GUARD**

2, 256, Colorado

6-4, 250, So. Illinois 55 CARL MAUCK (9) CENTER

6-3, 250, Arizona St. 60 ED FISHER (4) RIGHT GUARD

75 ELBERT DRUNGO (9) 6-5, 265, Tenn. St. RIGHT TACKLE

TIGHT END

81 JOHN SAWYER (3) 49 MIKE BARBER (1) 6-3, 235, La. Tech. 6-2, 230, Miss. St.

> 00 KEN BURROUGH (8) WIDE RECEIVER

82

5-11, 198, Alabama A&M 47 RONNIE COLEMAN RUNNING BACK

33 JOE DAWKINS (8) 6-2, 220, Wisconsin 15 AL JOHNSON (6)

6-0, 200, Cincinnati

6-3, 205, Santa Clara 7 DAN PASTORINI (7) 21 JOHN HADL (16) QUARTERBACK

6-1, 215, Kansas

5-11, 198, Boston College 44 FRED WILLIS (7) **RUNNING BACK**

84 BILLY JOHNSON (4) 89 EARL THOMAS (7) 6-2, 215, Houston WIDE RECEIVER 5-9, 170, Widener

6-2, 235, Texas A&I

42 ALTIE TAYLOR (9)

30 DON HARDEMAN (3)

5-10, 200, Utah State

1977 HOUSTON OILER PRONUNCIATION GUIDE

AKILI, Samaji Adi
ALEXANDER, Willie ALEX-ANDER
ALLEN, Richard
ANDERSON, Warren ANN-DER-SON
BARBER, MikeBAR-BER
BELTON, Horace BELL-TON
BETHEA, Elvin
BINGHAM, Gregg BING-AM
BOHANNON, DavidBO-HAN-NON
BRAZILE, RobertBRA-ZEAL
BRISTER, Willie BRIS-TER
BROUSSARD, Gary BREW-SARD
BURROUGH, Kenny BURR-ROW
BURTON, Al BURR-TON
BURLER, SkipBUT-LER
BYARS, Bobby BUYERS
CAMPBELL, GeorgeCAM-BELL
CARPENTER, Rob CAR-PEN-TER
CARTER, DavidCAR-TER
COLEMAN, Ronnie COAL-MAN
COLLERT, Olando James CAL-LERT
COLLINS, Charles KULL-LINS
COLLINS, Edwin KULL-LINS
CULP, Curley
CURRIER, Bill
DAVIS, Steve
DAWKINS, Joe
DRUNGO, Elbert DRUNG-GO
EVANS, Chez
FISHER, Ed FISH-HER
FOSTER, Eddie FOSS-TER
FRY, Hayden FRY
GILES, Jimmy JYL-ES
GREEN, Mike
HADL, John
HAND, Ted
HARDEMAN, Don HAR-DAH-MAN
HARRIS, Larry
HAVIG, Dennis
HAYMAN, Conway HAY-MEN
HOUSMAN, John HOUSE-MAN
HULL, Harvey HULL
HUNT, Kevin

JOHANSSON, Ove	N-SEN
JOHNSON, Billy JOHN	N-SON
JOHNSON, AI JOHN	-SON
KENNARD, Kenneth KEN-	NARD
KINER, Steve	
KIRK, Ernest	
KNOX, Ernest KN	
LEE, Danny	
LeVECK, JackLA	
MALITO, Charles MAH-LEE	
MAUCK, Carl M	A-LK
MEYER, Steve	
MINOR, Lincoln	
MOORE, Zeke	
O'ROURKE, Dan OH-RO	
PASTORINI, Dan PASS-TOR-REI	EN-EE
PHILLIPS, Jim PHIL	
RAY, Robert	
REIHNER, George	
REINFELDT, Mike	
ROMANO, AI ROW-MA	
ROUNDTREE, Andre ROUND-	
SAMPSON, Greg SAMI	
SAWYER, John	
SETTLES, Spencer SET	
SIMON, Bobby	
STEMRICK, Greg STEM	
STRINGER, Art STRING	
TAYLOR, Altie	
THOMAS, Earl	
THOMPSON, Ted	
TOWNS, Morris.	
WALKER, Donnie WALI	
WALLS, Lloyd W	
WASHINGTON, Ted WASH-ING	
WEGER, Mike	
WHITE, Alvin	
WHITTINGTON, C.L	
WILSON, Tim WI	
WILLIS, Fred	
WOOLFORD, Gary WOOL-	
YOUNG, JAMES	
A DUNDERSTRATES OF A DEPOSIT OF A DEPOSIT OF A DEPOSIT OF A DEPOSIT	

HOUSTON OILERS ALL-TIME COACHES ROSTER Head Coaching Years Underlined Current Coaches in Boldface

Years

Coach

Armstrong, Neill
Baugh, Sammy
Beatty, Bruce
Biles, Ed
Boghosian, Sam
Bourgeois, Andy
Breaux, Don
Bugel, Joe
Carpenter, Lew
Childress, Joe
Conkright, "Red" W.F
Devore, Hugh
Dickson, George
Dry, F.A
Durden, Earnel
Ettinger, "Red Dog" John
Gillman, Sid
Henning, Dan
Hill, King
Hughes, Ed
Ivy, Frank (Pop)
Lemm, Wally
Madro, Joe
McCullough, Ken
McFadin, "Bud" Lewis
Miller, Burnie
Peccatiello, Larry
Peterson, Bill
Petitbon, Richie
Phillips, O.A
Phillips, Wade
Polsfoot, Fran
Rice, George
Robinson, Wayne
Rymkus, Lou
Schlinkman, Walt 1960-61-62-63-65-66-67-68
69-70-71-70
Shipp, Ken
Simpson, Jackie
Smith, Jerry
Speedie, Mac
Spencer, Joe
Steber, John
Taylor, "Bones" Hugh
Wallner, Fred
Woolley, Joe
Yowarsky, Walt
Zwahlen, Ernie

NO.	NAME	POS.	HGT.	WGT.	NFL EXP.	NFL EXP. BIRTHDATE	BIRTHPLACE	COLLEGE	RESIDENCE	GAMES IN '76
49	AKILI, Samaji Adi	DB	6-2	192	4	7/22/52	Cameron, Tx.	New Mexico Highlands	Houston, Tx.	4
19	ALEXANDER, Willie	CB	6-3	195	2	9/21/49	Montgomery, Al.	Alcorn A & M	Houston, Tx.	12
46	ALLEN, Richard	LB	6-2	235	R	8/8/54	Reagan, Tx.	Oklahoma St.	Lawton, Ok.	0
83	ANDERSON, Warren	WR	6-2	195	R	7/3/55	Williamsburg, Va.	W. Virginia St.	Williamsburg, Va.	0
49	BARBER, Mike	TE	6-3	235	1	6/4/53	White Oak, Tx.	Louisiana Tech	Missouri City, Tx.	12
36	BELTON, Horace	RB	6-9	197	R	7/16/55	Baton Rouge, La.	Southeastern La.	Baton Rouge, La.	0
65	BETHEA, Elvin	DE	6-2	255	10	3/1/46	Trenton, N.J.	No. Carolina A&T	Houston, Tx.	14
54	BINGHAM, Gregg	MLB	6-1	230	2	3/13/51	Chicago, II.	Purdue	Houston, Tx.	14
40	BOHANNON, David	LB	6-1	249	R	2/15/54	DeKalb, Tx.	Prairie View	DeKalb, Tx.	0
52	BRAZILE, Robert	OLB	6-4	238	3	2/7/53	Pineland, Al.	Jackson State	Houston, Tx.	14
85	BRISTER, Willie	TE	6-4	236	3	1/28/52	Tylertown, Miss.	Southern	Baton Rouge, La.	0
80	BROUSSARD, Gary	WR	6-1	178	R	5/12/53	Port Sulphur, La.	McNeese	Port Sulphur, La.	0
00	BURROUGH, Ken	WR	6-3	210	8	6/14/48	Jacksonville, Fl.	Texas Southern	Houston, Tx.	14
68	BURTON, AI	DE	6-5	265	5	3/30/52	Daytona Beach, Fl.	Bethune-Cookman	Daytona Beach, F	. 12
5	BUTLER, Skip	Ki	0-9	200	00	10/21/47	Gladewater, Tx.	Texas-Arlington	Arlington, Tx.	14
34	BYARS, Bobby	SS	6-1	185	1	8/14/52	Cheney, Pa.	Cheney St.	Cheney, Pa.	0
41	CAMPBELL, George	WR	1-9	190	R	11/29/53	Houston, Tx.	McMurry	Houston, Tx.	0
26	CARPENTER, Rob	RB	6-1	214	R	4/20/55	Lancaster, O.	Miami, O.	Lancaster, O.	0
63	CARTER, David	O	6-2	225	R	11/27/53	Vincennes, Ind.	Western Ky.	Vincennes, Ind.	0
47	COLEMAN, Ronnie	RB	5-11	198	4	7/9/51	Jasper, Al	Alabama A&M	Houston, Tex.	13
31	COLLERT, Olando James	RB	5-11	200	1	7/29/52	Murfreesboro, Tn.	Middle Tennessee	Murfreesboro, Tn.	0
63	COLLINS, Charles	90	6-2	265	R	2/12/54	Bellaire, Tx.	SW Texas St.	San Marcos, Tx.	0
46	COLLINS, Edwin	WR	1-9	189	1	2/10/52	Del Valle, Tx.	Rice	Houston, Tx.	0
78	CULP, Curley	MG	6-1	265	10	10/10/46	Yuma, Az.	Arizona State	Houston, Tx.	14
20	CURRIER, Bill	DB	0-9	190	R	1/5/55	Glen Burnie, Md.	So. Carolina	Columbia, S.C.	0
35	DAVIS, Steve	WR	6-1	210	R	6/11/54	Cambridge, MD.	Georgia	Athens, Ga.	0
33	DAWKINS, Joe	RB	6-2	220	00	1/27/48	Los Angeles, Ca.	Wisconsin	Los Angeles, Ca.	14
12	DOUGLAS, Karl	QB	6-1	212	60	6/11/49	Houston, Tx.	Texas A&I	Houston, Tx.	0
51	DRUNGO, Elbert	T	6-5	265	6	4/30/43	Columbus, Ms.	Tennessee State	Hermitage, Tn.	14
41	DRUNGO, Elbert	T	9-5	265	000	4/30/43	Columbus, Ms.	Tennessee State		

HOUSTON OILERS 1977 ROSTER

 5)(1)(5) 7)(1)(5) 8)(15)(5) 8)(15)(5) 8)(15)(5) 1)(8)(5) 1)(8)(4) 1)(1)(5) 1)(1)(1)(1)(1)(1)(1)(1)(1)(1)(1)(1)(1)(1
Natchez, Miss. Ocada Falls. Lawrence, Ka. Hazel Park, N.J. Killeen, Tx. Sherman, Tx. Powell, Wy.
7/10/ 8/13/ 8/4/5 5/6/4
2514 1 251 7
6-3 251
5-0 5

0	Houston, Tx.	Texas Southern	Houston, Tx.	7/8/50	К	260	6-2	DT	YOUNG, James	27
0	Joliet, Ill.	Florida St.	Joliet, Ill.	5/4/54	R	178	0-9	CB	WOOLFORD, Gary	24
0	New Castle, Del.	Maryland	New Castle, Del.	1/14/54	R	220	6-3	RB	WILSON, Tim	45
10	Stafford, Tx.	Boston College	Natick, Ma.	11/9/47	2	205	0-9	RB	WILLIS, Fred	44
14	Houston, Tx.	Prairie View A&M	Beaumont, Tx.	8/1./52	4	200	6-1	FS	WHITTINGTON, C.L.	38
0	Newport Beach, Ca.	Oregon State	Ontario, Can.	3/26/53	5	218	6-3	QB	WHITE, Alvin	16
4.	Oxford, Mi.	Bowling Green	Dallas, Tx.	10/2/45	10	200	6-2	SS	WEGER, Mike	28
F	Tuskegee, Al	Mississippi Valley	Tampa, Fl.	2/16/48	2	245	6-1	OLB	WASHINGTON, Ted	69
0	Forrest City, Ark.	Arkansas State	Forrest City, Ark.	11/14/50	R	176	5-10	DB	WALLS, Lloyd	32
0	Lindenhurst, N.J.	Central State (Ohio)	Bronx, N.Y.	12/26/50	3	195	6-2	DB	WALKER, Donnie	29
0	St. Louis, Mo.	Missouri	St. Louis, Mo.	1/10/54	R	275	6-4	LO	TOWNS, Morris	16
14	Houston, Tx.	SMU	Atlanta, Tx.	1/17/53	3	220	6-1	MLB	THOMPSON, Ted	51
-	Houston, Tx.	Houston	Greenville, Tx.	10/4/48	2	215	6-3	WR	THOMAS, Earl	82
11	Detroit, Mi.	Utah State	Pittsburg, Ca.	9/29/47	6	200	5-10	RB	TAYLOR, Altie	42
0	Houston, Tx.	Ball State	Troy, Al.	1/30/54	1	223	6-1	OLB	STRINGER, Art	39
14	Houston, Tx.	Colorado State	Cincinnati, Oh.	10/25/51	3	185	5-11	CB	STEMRICK, Greg	27
0	Houston, Tx.	Grambling	Mansfield, La.	12/13/52	1	252	6-3	D-T	SIMON, Bobby	74
0	Houston, Tx.	UCLA	Houston, Tx.	2/25/53	1	235	6-2	LB	SETTLES, Spencer	39
14	Baton Rouge, La	So. Mississippi	Baker, La.	7/26/53	ŝ	230	6-2	TE	SAWYER, John	81
8	Missouri City, Tx.	Stanford	Long Beach, Ca.	12/25/50	9	270	9-9	T	SAMPSON, Greg	73
0	Garden Grove, Ca.	Iowa St.	Garden Grove, Ca.	7/1/53	2	220	6-3	LB	ROUNDTREE, Andre	36
				C a la la						000

.



OAKLAND RAIDERS

American Conference, Western Division

August 8, at Oakland-Almeda County Stadium - 8:00 P.M. CDT (Pre-Season)

November 13, at Oakland-Almeda County Stadium - 3:00 P.M. CST

7811 Oakport Street, Oakland, California, 94621

Managing General Partner: Al Davis

Executive Assistant: Al LoCasale

Head Coach: John Madden

Public Relations Assistants: Steve Forsythe – Andy Olson

Office Phone: (415) 562-5900

Oakland-Almeda County Stadium

Capacity: 54,615

1976 Record: 13-1 (Defeated New England, 24-21 in AFC Divisional playoffs; Defeated Pittsburgh, 24-7, in AFC Championship game; Defeated Minnesota, 32-14 in Super Bowl XI.)

Coaching Staff: John Madden (9th year), Oliver Spencer, Tom Dahms, Bob Zeman, Tom Flores, Joe Scannella, Don Shinnick, Lew Erber.

Top Three 1977 Draft Choices: Round 1 - Choice to Green Bay; Round 2 - Mike Davis DB Colorado from Philadelphia, Ted McKnight RB Minnesota-Duluth; Round 3 - Choice to Houston via Buffalo.

LAST SEASON

Site - The Astrodome

Winner - Oakland, 14-13

Attendance - 45,426 SRO

1976 Statistical Leaders

- Rushing Mark van Eegen (10th in NFL), 233 for 1012 yards, 4.3 average, 21 long, 3 TD.
- Passing Ken Stabler (1st in NFL), 194 or 291 for 2737 yards, 27 TD, 17 interceptions.
- Receiving Dave Casper (Tied for 8th in NFL), 53 for 691 yards, 30t long, 10 TD.

Punting – Ray Guy (4th in NFL), 67 for 2785 yards, 66 long, 41.6 average.

Interceptions - Monte Johnson 4 for 40 yards, 22 long, 0 TD.

Punt Returns - Neal Colzie (Tied for 8th in NFL), 41 for 448 yards, 10.9 average, 32 long, 0 TD.

Kickoff Returns - Rick Jennings (7th in NFL), 16 for 417 yards, 26.1 average, 55 long, 0 TD.

Scoring – Dave Casper (Tied for 5th in NFL among non kickers), 10 TDP, 60 points. Cliff Branch (3rd in NFL among nonkickers) 12 TDP, 72 points.

TRAVEL HEADQUARTERS

Houston vs. Oakland

First Meeting: Monday, August 8 at Oakland. The Oilers will headquarter at The Berkeley Marriott and the Oilers public relations representative will check in on Thursday, August 4. Telephone number is (415) 548-7920.

Second Meeting: Sunday, November 13 at Oakland. The Oilers will headquarter at The Berkeley Marriott and the Oilers public relations representative will check in on Wednesday, November 9. Telephone number is (415) 548-7920.



BALTIMORE COLTS

American Conference, Eastern Division

August 14, at The Astrodome – 2:45 P.M. CDT (Pre-Season) Executive Plaza III, Hunt Valley, Maryland, 21031

President and Treasurer: Robert Irsay

Executive Vice President and General Manager: Rickard Szymanski

Head Coach: Ted Marchibroda

Public Relations Director: Wilt Browning

Office Phone: (301) 667-4400

Memorial Stadium

Capacity: 60,020

1976 Record: 11-3 (Lost to Pittsburgh, 40-14 in AFC Divisional Playoffs).

Coaching Staff: Ted Marchibroda (3rd year, 6th overall), Maxie Baughn, Dick Bielski, George Boutselis, Whitey Dovell, Ed Khayat, Frank Lauterbur.

Top Three 1977 Draft Choices: Round 1 - Randy Burke WR Kentucky; Round 2 - Mike Ozdowski DE Virginia; Round 3 -Choice to St. Louis

LAST SEASON

Site - Memorial Stadium

Winner - Baltimore, 38-14

Attendance - 60,020 SRO

1976 Statistical Leaders

Rushing – Lydell Mitchell, (4th in NFL), 289 for 1200 yards, 4.2 average, 43 long, 5 TD.

Passing – Bert Jones, (2nd in NFL), 207 of 343 for 3104 yards, 24 TD, 9 interceptions.

Receiving – Lydell Mitchell, (3rd in NFL), 60 for 555 yards, 40t long, 3 TD.

Punting – David Lee, (9th in NFL), 59 for 2342 yards, 56 long, 39.7 average.

Interceptions – Jackie Wallace, (Tied for 5th in AFC), 5 for 105 yards, 41 long, 0 TD.

Punt Returns – Howard Stevens, 39 for 315, 7.9 average, 44 long, 0 TD.

Kickoff Returns – Howard Stevens, 30 for 710 yards, 23.7 average, 83 long, 0 TD.

Scoring - Toni Linhart, 20-27 FG, 49-51 PAT, 109 points.

TRAVEL HEADQUARTERS Houston vs. Baltimore

First Meeting: Sunday, August 14 at Houston. The Colts will headquarter at The Marriott Astrodome and the Colts public relations representative will check in on Wednesday, August 10. Telephone number is (713) 797-9000.



CHICAGO BEARS

National Conference, Central Division

August 20, at The Astrodome – 8:00 P.M. CDT (Pre-Season) November 6, at The Astrodome – 1:00 P.M. CST

55 East Jackson, Suite 1200, Chicago, Illinois, 60604

Chairman of the Board: George S. Halas

Executive Vice President and General Manager: James E. Finks

Head Coach: Jack Pardee

Public Relations Director: Ted Haracz

Office Phone: (312) 663-5100

Soldier Field

1976 Record: 7-7



Capacity: 57,359

- Coaching Staff: Jack Pardee (3rd year, 4th overall), Bob Bowser, Ray Callahan, Brad Eklund, Clyde Emrich, Ross Fichtner, Sid Gillman, John Hilton, Fred O'Connor.
- Top Three 1977 Draft Choices: Round 1 Ted Albrecht OT California; Round 2 - Mike Spivey DB Colorado; Round 3 - Earl Robin RB Washington, Choice from New York Giants

LAST SEASON

Bears and Oilers did not play.

1976 Statistical Leaders

- Rushing Walter Payton, (2nd in NFL), 311 for 1390 yards, 4.5 average, 60 long, 13 TD.
- Passing Bob Aveilini, 118 of 271 for 1580 yards, 8 TD, 15 interceptions.

Receiving - Roland Harper, 29 for 291 yards, 39 long, 1 TD.

Punting - Bob Parsons, 99 for 3726 yards, 62 long, 37.6 average.

- Interceptions Ross Brupbacher, (Tied for 4th in NFL), 7 for 49 yards, 25 long, 0 TD.
- Punt Returns Virgil Livers, 28 for 205 yards, 7.3 average, 51 long, 0 TD.
- Kickoff Returns Brian Baschnagel, (8th in NFL), 29 for 754 yards, 26.0 average, 48 long, 0 TD.
- Scoring Walter Payton, (Tied for 2nd in NFL among non kickers), 13 TDR, 0 TDP, 78 points

TRAVEL HEADQUARTERS Houston vs. Chicago

First Meeting: Saturday, August 20 at Houston. The Bears will headquarter at The Marriott Astrodome and the Bears public relations representative will check in on Tuesday, August 16. Telephone number is (713) 797-9000.

Second Meeting: Sunday, November 6 at Houston. The Bears will headquarter at The Marriott Astrodome and the Bears public relations representative will check in on Wednesday, November 2. Telephone number is (713) 797-9000.

SAN FRANCISCO 49ers

Vational Conference, Western Division

August 29, at The Astrodome - 8:00 P.M. CDT (Pre-Season)

'11 Nevada St., Redwood City, California, 94061

resident:

Edward J. DeBartolo, Jr.

Executive Vice President and General Manager: Joe Thomas

lead Coach: Ken Meyer

Public Relations Director: George McFadden

Office Phone: (415) 365-3420

Candlestick Park

1976 Record: 8-6

Capacity: 61,000

Coaching Staff: Ken Meyer (1st year), Doug Gerhart, Howard Mudd, Jimmy Raye, Ed Alsman, Ed Beard, Floyd Peters, Jim Shofner.

Fop Three 1977 Draft Choices: Round 1 - Choice to New England; Round 2 - Choice to New England; Round 3 - Elmo Boyd WR Eastern Kentucky, Choice from Houston.

LAST SEASON

19ERS and Oilers did not play.

1976 Statistical Leaders

Rushing - Delvin Williams, (3rd in NFL), 248 for 1203 yards, 4.9 average, 80t long, 7 TD.

Passing - Jim Plunkett, 126 of 243 for 1592 yards, 13 TD, 16 interceptions.

Receiving - Gene Washington, 33 for 457 yards, 55t long, 6 TD; Wilbur Jackson, 33 for 344 yards, 32 long, 1 TD.

Punting - Tom Wittum (3rd in NFC), 89 for 3639 yards, 68 long, 40.9 average.

Interceptions – Bruce Rhodes, 3 for 42 yards, 30 long, 0 TD. Punt Returns – Bruce Rhodes (8th in NFC), 16 for 142 yards, 8.9 average, 22 long, 0 TD.

Kickoff Returns - Anthony Leonard, 26 for 553 yards, 21.3 average, 39 long, 0 TD.

Scoring - Steve Mike-Mayer, 16-28 FG, 26-30 PAT, 74 points.

TRAVEL HEADQUARTERS Houston vs. San Francisco

First Meeting: Monday, August 29 at Houston. The 49ERs will headquarter at The Marriott Astrodome and the 49ERs public relations representative will check in on Thursday, August 25. Telephone number is (713) 797-9111.

DALLAS COWBOYS

National Conference, Eastern Division

September 3, at The Astrodome - 8:00 P.M. CDT (Pre-Season)

6116 North Central Expressway, Dallas, Texas 75206

- Chairman of the Board: Clint W. Murchison, Jr.
- President and General Manager Texas E. Schramm

Head Coach: Tom Landry

Public Relations Director: Doug Todd

Office Phone: (214) 369-8000

Texas Stadium



Capacity: 65,101

- 1976 Record: 11-3 (lost to Los Angeles, 14-12 in NFC Divisional Playoffs).
- Coaching Staff: Tom Landry (18th year), Jim Myers, Ermal Allen, Mike Ditka, Dan Reeves, Gene Stallings, Ernie Stautner, Jerry Tubbs, Bob Ward.
- Top Three 1977 Draft Choices: Round 1 Tony Dorsett RB Pittsburgh, Choice from Seattle; Round 2 - Glenn Carano QB Nevada-Las Vegas; Choice from Seattle; Round 3 - Tony Hill WR Stanford, Choice from Philadelphia.

LAST SEASON

Site - Texas Stadium

Winner - Cowboys defeated Oilers 26-20 in an overtime pre-season contest.

Attendance - 61,315

1976 Statistical Leaders

- Rushing Doug Dennison, 153 for 542 yards, 3.5 average, 14 long, 6 TD.
- Passing Roger Staubach, (8th in NFL), 208 of 369 for 2715 yards, 14 TD, 11 interceptions.
- Receiving Drew Pearson (1st in NFC-4th in NFL), 58 for 806 yards, 40t long, 6 TD.

Punting - Danny White, 70 for 2690 yards, 54 long, 38.4 average.

Interceptions - Mark Washington, 4 for 49 yards, 22 long, 0 TD.

- Punt Returns Butch Johnson, (Tied for 8th in NFL), 45 for 489 yards, 10.9 average, 55 long, 0 TD.
- Kickoff Returns Butch Johnson, (Tied for 5th in NFC), 28 for 693 yards, 24.8 average, 74 long, 0 TD.
- Scoring Efern Herrera, (6th in NFL among kickers, 18-23 FG, 34-34 PAT, 88 points.

TRAVEL HEADQUARTERS Houston vs. Dallas

First Meeting: Saturday, September 3 at Houston. The Cowboys will headquarter at The Marriott Astrodome and the Cowboys public relations representative will check in on Tuesday, August 30. Telephone number is (713) 797-9000.

NEW ORLEANS SAINTS

National Conference, Western Division

September 10, at The Louisiana Superdome - 7:00 P.M. CDT (Preseason)

944 St. Charles, New Orleans, Louisiana, 70130

- President: John W. Mecom, Jr.
- Head Coach and Vice President: Hank Stram
- Public Relations Director: Jerry Wynn
- Office Phone: (504) 524-1421

Louisiana Superdome

1976 Record: 4-10



Capacity: 72,000

- Coaching Staff: Hank Stram (2nd year, 17th overall), John Beake, Buck Buchanan, Whitey Campbell, Jim Garrett, Rich Kotite, Dick Nolan, Alvin Roy, Sam Rutigliano, Dick Stanfel, Dick Wood.
- Top Three 1977 Draft Choices: Round 1 Joe Campbell DE Maryland; Round 2 - Mike Fultz DT Nebraska; Round 3 - Bob Watts LB Boston College.

LAST SEASON

Site - The Astrodome

Winner - New Orleans, 13-10 in a pre-season contest.

Attendance - 40,798

Site - Louisiana Superdome

Winner - Houston, 31-26

Attendance - 56,561

1976 Statistical Leaders

- Rushing Chuck Muncie, 149 for 659 yards, 4.4 average, 51 long, 2 TD.
- Passing Bobby Scott (7th in NFC), 103 of 190 for 1065 yards, 4 TD, 6 interceptions.
- Receiving Tony Galbreath, (Tied for 6th in NFL), 54 for 420 yards, 35 long, 1 TD.
- Punting Tom Blanchard, (5th in NFC), 101 for 3974 yards, 63 long, 39.3 average.
- Interceptions Jim Merlo, 4 for 132 yards, 83t long, 2 TD.
- Punt Returns Pete Athas, (7th in NFC), 35 for 332 yards, 9.5 average, 67 long, 0 TD.
- Kickoff R_{eturns} Tony Galbreath, 20 for 399 yards, 20.0 average, 32 long, 0 TD.

TRAVEL HEADQUARTERS Houston vs. New Orleans

First Meeting: Saturday, September 10 at New Orleans. The Oilers will headquarter at The Hyatt Regency and the Oilers public relations representative will check in on Wednesday, September 7. Telephone number is (504) 561-1234.

NEW YORK JETS

American Conference, Eastern Division

September 18, at The Astrodome - 3:00 P.M. CDT

598 Madison Avenue, New York, New York, 10022

President: Jim Kensil

General Manager: Al Ward

Head Coach: Walt Michaels

Public Relations Director: Frank Ramos

Office Phone: (212) 421-6600

Shea Stadium

1976 Record: 3-11



Capacity: 60,000

Coaching Staff: Walt Michaels (1st year), John Idzik, Bob Fry, Joe Gardi, Dan Henning, Bob Ledbetter, John Mazur, Dan Sekanovic

Top Three 1977 Draft Choices: Round 1 - Marvin Powell OT Southern California; Round 2 - Wesley Walker WR California; Round 3 - Choice to Pittsburgh, Tank Marshall DE Texas A&M Choice from San Francisco.

LAST SEASON

Site - The Astrodome

Winner - New York, 27-24

Attendance - 45,149 SRO

1976 Statistical Leaders

Rushing - Clark Gaines, 157 for 724, 4.6 average, 33 long, 3 TD.

Passing – Joe Namath, 114 of 230 for 1090 yards, 4 TD, 16 interceptions.

Receiving - Clark Gaines, 41 for 400 yards, 27 long, 2 TD.

Punting – Duane Carrell, (Tied for 9th in NFL), 81 for 3218 yards, 72 long, 39.7 average.

Interceptions - Rich Sowells, 2 for 46 yards, 27 long, 0 TD.

- Punt Returns Lou Piccone, 21 for 173 yards, 8.2 average, 60t long, 1 TD.
- Kickoff Returns Lou Piccone, 31 for 699 yards, 22.5 average, 38 long, 0 TD.
- Scoring Pat Leahy, 11-16 FG, 16-20 PAT, 49 points.

TRAVEL HEADQUARTERS Houston vs. New York Jets

First Meeting: Sunday, September 18 at Houston. The Jets will headquarter at The Marriott Astrodome and the Jets public relations representative will check in on Wednesday, September 14. Telephone number is (713) 797-9000.

GREEN BAY PACKERS

National Conference, Central Division

September 25, at Lambeau Field - 1:00 CDT

1265 Lombardi Avenue, Green Bay, Wisconsin, 54303

President:

Dominic Olejniczak

General Manager and Head Coach: Bart Starr

Public Relations Director: Chuck Lane

Office Phone: (414) 494-2351

Leabeau Field

1976 Record: 5-9

Capacity: 56,267

Coaching Staff: Bart Starr (3rd year), Dave Hanner, Bill Curry, John Meyer, Dick LeBeau, Zeke Bratkowski, Burt Gustafson, Lew Carpenter, Bob Lord.

Top Three 1977 Draft Choices: Round 1 - Mike Butler DE, Kansas; Ezra Johnson DE, Morris Brown; Round 2 - Greg Koch, Ark.

LAST SEASON

Packers and Oilers did not play.

1976 Statistical Leaders

- Rushing Willard Harrell, 130 for 435 yards, 3.3 average, 56 long, 3 TD.
- Passing Lynn Dickey, 115 of 243 for 1465 yards, 7 TD, 14 interceptions.

Receiving - Ken Payne, 33 for 467 yards, 57t long, 4 TD.

Punting - David Beverly, 83 for 3074 yards, 60 long, 37.0 average.

Interceptions - Johnnie Gray, 4 for 101 yards, 67 long, 1 TD.

Punt Returns – Johnnie Gray, 37 for 307 yards, 8.3 average, 27 long, 0 TD.

Kickoff Returns – Mike C. McCoy, (Tied for 9th in NFL), 18 for 457 yards, 25.4 average, 65 long, 0 TD.

Scoring - Chester Marcol, 10-19 FG, 24-27 PAT, 54 points.

TRAVEL HEADQUARTERS Houston vs. Green Bay

First Meeting: Sunday, September 25 at Green Bay. The Oilers will headquarter at The Green Bay Port Plaza and the Oilers public relations representative will check in on Wednesday, September 21. Telephone number is (414) 432-4811.

MIAMI DOLPHINS

American Conference, Eastern Division

October 2, at The Orange

October 2, at The Orange Bowl - 12:00 P.M. CDT

330 Biscayne Boulevard, Suite 1100, Miami, Florida, 33132

President and Managing General Partner, Joseph Robbie

Head Coach and Vice President: Donald F. Shula

Public Relations Director: Bob Kearney

Office Phone: (305) 379-1851

The Orange Bowl

1976 Record: 6-8

Capacity: 75,449

- Coaching Staff: Don Shula (8th year, 15th overall), Bill Arnsparger, Tom Keane, John Sandusky, Mike Scarry, Howard Schnellenberger, Carl Taseff.
- Top Three 1977 Draft Choices: Round 1 A.J. Duhe DT Louisiana State; Round 2 - Bob Baumhower DR Alabama; Round 3 -Choice to Houston, Mike Watson DT Miami, Ohio, Choice from Chicago.

LAST SEASON

Site - The Astrodome

Winner - Miami, 10-6, in a pre-season game.

Attendance - 44,316

1976 Statistical Leaders

Rushing – Benny Malone, 186 for 797 yards, 4.3 average, 31 long, 4 TD.

Passing – Bob Griese (9th in NFL), 162 of 272 for 2097 yards, 11 TD, 12 interceptions.

Receiving - Nat Moore, 33 for 623 yards, 67t long, 4 TD.

Punting – Larry Seiple, 62 for 2366 yards, 56 long, 38.2 average. Interceptions – Ken Ellis, 2 for 40 yards, 40 long, 0 TD.

Punt Returns – Freddie Solomon, 13 for 205 yards, 15.9 average, 79t long, 1 TD.

Kickoff Returns – Duriel Harris (1st in NFL), 17 for 559 yards, 32.9 average, 69 long, 0 TD.

Scoring - Garo Yepremian, 16 for 23 FG, 29-31 PAT, 77 points.

TRAVEL HEADQUARTERS Houston vs. Miami

First Meeting: Sunday, October 2 at Miami. The Oilers will headquarter at The Marriott Airport and the Oilers public relations representative will check in on Wednesday, September 28. Telephone number is (305) 649-5000.

'ITTSBURGH STEELERS

American Conference, Central Division

October 9, at The Astrodome - 1:00 P.M. CDT October 23, at Three Rivers Stadium - 12:00 P.M. CDT

100 Stadium Circle, Pittsburgh, Pennsylvania, 15212

Chairman of the Board: Arthur J. Rooney

President: Daniel M. Rooney

Head Coach: Chuck Noll

Public Relations Director: Ed Kiely

Office Phone: (412) 323-1200

Three Rivers Stadium



Capacity: 50,350

- 1976 Record: 10-4 (Defeated Baltimore, 40-14, in the AFC divisional playoffs; lost to Oakland, 24-7, in the AFC Championship game).
- Coaching Staff: Chuck Noll (9th year), Bud Carson, Dick Hoak, Tom Moore, George Perles, Dan Radakovich, Lou Riecke, Paul Uram, Woody Widenhofer.
- Top Three 1977 Draft Choices: Round 1 Robin Cole LB New Mexico; Round 2 - Sidney Thornton RB Northwestern Louisiana; Round 3 - Tom Beasley DT Virginia Tech, Choice from New York Jets, Jim Smith WR Michigan.

LAST SEASON

Site – Three Rivers Stadium Winner – Pittsburgh, 32-16 Attendance – 47,947 Site – The Astrodome Winner – Pittsburgh, 21-0 Attendance – 44,743

976 Statistical Leaders

- Rushing Franco Harris (7th in NFL), 289 for 1128 yards, 3.9 average, 30 long, 14 TD; Rocky Bleier (9th in NFL), 220 for 1036 yards, 4.7 average, 28 long, 5 TD.
- Passing Terry Bradshaw, 92 of 192 for 1177 yards, 10 TD, 9 interceptions.
- Receiving Lynn Swann, 28 for 516 yards, 47 long, 3 TD.
- Punting Bobby Walden, 76 for 2982 yards, 58 long, 39.2 average.
- nterceptions Glen Edwards, (Tied for 5th in AFC), 6 for 95 yards, 55 long, 0 TD.
- Punt Returns Theo Bell (8th AFC), 39 for 390 yards, 10.0 average, 53 long, 0 TD.
- Kickoff Returns Jack Deloplaine, 17 for 385 yards, 22.6 average, 39 long, 0 TD.
- Scoring Franco Harris (Tied for 1st in NFL among non kickers), 14 TD (14 Rush), 84 points; Roy Gerela (8th in NFL among kickers), 14-26 FG, 40-43 PAT, 82 points.

TRAVEL HEADQUARTERS Houston vs. Pittsburgh

First Meeting: Sunday, October 9 at Houston. The Steelers will headquarter at The Marriott Astrodome and the Steelers public relations representative will check in on Wednesday, October 5. Telephone number is (713) 797-9000.

Second Meeting: Sunday, October 23 at Pittsburgh. The Oilers will headquarter at The Mariott and the Oilers public relations representative will check in on Wednesday, October 19. Telephone number is (412) 922-8400.

CLEVELAND BROWNS

American Conference, Central Division

October 16, at The Astrodome – 1:00 P.M. CDT December 11, at Cleveland Stadium – 12:00 P.M. CST

Tower B, Cleveland Stadium, Cleveland, Ohio, 44114

President: Arthur B. Modell

General Manager: Peter Hadhazy

Public Relations Director: Nate Wallack

Office Phone: (216) 696-5555

Cleveland Stadium

1976 Record: 9-5

Capacity: 80,233

Coaching Staff: Forrest Gregg (4th year), Raymond Berry, Walt Corey, Rod Humenuik, Billy Kinard, Dick Modzelewski, George Sefcik, Al Tabor.

Top Three 1977 Draft Choices: Round 1 - Robert Jackson LB Texas A&M; Round 2 - Tom Skladany P-K Ohio State; Round 3 - Choice to Buffalo.

LAST SEASON

Site - The Astrodome

Winner - Cleveland, 21-7

Attendance - 47,073

Site - Cleveland Stadium

Winner - Cleveland, 13-10

Attendance - 60,226

1976 Statistical Leaders

Rushing - Greg Pruitt (7th in AFC), 209 for 1000 yards, 4.8 average, 64 long, 4 TD.

Passing – Brian Sipe (6th in AFC), 178 of 312 for 2113 yards, 17 TD, 14 interceptions.

Receiving - Reggie Rucker (7th in AFC), 49 for 676 yards, 45 long, 8 TD.

Punting - Don Cockroft, 64 for 2487 yards, 51 long, 38.9 average.

Interceptions – Thom Darden (Tied for 6th in NFL), 7 for 73 yards, 21 long, 0 TD.

Punt Returns - Steve Holden, 31 for 205 yards, 6.6 average, 38 long, 0 TD.

Kickoff Returns – Steve Holden (7th in AFC), 19 for 461 yards, 24.3 average, 44 long, 0 TD.

Scoring - Don Cockroft, 15-28 FG, 27-30 PAT, 72 points.

TRAVEL HEADQUARTERS Houston vs. Cleveland

First Meeting: Sunday, October 16 at Houston. The Browns will headquarter at Stouffers Inn-Greenway Plaza and the Browns public relations representative will check in on Wednesday, October 12. Telephone number is (713) 629-1200.

Second Meeting: Sunday, December 11 at Cleveland. The Oilers will headquarter at The Marriott and the Oilers public relations representative will check in on Wednesday, December 7. Telephone number is (216) 252-5333.

CINCINNATI BENGALS

American Conference, Central Division

October 30, at Riverfront Stadium - 12:00 P.M. CST

December 18, at The Astrodome - 1:00 P.M. CST

200 Riverfront Stadium, Cincinnati, Ohio, 45202

President: John Sawyer

Vice President and General Manager: Paul E. Brown

Head Coach: Bill Johnson

Public Relations Director: Allan Heim

Office Phone: (513) 621-3550

Riverfront Stadium

1976 Record: 10-4



Capacity: 56,000

- Coaching Staff: Bill Johnson (2nd year), Mike McCormack, Boyd Dowler, Jack Donaldson, Howard Brinker, Chuck Studley, Charley Winner, Kim Wood.
- Top Three 1977 Draft Choices: Round 1 Eddie Edwards DT Miami, Choice from Buffalo, Wilson Whitley DT Houston, Choice from Philadelphia, Mike Cobb TE Michigan State; Round 2 - Pete Johnson RB Ohio State; Round 3 - Mike Voight RB North Carolina.

LAST SEASON

Site - The Astrodome

Winner - Cincinnati, 27-7

Attendance - 45,499

Site – Riverfront Stadium Winner – Cincinnati, 31-27 Attendance – 53,243

1976 Statistical Leaders

- Rushing Boobie Clark, 151 for 671 yards, 4.4 average, 24 long, 7 TD.
- Passing Ken Anderson, (7th in AFC), 179 of 338 for 2367 yards, 19 TD, 14 interceptions.

Receiving - Isaac Curtis, 41 for 766 yards, 85t long, 6 TD.

Punting - Pat McInally, 76 for 2999, 61 long, 39.5 average.

- Interceptions Ken Riley (2nd in NFL), 9 for 141 yards, 53t long, 1 TD.
- Punt Returns Willie Shelby, 21 for 162 yards, 7.7 average, 30 long, 0 TD.
- Kickoff Returns Willie Shelby (Tied for 9th in NFL), 30 for 761, 25.4 average, 97t long, 1 TD.
- Scoring Chris Bahr, (Tied for 9th in NFL among kickers), 14-27 FG, 39-42 PAT, 81 points.

TRAVEL HEADQUARTERS Houston vs. Cincinnati

First Meeting: Sunday, October 30 at Cincinnati. The Oilers will headquarter at Souffers Towers and the Oilers public relations representative will check in on Wednesday, October 26. Telephone number is (513) 721-8600.

Second Meeting: Sunday, December 18 at Houston. The Bengals will headquarter at The Marriott Astrodome and the Bengals public relations representative will check in on Wednesday, December 14. Telephone number is (713) 797-9000.

SEATTLE SEAHAWKS

National Conference, Western Division

November 20, at The Kingdome - 3:00 P.M. CST

5305 Lake Washington Boulevard, Kirkland, Washington, 9803

Managing General Partner: Herman Sarkowsky

General Manager: John Thompson

Head Coach: Jack Patera

Public Relations Director: Don Andersen

Office Phone: (206) 827-9777

The Kingdome

1976 Record: 2-12



Capacity: 64,75

- Coaching Staff: Jack Patera (2nd year), Bob Hollway, Earl Leggett Andy MacDonald, Jerry Rhome, Sam Boghosian, Larry Pec catiello.
- Top Three 1977 Draft Choices: Round 1 Choice to Dallas, Stev August OG Tulsa, Choice from San Diego via Dallas; Round 2 Tom Lynch OT Boston College, Choice from Buffalo vi Dallas; Choice to Los Angeles, Terry Beeson LB Kansas, Choic from San Diego via Dallas, Pete Cronan DE Oregon State Choice from Los Angeles; Round 3 - Dennis Boyd DE Oregon State.

LAST SEASON

Seattle and Houston did not play.

1976 Statistical Leaders

- Rushing Sherman Smith, 119 for 537 yards, 4.5 average, 53 long, 4 TD.
- Passing Jim Zorn, 208 of 439 for 2571 yards, 12 TD, 27 intercep tions.
- Receiving Steve Largent (6th in NFL), 54 for 705 yards, 45 long 4 TD.

Punting - Rick Engles, 80 for 3087 yards, 55 long, 38.3 average

Interceptions - Dave Brown, 4 for 70 yards, 33 long, 0 TD.

Punt Returns – Lyle Blackwood, 19 for 132 yards, 6.9 average 26 long, 0 TD.

Kickoff Returns – Oliver Ross, 30 for 655 yards, 21.8 average 45 long, 0 TD.

Scoring - John Leypoldt, 8-15 FG, 22-25 PAT, 46 points.

TRAVEL HEADQUARTERS Houston vs. Seattle

First Meeting: Sunday, November 20 at Seattle. The Oilers will headquarter at The Washington Plaza and the Oilers public relations representative will check in on Wednesday, November 16. Telephone number is (206) 624-7400.

KANSAS CITY CHIEFS

American Conference, Western Division

November 27, at The Astrodome - 1:00 P.M. CST

One Arrowhead Drive, Kansas City, Missouri, 64129

Chairman of the Board: Lamar Hunt

General Manager: Jim Schaaf

Head Coach: Paul Wiggin

Public Relations Director: Bob Sprenger

Office Phone: (816) 924-9300

Arrowhead Stadium

1976 Record: 5-9



Capacity: 78,000

- Coaching Staff: Paul Wiggin (3rd year), Chet Franklin, Tom Bettis, Tom Pratt, Joe Spencer, Bob Schnelker, Jack Christiansen, Steve Ortmayer.
- Fop Three 1977 Draft Choices: Round 1 Gary Green DB Baylor, Round 2 - Tony Reed RB Colorado; Round 3 - Thomas Howard LB Texas Tech.

LAST SEASON

Site - Arrowhead Stadium

Winner - Kansas City 9-3 OT (Pre-Season)

Attendance - 32,083

1976 Statistical Leaders

Rushing — MacArthur Lane, 162 for 542 yards, 3.3 average, 20 long, 5 TD.

Passing — Mike Livingston (10th in NFL), 189 of 338 for 2682 yards, 12 TD, 13 interceptions.

Receiving – Mac Arthur Lane (1st in NFL), 66 for 686 yards, 44 long, 1 TD.

Punting – Jerrel Wilson (3rd in NFL), 65 for 2,729 yards, 62 long, 42.0 average.

Interceptions - Kerry Reardon, 5 for 26 yards, 22 long, 0 TD.

Punt Returns – Larry Brunson (5th in NFL) 31 for 387 yards, 12.5 average, 48 long, 0 TD.

Kickoff Returns – Lawrence Williams (5th in NFL), 25 for 688 yards, 27.5 average, 64 long, 0 TD.

Scoring – Jan Stenerud (4th in NFL among kickers), 21-38 FG, 27-33 PAT, 90 points.

TRAVEL HEADQUARTERS Houston vs. Kansas City

First Meeting: Sunday, November 27 at Houston. The Chiefs will headquarter at The Marriott - West Loop and the Chiefs public relations representative will check in on Wednesday, November 23. Telephone number is (713) 960-0111.

DENVER BRONCOS

American Conference, Western Division

December 4, at The Astrodome - 1:00 P.M. CST

5700 Logan Street, Denver, Colorado, 80216

- Chairman of the Board: Gerald H. Phillips
- General Manager: Fred Gehrke

Head Coach: Robert "Red" Miller

Public Relations Director: Bob Peck

Office Phone: (303) 623-8778

Mile High Stadium

1976 Record: 9-5



Capacity: 75,087

- Coaching Staff: Red Miller (1st year), Joe Collier, Stan Jones, Myrel Moore, Bob Gambold, Paul Roach, Ken Gray, Fran Polsfoot, Babe Parilli, Marv Braden.
- Top Three 1977 Draft Choices: Round 1 Steve Schindler OG Boston College; Round 2 - Rob Lytle RB Michigan; Round 3 - Choice to Green Bay.

LAST SEASON

Site - The Astrodome

Winner - Houston, 17-3

Attendance - 51,041 SRO

1976 Statistical Leaders

- Rushing Otis Armstrong (6th in AFC), 247 for 1008 yards, 4.1 average, 31 long, 5 TD.
- Passing Steve Ramsey, 128 of 270 for 1931 yards, 11 TD, 13 interceptions.

Receiving - Otis Armstrong, 39 for 457 yards, 36t long, 1 TD.

Punting - Norris Weese, 52 for 1852 yards, 55 long, 35.6 average.

- Interceptions Tom Jackson (Tied for 6th in NFL), 7 for 136 yards, 46t long, 1 TD.
- Punt Returns Rick Upchurch (1st in NFL), 39 for 536 yards, 13.7 average, 92t long, 4 TD.
- Kickoff Returns Lonnie Perrin (4th in NFL), 14 for 391 yards, 27.9 average, 43 long, 0 TD.
- Scoring Jim Turner (Tied for 9th in NFL among kickers), 15-21 FG, 36-39 PAT, 81 points.

TRAVEL HEADQUARTERS Houston vs. Denver Broncos

First Meeting: Sunday, December 4 at Houston. The Broncos will headquarter at The Marriott and the Broncos public relations representative will check in on Wednesday, November 30. Telephone number is (713) 797-9000.

REVIEW OF OILERS 1976 SEASON

HOUSTON 20, TAMPA BAY O September 12 at THE ASTRODOME

The combination of a strong defensive attack coupled with a well balanced offensive output produced a 20-0 Houston shutout over Tampa Bay. The Bucs were limited to 108 total yards, 49 rushing and 59 passing, and eight first downs. C.L. Whittington's two pass interceptions spearheaded the defensive attack which completely stymied the Bucs offensive endeavors. Curley Culp registered two QB sacks, overall the Oilers had five and harassed the Tampa Bay passers into an arretic 9, 62 (26 conformation 20 conform passers into an erratic 9 of 26 performance. Ronnie Coleman, after missing the last three pre-season outings, rushed for 142 yards and made four receptions for 35. Dan Pastorini connected on 17 or 29 for 197 yards and two touchdowns. Pastorini's prime targets were Ken Burrough and Billy Johnson, five catches each. Burrough and Fred Willis were the recipients of Pastorini's scoring tosses. Skip Butler accounted for the other Oiler points hitting on 2 of 3 field goals.

Score by Periods

Tampa Bay	0	0	0	0 - 0
Houston	0	7	3	10 - 20

Scoring

Houston -Willis, 13 pass from Pastorini (Butler kick). Houston-Butler, FG 33. Houston-Burrough, 42 pass from Pastorini (Butler kick). Houston-Butler, FG 44.

Team Statistics

	Tampa Bay	Houston
First Downs	. 8	21
Rushing Yardage	27-49	42-190
Passing Yardage	59	182
Return Yardage	35	144
Passes	9-26-2	21-29-1
Punts	11-42.4	5-39.8
Fumbles-Lost	0-0	3-3
Yards Penalized	9-80	8-60
Attendance-42,228	No Shows-1,683	

INDIVIDUAL STATISTICS

Rushing

Tampa Bay-E. Johnson, 5 for 15 yards; Davis, 3 for 14; Carter, 12 for 7; DuBose, 3 for 5; Kendrick, 1 for 3; Spurrier, 1 for 3; Dickinson; 2 for 2.

Houston-Coleman, 25 for 142 yards; Willis, 8 for 30; Dawkins, 4 for 11; Hardeman, 3 for 3; Baker, 1 for 2; Pastorini, 1 for 2.

Passing

Tampa Bay-Spurrier, 8 of 21 for 90 yards (two intercepted);

Dickinson, 1 of 5 for 15. Houston-Pastorini, 17 of 27 for 194 yards (one intercepted); Hadl, 2 of 2 for 11.

Receiving

Tampa Bay-McKay, 3 for 49 yards; DuBose 2 for 21; Moore, 2 for 21; E. Johnson, 2 for 14.

Houston-Burrough, 5 for 92 yards; B. Johnson, 5 for 41; Coleman, 4 for 35; Willis 1 for 13; Sawyer, 1 for 12; Alston, 1 for 7; Baker, 1 for 6; Hardeman, 1 for -1.



HOUSTON 13, BUFFALO BILLS 3 September 19 at Rich Stadium

For the second straight week the Houston defense turned in tremendous effort and the Oilers registered their second consecutiv win of the season defeating the Buffalo Bills 13-3. O.J. Simpson wi limited to a scant 38 yards rushing while the Bills passers wei badgered and harassed all afternoon by the Oilers merciless defense Skip Butler kicked a career record 54-yard field goal early in th second quarter to give Houston a 3-0 advantage. Benny Ricard split the uprights from 27 yards to tie the score at 3-3 at the hal After a scoreless third period, Dan Pastorini engineered a nine pla 32-yard drive culminated by a 28-yard Butler field goal reestablisl ing the Oilers scoreboard advantage at 6-3. A few minutes late Elvin Bethea hit Buffalo passer Gary Marangi who coughed up th ball and Curley Culp recovered for the Oilers at the Bills 19. On th ensuing play Don Hardeman scampered into the end zone securir the victory. Fred Willis was the games top rusher with 96 yard Ronnie Coleman had 74 before retiring to the sidelines with a knei injury mid-way in the final quarter.

Score by Periods

Houston	0	3	0	10 - 1
Buffalo	0	3	0	0 -

Scoring

Houston-Butler, FG 54. Buffalo-Ricardo, FG 27. Houston-Butler, FG 28. Houston-Hardeman, 19 run (Butler kick).

Team Statistics

	Buffalo	Housto
First Downs	13	1
Rushing Yardage	33-89	39-20
Passing Yardage	79	5
Return Yardage	112	9
Passes	11-30-0	9-24
Punts	9-42.7	9-36
Fumbles-Lost	3-2	2
Yards Penalizied.	7-58	8-5
Attendance-61,364	No Shows-2,313	
Attendance-61,364	No Shows-2,313	

INDIVIDUAL STATISTICS

Rushing

 Houston-Willis, 16 for 96 yards; Coleman, 16 for 74; Hardeman, for 21; Pastorini, 2 for 14; Dawkins, 2 for 5; B. Johnson, 1 for Buffalo-Simpson, 16 for 38 yards: Powell, 9 for 32; Washington, for 9; Ferguson, 3 for 6; Marangi, 1 for 4; Hooks, 1 for

Passing

Houston-Pastorini, 9 of 24 for 80 yards (one intercepted Buffalo-Ferguson, 9 of 24 for 90 yards; Marangi, 2 of 6 for 2

Receiving

Houston-Alston, 1 for 29 yards; Willis, 3 for 23; Burrough, 3 for 20; B. Johnson, 2 for 8.
Buffalo-Seymour, 3 for 38 yards; Chandler, 3 for 34; Simpson 3 for 25; Hooks, 1 for 8; Powell, 1 for 6.



OAKLAND 14, HOUSTON 13 September 26 at THE ASTRODOME

The Houston Oilers suffered their initial loss of the season when hey dropped a heart-thumping 14-13 decision to the eventual uper Bowl Champion Oakland Raiders before a standing-roomnly crowd in the Astrodome. Once again the Oiler defense turned n a superb effort. The Raiders, in their two previous outings had massed nearly 900 total yards and 53 first downs. Against Houston hey scrapped and battled every inch of their way for 234 yards nd 13 first downs. Reserve QB Mike Rae, a former Canadian .eaguer, guided the Oakland offense with a pin-point passing exhibi-ion that produced 13 completitions in 22 attempts for 170 yards nd two touchdowns, despite being sacked five times (three by Elvin sethea). Skip Butlers two first quarter field goals, 22 and 40 yards, relevant to an active 6.0 lead before Rae found Cliff Branch taked Houston to an early 6-0 lead before Rae found Cliff Branch with his first scoring toss. Early in the final period Rae teamed with Franch again for the deciding score. Holding a 14-6 advantage, the Raiders seemed well on their way to victory. But Dan Pastorini allied the Oilers, engineering an eight play 75 yard scoring drive hat narrowed the gap to 14-13. Houston had two earlier drives all when the Oakland defense held in fourth and goal situations. Butler attempted a 55 yard FG with three seconds remaining in the ame that failed.

Score by Periods

Dakland	0	7	0	7 -14
Jouston	6	0	0	7 -13

Scoring

Houston-Butler, FG 22. Houston-Butler, FG 40. Dakland-Branch, 9 pass from Rae (Steinfort kick). Dakland-Branch, 33 pass from Rae (Stienfort kick). Houston-Alston, 4 pass from Pastorini (Butler kick).

Team Statistics

and a set	Oakland	Houston
First Downs	13	17
Rushing Yardage	36-106	32-79
Passing Yardage	128	187
Return Yardage	47	33
Passes	13-22-1	16-36-1
Punts	9-41.2	6-37.8
Fumbles-Lost	1-0	0-0
Yards Penalized	6-68	2-15
Attendance-45.426	No Shows-3.088	3

INDIVIDUAL STATISTICS

Rushing

Dakland - van Eeghen, 19 for 55 yards; Banaszak, 10 for 22; Jennings, 4 for 14; Kunz; 1 for 7; Rae, 1 for 5; Bankston, 1 for 5. Houston-Hardeman, 8 for 40 yards; Willis, 13 for 33; Pastorini, 3 for 3; Dawkins, 8 for 3.

Passing

Dakland-Rae, 13 of 22 for 170 yards (one interception). Houston-Pastorini, 16 of 36 for 216 yards (one interception).

Receiving

Dakland-Branch, 3 for 68 yards; Banaszak, 6 for 43; Siani, 2 for 29; Casper, 1 for 15; Van Eeghen, 1 for 15.
Houston-Willis, 5 for 81 yards; Burrough, 2 for 48; Sawyer, 2 for 40; Dawkins, 2 for 18; B. Johnson, 3 for 16; Alston, 2 for 13.

HOUSTON 31, NEW ORLEANS 26 **October 3 at THE LOUISIANA SUPERDOME**

The Houston Oilers exploded for 21 third quarter points and we on the whip the New Orleans Saints 31-26. The contest was son what marred by a fourth period melee which saw one Oiler and to Saints ejected from the game. Ronnie Coleman returned Houstons lineup and rushed 13 times for 61 years, caught four pa es and scored two touchdowns. At the half Houston was up 10 but Rich Szaro's third field goal reduced that advantage to o point before the Oilers exploded for three straight TD's. The fi was set up by a 46-yard Billy Johnson punt return, two plays lai Johnson was on the receiving end of a nine-yard Dan Pastorini T toss. Then C.L. Whittington picked off Bobby Scott's attempt pass and returned it ten yards to the Houston 47, four plays lai Coleman bolted into the end zone from the 22 and padded t Oiler lead to 24-9. Whittington reappeared on the Saints ne possession. He scooped up a fumble on the Oiler four-yard line a returned it for a 96-yard score. Down 31-9, New Orleans rallied f 17 points in the final stanza before bowing to the Oilers. Johns what marred by a fourth period melee which saw one Oiler and the 17 points in the final stanza before bowing to the Oilers. Johns returned three punts for 65 yards and three kickoffs for 60.

Score by Periods

Houston	7	3	21	0 -
New Orleans	0	6	3	17 -

Scoring

Houston-Coleman, 5 pass from Pastorini (Butler kick). New Orleans-Szaro, FG 20. Houston-Butler, FG 31. New Orleans-Szaro, FG 26. New Orleans-Szaro, FG 43. Houston-B. Johnson, 9 pass from Pastorini (Butler kick). Houston-Coleman, 22 run (Butler kick). Houston – Whittington, 96 fumble return (Butler kick). New Orleans–T. Owens, 60 pass from Scott (Szaro kick). New Orleans–Szaro, FG 26.

New Orleans-Childs, 4 pass from Douglas (Szaro kick).

Team Statistics

	New Orleans	Houst
First Downs	22	
Rushing Yardage	32-105	24-
Passing Yardage	270	1
Return Yardage	346	2
Passes.	22-44-1	18-29
Punts	8-38.3	10-40
Fumbles-Lost	3-2	1
Yards Penalized	8-65	9-
Attendance-56,561	No Shows-4,5	99

INDIVIDUAL STATISTICS

Rushing

Houston-Coleman, 13 for 61 yards; Willis, 9 for 33; Hadl, 2 for Dawkins, 1 for -3.

New Orleans-Strachan, 9 for 31 yards; Douglas, 2 for 30; Galbreat 9 for 23; Muncie, 6 for 18; Burton, 1 for 3; Scott, 4 for Maxson, 1 for 0.

Passing

Houston-Pastorini, 16 of 27 for 183 yards (one intercepte Hadl, 2 of 2 for 11. New Orleans-Scott, 17 of 34 for 228 yards (one intercepte

Douglas, 5 of 10 for 63.

Receiving

Houston-Burrough, 5 for 99 yards; Willis, 4 for 42; B. Johnson

4 for 35; Coleman, 4 for 12; Alston, 1 for 6. New Orleans-Galbreath, 7 for 67 yards; Herrmann, 5 for 78; Owens, 3 for 91; Thaxton, 2 for 25; Seal, 2 for 20; Munc 1 for 6; Childs, 1 for 4; Strachan, 1 for 0.

HOUSTON 17, DENVER 3 October 10 at THE ASTRODOME

"We had an excellent game and I think offensively and defensively we played our best game of the year. We didn't make any turnovers and if you don't beat yourself, you will win a lot of games". Thats how Oiler coach Bum Phillips summed up Houstons 17-3 corraling of the Denver Broncos. Denver scored first but Houston scored more as the AFC's leading defense took charge and, aided by some excellent special teams play, thwarted the Broncos in every phase of the game. Six Bronco drives began inside their own twenty, the Denver passers were sacked six times (three by Curley Culp) while completing only 6 of 23 for 88 yards and in the second half they were limited to a mere 11 yards total offense and one first down. Dan Pastorini had one of the finest outings of his career completing 24 of 40 for 217 yards. Pastorini also displayed a superb punting game angling three out of bounds inside the 20. Ken Burrough made five receptions for 107 yards, Ronnie Coleman and Billy Johnson each caught five but Fred Willis took high honors with six. Willis was also the top rusher in the game, 15 for 57.

Score	hv	Periods	

Denver	3	0	0	0 -3
Houston	0	7	3	7 -17

Scoring

Denver-Turner, FG 31. Houston-Willis, 14 run (Butler kick). Houston-Butler, FG 18. Houston-Coleman, 10 run (Butler kick).

Team Statistics

	Denver	Houston
First Downs	8	18
Rushing yardage	26-87	31-95
Passing Yardage	67	217
Return Yardage	26	54
Passes	6-23-1	24-40-0
Punts	10-47.3	7-35.0
Fumbles-Lost	0-0	0-0
Yards Penalized	2-10	6-40
Attendance-51,041	No Shows-3,113	

INDIVIDUAL STATISTICS

Rushing

Denver-Armstrong, 12 for 47 yards; Keyworth, 13 for 43; Dolbin, 1 for -3.

Houston-Willis, 15 for 57 yards; Pastorini, 2 for 12; Taylor, 2 for 12; Coleman, 10 for 11; Dawkins, 1 for 7; B. Johnson, 1 for -4.

Passing

Denver-Ramsey, 5 of 9 for 88 yards; Weese 1 of 4 for 7 (one intercepted).

Houston-Pastorini, 24 or 40 for 218 yards.

Receiving

Denver-Upchurch, 1 for 41 yards; Moses, 1 for 21; Armstrong, 2 for 20; Keyworth, 2 for 13.

Houston-Burrough, 5 for 107 yards; B. Johnson, 5 for 38; Willis, 6 for 34; Coleman, 5 for 23; Alston, 2 for 8: Sawyer, 1 for 7.



SAN DIEGO 30, HOUSTON 27 October 17 at San Diego Stadium

Discriminated by injuries to four key defensive starters, the Housto Oilers were victimized 30-27 by the San Diego Chargers. Safeti Mike Weger and C.L. Whittington and defensive end Tody Smit all hurt in the Denver game, did not play against the Chargers. Lin backer Ted Washington was injured early in the first period; Duar Benson, Washingtons replacement had been injured on the openin kickoff. Charger quarterback Dan Fouts took quick advantage the situation. Relying primarily on sweeps Fouts the directed a groun attack that produced 233 yards and two touchdowns (the fir allowed by the Oilers this season) and ravaged the revanpe Houston secondary completing 19 of 25 for 279 yards and tw TD's. The Oilers took an early 3-0 lead when Elvin Bethea made h first of four sacks forcing a Fouts fumble, seven plays later Sk Butler converted a 31-yard field goal. Butler connected for anoth three pointer, 36-yards, in the second quarter but a 13-yard Fou to Dwight McDonald scoring strike gave the Chargers a 7-6 halftin edge. San Diego opened the third stanza with a 13 play 52-ya drive culminated by a 30-yard FG. On their next possession F Matthews thundered 42-yards for a TD that furthered the Charger lead to 17-6. Two plays later Dan Pastorini teamed with K Burrough on a 54-yard scoring connection reducing the San Die Burrougn on a 54-yard scoring connection reducing the sam Die advantage to 17-13. On the fourth periods second play from scrii mage Fouts hit Charlie Joiner with an 81-yard TD pass. Pastori then rallied the Oilers with two scoring aerials, 67 yards to Burrouy and 32 to Billy Johnson, and Houston forged ahead 27-24. B Fouts continued to exploit Houstons patched up defense an engineered a 60 yard drive capped with a one-yard plunge 1 Matthews for the winning to touchdown Matthews for the winning touchdown.

S	core by P	eriods		
Houston	3	3	7	14 -
San Diego	0	7	10	13 -
And a state of the				

Scoring

Houston - Butler, FG 31.

San Diego – McDonald, 13 pass from Fouts (Wersching kick Houston – Butler, FG 36. San Diego – Wersching, FG 30. San Diego – Matthews, 42 run (Wersching kick). Houston – Burrough, 54 pass from Pastorini (Butler kick).

Houston – Joiner, 81 pass from Fosts (Wersching kick). Houston – Burrough, 67 pass from Pastorini (Butler kick). Houston – B. Johnson, 32 pass from Pastorini (Butler kick). San Diego – Matthews, 1 run (kick failed).

Т	ear	n	S	tai	tist	ic
		-				

San Diego	Houst
24	1
42-223	23-5
250	32
155	11
. 19-25-0	25-39
3-32.7	3-36
4-2	1
6-55	9-8
327 No Shows 1,762	
	24 42-223 250 155 . 19-25-0

INDIVIDUAL STATISTICS

Rushing

Houston-Coleman, 11 for 28 yards; Willis, 10 for 20; Pastorin 2 for 3.

San Diego-Scarber, 17 for 78 yards; Young, 15 for 73; Matthew 6 for 59; Hoopes, 1 for 10; Morris, 1 for 3; Fouts, 2 for

Passing Houston-Pastorini, 25 for 39 for 329 yards (one intercepted San Diego-Fouts, 19 of 25 for 279 yards (two intercepted).

Receiving

Houston – Burrough, 6 for 63 yards; Coleman, 5 for 49; Alsto 3 for 22; B. Johnson, 4 for 12; Hardeman, 1 for 11; Sawya 1 for 11; Willis, 1 for 2.
 San Diego–Joiner, 2 for 106 yards; Young, 5 for 55; Curran, 4 f 49; Matthews, 2 for 22; Scarber, 3 for 21; Dorsey, 1 for 1

McDonald, 1 for 13; Morris, 1 for 0.

CINCINNATI 27, HOUSTON 7 October 24 at THE ASTRODOME

In their showdown for the lead in the AFC's tough Central Division. the Houston Oilers suffered a complete breakdown and were trampled 27-7 by the Cincinnati Bengals before a standing-room-"We played terrible," coach Bum Phillips said. "Offense, defense, special teams. Everything. When you break down like we did today, you're gonna get beat badly." The Oilers gave the Bengals a fumble, an interception, two long punt returns and some badly timed offensive penalties. Cincinnati's initial score was set up by a Ken Riley interception and eight yard return to the Oilers ten yard line. Two plays later Ken Anderson found Isaac Curtis in the end zone with a seven yard toss. Next, Bengal punt returner Willie Shelby broke a 30-yard return to the Houston 23. When the Oiler defense toughened, Cincinnati settled for a 34-yard Chris Bahr field goal and a 10-0 first quarter lead. In the second period The Bengals the mounted an 11 play 80-yard scoring drive, reserve QB John Reaves drilled Bruce Coslet with a 14-yard TD strike. Another Shelby punt return, 27 yards, produced a 28-yard Bahr FG. Down 20-0 at the half, this was the first time in 31 outings that Houston had been out of a game at intermission. At the start of the second half, the Oiler offense seemed to get untracked. On their first possession they drove 58 yards to a fourth-and-goal at the Bengal one-yard line but Dan Pastorini, under a fierce Bengal rush, over threw Elbert Drungo. Another scoring opportunity was lost on Houstons next possession when Bob Brown stripped Pastorini of the ball and Coy Bacon scooped it up and started what would eventually be an 80-yard TD return. Mack Alston caught Bacon from behind. As he fell, Broom Levender to Making Manual and the started was a started with the started behavior of the started was been been behind. Bacon lateraled to Melvin Morgan who covered the final 32 yards. Ronnie Coleman scored Houstons only points when he returned a punt 69 yards.

	Score by Pe	riods			
Cincinnati	10	10	7	0	-27
Houston		0	0	7	-7

Scoring

Cincinnati – Curtis, 7 pass from Anderson (Bahr kick). Cincinnati – Bahr, FG 34. Cincinnati – Coslet, 14 pass from Reaves (Bahr kick). Cincinnati – Bahr, FG 28. Cincinnati – Morgan, 80-yard fumble return (Bahr kick). Houston – Coleman, 69-yard punt return (Butler kick).

Team Statistics

	Cincinnati	Houston
First Downs	18	12
Rushing Yardage	40-162	9-28
Passing Yardage	154	120
Return Yardage	157	69
Passes	15-24-0	21-41-3
Punts	6-37.0	7-47.7
Fumbles-Lost	3-1	1-1
Yards Penalized	9-82	7-50
Attendance 50	,968 No Shows 5,469	

INDIVIDUAL STATISTICS

Rushing

Cincinnati – Clark, 11 for 60 yards; Davis, 6 for 39; Fritts, 5 for 22; Griffin, 10 for 21; Elliott, 7 for 18; Anderson, I for 2. Houston – Hardeman, 2 for 14 yards; Willis, 4 for 13; Coleman, 3 for 1.

Passing

Cincinnati - Anderson, 13 of 20 for 148 yards; Reaves, 2 of 4 for 27.

Houston -Pastorini, 21 of 41 for 170 yards (three intercepted).

Receiving

Cincinnati – Curtis, 4 for 62 yards; Elliott, 3 for 34; Brooks, 3 for 23; Coslet, 1 for 14; Fritts, 1 for 13; Clark, 1 for 11; Davis, 1 for 11; Griffin, 1 for 7.

Houston - Burrough, 6 for 63 yards; Coleman, 5 for 49; Alston, 3 for 22; B. Johnson, 4 for 12; Hardeman, 1 for 11; Sawyer, 1 1 for 11; Willis, 1 for 2.

BALTIMORE 38, HOUSTON 14 November 1 at Memorial Stadium

Embarrassed 38-14 by the Baltimore Colts in front of a Memoria Embarrassed 38-14 by the Baltimore Colts in front of a Memoria Stadium sell-out crowd and a National Television audience, th Houston Oilers dropped their third straight. "They are the best team we have played this year," praised Oiler coach Bum Phillip "I was very impressed with the balance of their attack. They are equally as good running as they are passing. We are good defensive ly, but we have people hurt and when you have people hurt, we you're not the same team. We got down with mistakes that cost u dearly, but don't take anything away from those people." Th Oilers turned the ball over three times in the first half and the Colt streaked to a 21-0 half time advantage. In the first two quarter streaked to a 21-0 half time advantage. In the first two quarters Houston was limited to two first downs, 54 total yards, lost tw fumbles and was intercepted once. Baltimore, spearheaded b Lydell Mitchells 107 yards rushing, amassed 254 total yards, an 16 first downs. Bert Jones completed 14 of 20. The Colts continue their overall dominance in the second half and built to a 31-0 lea before the Oilers found the end zone. Dan Pastorini teamed wit Ken Burrough on a 53-yard TD pass and Joe Dawkins bulled across the scoring stripe from the two. Pastorini, harassed mercilessly b the Sack Pack, hit on 10 of 22 for 160 yards and saw eight of hi attempts dropped. The Houston passers were sacked six times

Score by Periods

Houston	0	0	0	14-1
Baltimore	7	14	3	14-3

Scoring

Baltimore-Leaks, 4 run (Linhart kick). Baltimore-McCauley, 1 run (Linhart kick). Baltimore-Leaks, 1 run (Linhart kick). Baltimore-Linhart, FG 25.

Baltimore–McCauley, 1 run (Linhart kick). Houston–Burrough, 53 pass from Pastorini (Butler kick). Houston–Dawkins, 2 run (Butler kick). Baltimore–R. Lee, 69 run (Linhart kick).

Team Statistics

	Baltimore	Housto
First Downs	25	1
Rushing Yardage	53-268	14-1
Passing Yaroage	190	10
Return Yardage	85	13
Passes.	19-30-0	11-30-
Punts	5-36.6	7-35.
Fumbles-Lost	3-1	3-
Yards Penalized	8-114	4-3
Attendance-60,020	No Shows-0	

INDIVIDUAL STATISTICS

Rushing

Houston-Coleman, 7 for 68 yards; Hardeman, 5 for 11; Dawkin 1 for 2; Taylor, 1 for 2.
Baltimore-Mitchell, 28 for 136 yards; R. Lee, 10 for 93; Leak 6 for 18; McCauley, 5 for 15; Jones, 3 for 6; Troup, 1 for 0

Passing

Houston-Pastorini, 10 of 22 for 160 yards; Hadl, 1 of 8 for 10 Coleman, 0 of 1 (one intercepted). Baltimore-Jones, 19 of 28 for 197 yards; Troup, 0 of 2.

Receiving

Houston-Sawyer, 2 for 63 yards; Burrough, 2 for 62; Alston 1 for 27; Stemrick, 1 for 10; Coleman, 3 for 5; Hardeman 2 for 3.

Baltimore-Chester, 2 for 47 yards; Mitchell, 7 for 46; Dought 3 for 42; Carr, 3 for 38; McCauley, 3 for 17; Leaks, 1 for

CLEVELAND 21, HOUSTON 7 November 7 at THE ASTRODOME

leveland extended the Houston losing streak to four and sent the bilers into the basement of the AFC's Central Division, fatally imming any remaining playoff hopes, when the Browns posted a 1-7 victory over the Oilers. "It seems like lately every week it is omething different," said coach Bum Phillips. "We manage to help he other team. Its a different thing every week. One week we can't atch the ball, and then the next week we catch it and then can't ang onto it. If it was something we could correct, we would have orrected it three weeks ago. Its like a cancer, it just breaks out in ifferent places." On the games third scrimmage play Dan Pastorini ad the ball knocked from his grip, the ball rolled into the Houston nd zone where Elbert Drungo reclaimed it for the Oilers. The rowns got two points but Pastorini was finished for the day, mediate x-rays revealed that he had suffered a cracked rib. The frowns further capitalized on the safety when, six plays after the nsuing free kick, Don Cockroft booted a 30-yard FG. Cockroft it another three-pointer, 40-yards, four minutes into the second uarter after the Oilers stopped a 56-yard 15-play drive at the louston 13. The Oiler defense limited the Browns to 76 yards nd four first downs in the first half and narrowed the gap to oneoint, 8-7, when reserve QB John Hadl drilled Ronnie Coleman with seven-yard scoring strike. Houston turned the ball over on each of heir three fourth quarter possessions, one interception and two umbles, and Cleveland took full advantage of the Oiler miscues a securing their victory.

37	0	13 - 21 0 -7
	3 7	$ \begin{array}{ccc} 3 & 0 \\ 7 & 0 \end{array} $

Scoring

leveland-Safety, fumble recovered in end zone.

Salety, fumble recovered in end zone.
'leveland-Cockroft, FG 30.
'leveland-Cockroft, FG 40.
Iouston-Coleman, 7 pass from Hadl (Butler kick).
'leveland-Darden, 10 pass from G. Pruitt (Cockroft kick failed).
'leveland-Roan, 23 pass from Sipe (Cockroft kick).

Team Statistics

and second	Cleveland	Houston
irst Downs	13	11
Rushing Yardage	44-200	31-125
assing Yardage	62	63
Return Yardage	43	29
asses	9-19-0	13-21-1
unts	6-45.2	6-34.7
umbles-Lost	2-1	4-2
ards Penalized	5-40	4-30
Attendance-47,073	No Shows-7,245	

INDIVIDUAL STATISTICS

Rushing

Cleveland-G. Pruit, 18 for 79 yards; Poole, 10 for 76; Miller, 8 for 29; M. Pruit, 7 for 14; Duncan, 1 for 2. *Jouston*-Coleman, 12 for 70 yards; Hardeman, 12 for 25; Burrough, 1 for 12; Hadl, 2 for 8; B. Johnson, 1 for 5; Dawkins, 2 for 3; Willis, 1 for 2.

Passing

Cleveland-Phipps, 7 of 17 for 35 yards; Sipe, 1 of 1 for 23; G. Pruitt, 1 of 1 for 10.

Houston-Hadl, 12 of 20 for 106 yards (one intercepted); Pastorini, 1 of 1 for -4-

Receiving

Cleveland-Roan, 1 for 23 yards; Warfield, 1 for 20; Duncan, 1 for 10; Rucker, 2 for 9; Miller, 2 for 9; G. Pruitt, 2 for -3. Houston-Burrough, 3 for 24 yards; Coleman, 3 for 24; Alston, 2 for 23; Sawyer, 1 for 11; Hardeman, 2 for 10; Thomas, 2 for 10.

CINCINNATI 31, HOUSTON 27 November 14 at Riverfront Stadium

With slightly under one minute remaining in the contest, th Houston Oilers held a tenacious three-point lead over the Cincinnat Bengals when Ken Anderson, escaping a fierce fourth-down pas-rush, hit Issac Curtis with a BOMB. The bomb covered 47 yards an rush, hit Issac Curtis with a BOMB. The bomb covered 47 yards an capped a four-touchdown comeback by the Bengals who escape with a 31-26 victory. "He (Anderson) knew where to go," stated dejected Bum Phillips after the game, "and how to get there. W had the perfect defense called. We had Issac double teamed, but h made an excellent catch and an excellent run." John Hadl, startin in place of the injured Dan Pastorini, responded with a command ing, brilliant performance and came within seconds of directing th major NEL unset of the wear Hadl choreographed tha 13 roin major NFL upset of the year. Hadl choreographed the 13-poin underdog Oilers to a 13-3 halftime lead and a 20-10 edge mid-way through the third stanza before Cincinnati eventually caught an surpassed Houston on the scoreboard.

Score by Periods

Houston .					3	10	7	7	-2
Cincinnati	-				0	3	14	14	-3

Scoring

Houston-Butler, FG 39. Houston-B. Johnson, 34 pass from Hadl (Butler kick). Houston-Butler, FG 29.

Cincinnati-Bahr, FG 50.

Cincinnati-Trumpy, 48 pass from Anderson (Bahr kick).

Houston-Willis, 1 run (Butler kick).

Cincinnati–Trumpy, 3 pass from Anderson (Bahr kick). Cincinnati–Anderson, 1 run (Bahr kick). Houston–Coleman, 13 pass from Hadl (Butler kick). Cincinnati–Curtis, 47 pass from Anderson (Bahr kick).

Team Statistics

	Cincinnati	Houston
First Downs	31	2
Rushing Yardage	28-85	48-14
Passing Yardage	215	11
Return Yardage	132	18
Passes	14-30-0	12-25-
Punts	7-37.1	7-31.
Fumbles-Lost	4-3	1-
Yards Penalized	11-83	13-7
Attendance-59,574	No Shows-6,33	1

INDIVIDUAL STATISTICS

Rushing

Houston-Willis, 26 for 90 yards; Coleman, 21 for 49; B. Johnson 1 for 2.

Cincinnati-Clark, 13 for 53 yards; Curtis, 1 for 19; Anderson, 4 for 14; Elliott, 5 for 9; Davis, 1 for 4; Griffin, 3 for -1; Brooks 1 for -13.

Passing

Houston-Hadl, 12 of 25 for 125 yards (two intercepted). Cincinnati-Anderson, 14 of 30 for 253 yards.

Receiving

Houston-B. Johnson, 3 for 51 yards; Sawyer, 3 for 27; Burrough 2 for 26; Coleman, 1 for 13; Willis, 3 for 8.
Cincinnati-Curtis, 4 for 116 yards; Trumpy, 4 for 63; Elliott 3 for 22; Brooks, 1 for 21; Myers, 1 for 21; Clark 1 for 10.

PITTSBURGH 32, HOUSTON 16 November 21 at Three Rivers Stadium

n a cold brisk afternoon blemished by intermittent snow flurries, ie two-time defending Super Bowl Champion Pittsburgh Steelers apitalized on some costly Houston errors and dealt the Oilers ieir sixth straight loss, 32-16. The costly blunders were two lost imbles, two interceptions, and one blocked punt which went for two-point safety. The Steelers drove 56 yards on eight plays after te opening kickoff, Rocky Bleier scored on a 10-yard burst, but ien the Oiler defense stiffened. Pittsburgh was kept in check their ext six possessions; however, they did net another eight points two Roy Gerela FG's, 37 & 35 yards, and the safety). John Hadl samed with Ken Burrough on a 69-yard scoring aerial and Skip utler kicked a 43-yard field goal narrowing the Steelers lead to 5-10 at the half Reggie Harrision ran for a pair of second half 5-10 at the half. Reggie Harrision ran for a pair of second half D's and Gerela added another FG forging a 32-10 lead before ladl connected with John Sawyer on a two-yard scoring toss.

Score by Periods

ouston .						0	10	0	6 -16
ittsburgh	•	•	•	-		10	5	10	7 -32

Scoring

ittsburgh-Bleier, 10 run (Gerela kick).

httsburgh-Bleter, 10 run (Gerela kick). ittsburgh-Gerela, FG 37. ittsburgh-Safety, Toews recovered blocked punt in end zone. louston-Burrough, 69 pass from Hadl (Butler kick). ittsburgh-Gerela, FG 35. louston-Butler, FG 43. ittsburgh-Harrison, 1 run (Gerela kick). ittsburgh-Gerela, FG 18. ittsburgh-Harrison, 1 run (Gerela kick). louston-Sawyer, 2 pass from Hadl (Kick failed).

louston-Sawyer, 2 pass from Hadl (Kick failed).

Team Statistics

	Pittsburgh	Houston
irst Downs	17	12
Rushing Yardage	48-143	33-101
assing Yardage	105	124
keturn Yardage	126	174
asses	8-13-1	9-23-2
unts	5-32.0	7-27.7
umbles-Lost	3-1	3-2
ards Penalized	10-84	10-77
Attendance-47,947	No Shows-0	

INDIVIDUAL STATISTICS

Rushing Jouston-Willis, 15 for 53 yards; Coleman, 12 for 33; Dawkins, 4 for 10; Burrough, 1 for 5; Butler, 1 for 0. httsburgh-Bleier, 19 for 66 yards; Harrison, 15 for 44; Harris, 10 for 37; Pough, 1 for 6; Swann, 1 for 2; Deloplaine, 2 for -12.

Passing

louston-Hadl, 9 of 20 for 134 yards (two intercepted); Pastorini, 0 for 3.

httsburgh-Kruczek, 8 of 13 for 132 yards (one intercepted).

Receiving

Harris, 1 for 4.

HOUSTON 20, ATLANTA 14 November 28 at THE ASTRODOME

The Oilers combined a strong defense with an equally impressive offensive attack to defeat the Atlanta Falcons 20-14 and snap thei six-game losing streak. After receiving the opening kickoff, Johr Hadl directed a 55-yard 15-play drive culminated by Skip Butler 22-yard field goal, the drive consumed 8:10. Atlanta took a brie 7-3 lead in the second quarter, Bubba Bean passed to John Gillian for a 49-yard TD. Houston regained the advantage on the nex series, Hadl engineered an eight play 67-yard march finishing with a 16-yard scoring strike to Ken Burrough; the key play in the drive was a Billy Johnson 40-yard reception. Atlanta edged back in front 14-10, when Scott Hunter connected with Alfred Jenkins on a 22yard TD pass four plays after intermission. Hadl responded with a 40-yard quick-screen to Johnson who was convoyed into the end zone putting Houston ahead for good, 17-14. The final score, s 32-yard Butler FG, was the result of C.L. Whittingtons interception and 33-yard return. Atlanta mounted a final surge, in the last period they scrapped and battled for 73 yards to the Houston five. It was third down, victory was a mere six yards away. However, Elvin Bethea, resorting to his acute instincts, correctly diagnosed the Falcon strategy and moved down the scrimmage line and smothered the ball carrier at the four. Robert Brazile batted down the fourth down pass in the end zone and Houston tasted victory for the first time in seven outings.

Score by Periods

Atlanta	0	7	7	0 -14
Houston	3	7	10	0 -20

Scoring

Houston-Butler, FG 22. Atlanta-Gilliam, 49 pass from Bean (Mike-Mayer kick). Houston-Burrough, 16 pass from Hadl (Butler kick). Atlanta-Jenkins, 27 pass from Hunter (Mike-Mayer kick). Houston-B. Johnson, 40 pass from Hadl (Butler kick). Houston-Butler, FG 32.

Team Statistics

	Atlanta	Houston
First Downs	15	17
Rushing Yardage	36-118	39-159
Passing Yardage	165	210
Return Yardage	19	80
Passes	10-19-2	18-26-1
Punts	5-41.4	5-36.0
Fumbles-Lost	1-1	1-1
Yards Penalized	7-53	8-94
Attendance-41,039	No Shows-15,201	

INDIVIDUAL STATISTICS

Rushing

Atlanta-Esposito, 13 for 81 yards; Stanback, 8 for 12; Bean, 11 for 11; Collins, 3 for 8; Hunter, 1 for 6. Houston-Coleman, 19 for 73 yards; Willis, 13 for 66; B. Johnson,

Houston-Coleman, 19 for 73 yards; Willis, 13 for 66; B. Johnson, 1 for 10; Dawkins, 2 for 8; Burrough, 1 for 5; Hadl. 1 for 0; Taylor, 2 for -3.

Passing

Atlanta-Hunter, 6 of 12 for 87 yards (one intercepted); Bean, 1 of 1 for 49; McQuilken, 3 of 5 for 45; Jenkins, 0 for 1 (one intercepted).

Houston-Hadl, 18 of 26 for 222 yards (one intercepted).

Receiving

Atlanta-Jenkins, 5 for 102 yards; Gilliam, 2 for 63; Esposito, 2 for 15; Pritchett, 1 for 1.

Houston – B. Johnson, 5 for 104 yards; Burrough, 4 for 46; Willis, 3 for 36; Alston, 3 for 19; Thomas, 1 for 12; Coleman, 2 for 5.

CLEVELAND 13, HOUSTON 10

December 5 at Cleveland Stadium

inable to convert any of Clevelands six turnovers into points the pilers bowed to the Browns 13-10 on an icy carpet at Cleveland tadium. Despite turning the ball over on three of their first four ossessions the Browns were up 7-0 at intermission. Don Cockroft icked a field goal in each of the final periods while Skip Butlers hird quarter three-pointer and a Dan Pastorini to Ken Burrough 4-yard scoring pass in the last stanza accounted for the Houston oints.

Score by Periods

louston	0	0	3	7 -10
Ileveland	0	7	3	3 -13

Scoring

Ieveland-Warfield, 37 pass from Sipe (Cockroft kick). Ieveland-Cockroft, FG 39.

Iouston-Butler, FG 31. leveland-Cockroft, FG 46.

Jouston-Burrough, 54 pass from Pastorini (Butler kick).

Team Statistics

the second se	Cleveland	Houston
irst Downs	14	9
Rushing Yardage	45-176	23-58
assing Yardage	89	117
Return Yardage	231	174
asses	9-22-2	17-29-3
Punts	5-29.2	9-29.2
umbles-Lost	5-3	3-1
ards Penalized	9-83	5-53
Attendance-60.226	No Shows-4.201	

INDIVIDUAL STATISTICS

Rushing

Houston-Coleman, 8 for 25 yards; Dawkins, 6 for 15; Pastorini, 1 for 11; Hadl, 1 for 6; Willis, 7 for 1. Cleveland-Miller, 17 for 99 yards; G. Pruitt, 24 for 74; Warfield, 1 for 3; Sipe, 3 for 0.

Passing

Houston-Pastorini, 13 of 19 for 127 yards (one intercepted); Hadl, 4 of 10 for 25 (two intercepted). Cleveland-Sipe, 9 of 22 for 114 yards (two intercepted).

Receiving

Houston-Burrough, 3 for 69 yards; B. Johnson, 4 for 51; Sawyer, 3 for 14; Willis, 3 for 11; Taylor, 1 for 7; Dawkins, 1 for 3; Thomas, 1 for 1; Coleman, 1 for -4. Cleveland-Warfield, 2 for 50 yards; Rucker, 2 for 29; Logan, 1 for 16; Miller, 3 for 14; G. Pruitt, 1 for 5.

QUARTERBACK JOHN HADL ON HOW LONG HE THINKS HE CAN PLAY:

"I don't know why I couldn't play another five years. I've never been hurt and there is no one smarter at the game. Hell, nobody asks Fran Tarkenton that question and he's a year older than I am."

PITTSBURGH 21, HOUSTON 0 December 11 at THE ASTRODOME

The Oilers were shut-out 21-0 by the playoff bound Pittsburgh Steelers in the final game of the season. Houston gained more yards 126-121, and registered two more first downs then the Steelers in the first half but Pittsburgh held a 7-0 edge, thanks to a Mel Blouni interception that put the Steelers on the Houston 13. Two plays later Terry Bradshaw hit Lynn Swann with a 21-yard TD pass. The second half was all Pittsburgh. Here's how Oiler coach Bum Phillips summed it up. "Ever been to a circus when the Bears got loose? The people scatter. That was us out there in the second half." The Steelers rushed for 195 yards in the second half, two were 11-and 1-yard touchdown runs by Franco Harris and Bradshaw. Pittsburghs Steel Curtain Defense closed around the Oilers offense limiting it to two first downs, 15 yards rushing and 10 passing.

					Score by Pe	riods		
Pittsburgh					0	7	7	7 -21
Houston .						0	0	0 -0

Scoring

Pittsburgh-Swan, 21 pass from Bradshaw (Gerela kick). Pittsburgh-Harris, 11 run (Gerela kick). Pittsburgh-Bradshaw, 1 run (Gerela kick).

Team Statistics

	Pittsburgh	Houston
First Downs	20	9
Rushing Yardage	53-258	26-93
Passing Yardage	76	64
Return Yardage	90	15
Passes	8-19-0	13-29-1
Punts	7-38.6	11-34.4
Fumbles-Lost	0-0	2-1
Yards Penalized	10-80	6-56
Attendance-52,437	No Shows-7,694	

INDIVIDUAL STATISTICS

Rushing

Pittsburgh-Bleier, 22 for 107 yards; Harris, 23 for 104; Bradshaw, 4 for 35; Fuqua, 2 for 9; Harrison, 2 for 3. Houston-Willis, 11 for 49 yards; Coleman, 14 for 49; B. Johnson, 1 for -5.

Passing

Pittsburgh-Bradshaw, 8 of 19 for 76 yards (one intercepted). Houston-Pastorini, 13 of 19 for 95 yards (one intercepted).

Receiving

Pittsburgh-Swann, 2 for 34 yards, Bleier, 2 for 28; Harris, 2 for 12; Brown, 1 for 4; Stallworth, 1 for -2. Houston-Burrough, 3 for 44 yards; B. Johnson, 3 for 19; Sawyer, 2 for 13; Alston, 1 for 9; Taylor, 1 for 8; Willis, 1 for 7; Coleman, 2 for -5.

UPCOMING SUPER BOWL SITES

1978 --- New Orleans, Louisiana 1979 -- Miami, Florida 1980 -- Pasadena, California


	HOUS			the second second			
	LL-TIME		IES SC			11.1	(T 0)
HOUSTON vs. A						/ L-1	/ 1-0)
1972-	Hou	10	at	Atl	20	(L)	
1976-	at Hou	20 DE		Atl	14	(W)	17.0
HOUSTON vs. B							/ T-0)
1970-	at Hou	20		Balt	24	(L)	
1973-	Hou	31		Balt	27	(W)	
1976– HOUSTON vs. B	Hou	14	at	Balt	38	(L) / L-7 /	(T.0)
1960-	Hou	24	at	Buff	25	(L)	1-0)
1900-	at Hou	31	at	Buff	23	(W)	
1961-	Hou at Hou	28 12	at	Buff Buff	16 22	(W) (L)	
1962-	Hou at Hou	28 17	at	Buff Buff	23 14	(W) (W)	
1963-	Hou at Hou	31 28	at	Buff Buff	20 14	(W) (W)	
1964-	Hou at Hou	10 17	at	Buff Buff	24 48	(L) (L)	
1965-	at Hou	19 18		Buff Buff	17 29	(W) (L)	
1966-	at Hou	21 20		Buff Buff	27 42	(L) (L)	
1967-	at Hou	20 10		Buff Buff	33	(W) (W)	
1968-	at Hou	30 35		Buff Buff	67	(W) (W)	
1969-	at Hou	17 28		Buff Buff	3 14	(W) (W)	
1971-	Hou	20		Buff	14	(W)	
1974-	Hou	21		Buff	9	(W)	
1976-	Hou	13	at	Buff	3	(W)	(T 0)
HOUSTON vs. C		14		Chi		(L)	/ T-0)
1973– HOUSTON vs. C	Hou	14 TI	at		35		/ T-1)
1968-	Hou	27	at	Cincy		(W)	/ 1 1/
1969-	at Hou	31	ar	Cincy		(T)	
1970-	Hou	20	at	Cincy	13	(W)	
1971-	at Hou Hou	20 13	at	Cincy		(L) (L)	
1971-	at Hou	10	at	Cincy		(W)	
1972-	at Hou	7 17	at	Cincy Cincy		(L)	
1973-	at Hou	10 24	at	Cincy Cincy		(L) (L)	
1974-	at Hou	34 20	at	Cincy Cincy	21 3	(W) (W)	
1975-	at Hou	19 19	at	Cincy Cincy	23 21	(L)	
1976-	at Hou Hou	7 27	at	Cincy Cincy	27 31	(L) (L)	
HOUSTON vs. C	CLEVELA	ND		(W-3	/ L-9	/ T-0)
1970-	at Hou	14 10	at	Clev Clev	28 21	(L) (L)	
1971-	at Hou	0 24	at	Clev Clev	31 37	(L) (L)	
1972-	at Hou	0 17	at	Clev Clev	20 23	(L) (L)	
1973-	Hou at Hou	13 13	at	Clev Clev	42 23	(L) (L)	
1974-	at Hou	7 28	at	Clev Clev	20 24	(L) (W)	

1975-	at	Hou Hou	40 21	at	Clev Clev	10 10	(W) (W)	
1976-	at	Hou Hou	7 10	at	Clev Clev	21 13	(L) (L)	
HOUSTON vs. D	ALI	AS	COWBO	OYS	3	(W-0	/ L-2 /	T-0)
1970-		Hou	10	at	Dal	52	(L)	
1974-	at	Hou	0		Dal	10	(L)	
HOUSTON vs. E	DEN	/ER			()	W-16	/ L-7 /	T-1)
1960	at	Hou Hou	45 20	at	Den Den	25 10	(W) (W)	
1961-	at	Hou Hou	55 45	at	Den Den	13 14	(W) (W)	
1962-	at	Hou Hou	10 34	at	Den Den	20 17	(L) (W)	
1963-	at	Hou Hou	33 20	at	Den Den	24 14	(W) (W)	
1964-	at	Hou Hou	38 34	at	Den Den	17 15	(W) (W)	
1965-	at	Hou Hou	17 21		Den Den	28 31	(L) (L)	
1966-	at	Hou Hou	38 45		Den Den	40 7	(L) (W)	
1967-		Hou Hou	20 10	at	Den Den	18 6	(W) (W)	
1968-	at	Hou	38		Den	17	(₩)	
1969-		Hou Hou	20 24	at	Den Den	20 21	(T) (W)	
1970-	at	Hou	31		Den	21	(W)	
1972-		Hou	17	at	Den	30	(L)	
1973-	at	Hou	20		Den	48	(L)	
1974-		Hou	14	at	Den	38	(L)	
1976		Hou	17		Den	3	(₩)	
HOUSTON vs. D							/L-1/	T-0)
1971-		Hou	7		Det	31	(L)	
1975-	at	Hou	24		Det	8	(W)	
HOUSTON vs. C	GREI	EN B	AY			(W-0	/L-1/	T-0)
1972-	at	Hou	10		G.B.	23	(L)	
HOUSTON vs. k	ANS	SAS	CITY		()	N-7 /	L-17 /	T-0)
1960-	at	Hou Hou	0 20	at	Dal Dal	24 10	(L) (W)	
1961-		Hou Hou	21 38	at	Dal Dal	26 7	(L) (W)	
1962-	at *at	Hou Hou	14 7 17	at	Dal Dal Dal	6 31 20	(W) (L) (L)	
1963-		Hou Hou	7 28	at	K.C. K.C.	28 7	(L) (W)	
1964—		Hou Hou	7 19	at	K.C. K.C.	28 28	(L) (L)	
1965-		Hou Hou	21 38	at	K.C. K.C.	52 36	(L) (W)	
1966-		Hou	23	at	K.C.	48	(L)	
1967-		Hou Hou	24 20	at	K.C. K.C.	19 25	(W) (L)	
1968-	at	Hou Hou	10 21	at	K.C. K.C.	24 26	(L) (L)	
1969-		Hou	0	at	K.C.	24	(L)	
1970-		Hou	9	at	K.C.	24	(L)	
1971-		Hou	16		K.C.	20	(L)	
1973-		Hou	14	at	K.C.	39	(L)	

1974-	at	Hou	7		K.C.	17	(L)	
1975-		Hou	17	at	K.C.	13	(W)	
AFL Champions			PLEC				1	
HOUSTON vs. 1 1973-		Hou	26		L.A.		/ L-1 / 1 (L)	1-0)
HOUSTON vs M			20				/ L-5 / 1	(0-7
1966-		Hou	28	at	Mia	29	(L)	-0)
10/7	at	Hou	13		Mia	20	(L)	
1967-	at	Hou Hou	41 17	at	Mia Mia	10 14	(W) (W)	
1968-	at	Hou Hou	24 7	at	Mia Mia	10 24	(W) (L)	
1969-	at	Hou Hou	32 22	at	Mia Mia	7 10	(W) (W)	
1970-	at	Hou	10		Mia	20	(L)	
1972-		Hou	13	at	Mia	34	(L)	
1975-		Hou	20		Mia	19	(W)	
HOUSTON vs. N	VEW			-			L-12 / 7	[-1)
1960-	at	Hou Hou	24 37		Bost Bost	10 21	(W) (W)	
1961-	at	Hou Hou	31 27	at	Bost Bost	31 15	(T) (W)	
1962-	at	Hou Hou	21 21	at	Bost Bost	34 17	(L) (W)	
1963-	at	Hou Hou	3 28	at	Bost Bost	45 46	(L) (L)	
1964-	at	Hou Hou	24 17	at	Bost Bost	25 34	(L) (L)	
1965-	at	Hou Hou	14 31	at	Bost Bost	42 10	(L) (W)	
1966-	at	Hou Hou	21 14	at	Bost Bost	27 38	(L) (L)	
1967-	at	Hou Hou	27 27	at	Bost Bost	18 6	(L) (W)	
1968-	at	Hou Hou	16 45	at	Bost Bost	0 17	(W) (W)	
1969-	at	Hou Hou	0 27	at	Bost Bost	24 23	(L) (W)	
1971-		Hou	20	at	New	Eng :	28 (L)	
1973-	at	Hou	0		New	Eng	32 (L)	
1975– HOUSTON vs. M	JEW	Hou	FANS	at			0 (W) / L-0 / 1	(-1)
1971-		Hou	13		N.O.	13	(T)	,
1976-		Hou	36	at	N.O.	26	(W)	
HOUSTON vs. N	NEW						/ L-1 / 7	(-0)
1973-		Hou			N.Y.			
HOUSTON vs. N	NEW						/L-8/1	[-1)
1960-	at	Hou Hou	42 27	at	N.Y. N.Y.	28 21	(W) (W)	
1961-	at	Hou Hou	48 49	at	N.Y. N.Y.	21 13	(W) (W)	
1962-	at	Hou Hou	44 56	at	N.Y. N.Y.	10 17	(W) (W)	
1963-	at	Hou Hou	17 31	at	N.Y. N.Y.	24 27	(L) (W)	
1964-	at	Hou Hou	21 33	at	N.Y. N.Y.	24 17	(L) (W)	
1965-		Hou Hou	14 27	at	N.Y. N.Y.	41 21	(L) (W)	
1966-		Hou	13	at	N.Y.	52	(L)	
	at	Hou	24		N.Y.	0	(W)	

1967-	Hou	28	at	N.Y.	28	(T)	
1968-	Hou at Hou	7 14	at	N.Y. N.Y.	26 20	(L) (L)	
1969-	Hou	17	at	N.Y.	26		
	at Hou	26		N.Y.	34	(Ľ)	
1972-	at Hou	26		N.Y.	20	(W)	
1974-	Hou	27	at	N.Y.	22	(W)	-
HOUSTON vs. C						L-16 /	T-0)
1960-	at Hou	38 13	at	Oak Oak	22 14	(W) (L)	
1961	at Hou	47 55	at	Oak Oak	16 0	(W) (W)	
1962-	Hou at Hou	28 32	at	Oak Oak	20 17	(W) (W)	
1963-	Hou at Hou	49 13	at	Oak Oak	52 24		
1964-	at Hou	10 42	at	Oak Oak	20 28	(L) (W)	
1065-	Hou at Hou	17 21	at	Oak Oak	21 33	(L) (L)	
1966-	at Hou	23 31	at	Oak Oak	38 0	(L) (W)	
1967-	*Hou at Hou	777	at	Oak Oak	40 19	(L) (L)	
1968-	at Hou	15		Oak	24	(L)	
1969-	Hou **Hou	17 7		Oak Oak	21 56	(L) (L)	
1971-	Hou	21		Oak	41	(L) (L)	
1972-	at Hou	0		Oak	34	(L)	
1973-	at Hou	6		Oak	17	(L)	
1975-	Hou	27	at	Oak	26	(W)	
1976-	at Hou	13		Oak	14	(L)	
 * '67 championsh ** playoff game 	ip game						
HOUSTON vs. H	HILADE	LPHIA			(W-0	/L-1/	T-0)
1972-	at Hou	17		Phila			,
HOUSTON vs. F	ITTSBU	RGH				L-11/	T-0)
1970-	Hou	19	at	Pitt	7	(W)	1 0/
1071	at Hou	3		Pitt	7	(L)	
1971-	at Hou	16 29	at	Pitt Pitt	23 3	(L) (W)	
1972-	at Hou	7 3	at	Pitt Pitt	24 9	(L) (L)	
1973-	at Hou	7 7	at	Pitt Pitt	33 36	(L)	
1974-	at Hou	13 7	at	Pitt Pitt	10 13	(W) (L)	
1975-	at Hou	17 9		Pitt Pitt	24 32	(L) (L)	
1976-	at Hou	16 0	at	Pitt Pitt	32 21	(L) (L)	
HOUSTON vs. S	AN DIEG	0		(V	V-10	/ L-14 / 1	Г-1)
1960-	Hou at Hou *at Hou	21 38 24	at	L.A. L.A. L.A.	24 28 16	(L) (W) (W)	
1961-	Hou at Hou	24 33		S.D. S.D.	34 13	(L) (W)	
1962-	*Hou Hou	10 42	at at	S.D. S.D.	3 17	(W) (W)	
10/2	at Hou	33		S.D.	27	(W)	
1963-	at Hou	0 14	at	S.D. S.D.	27 20	(L) (L)	

1964-	at	Hou Hou	21 17	at	S.D. S.D.	27 20	(L) (L)
1965-		Hou Hou	14 26	at	S.D. S.D.	31 37	(L) (L)
1966-	at	Hou	22		S.D.	28	(L)
1967-	at	Hou Hou	3 24	at	S.D. S.D.	13 17	(L) (W)
1968-		Hou	14	at	S.D.	30	(L)
1969-	at	Hou	17		S.D.	21	(L)
1970-		Hou	31	at	S.D.	31	(T)
1971-	at	Hou	49		S.D.	33	(W)
1972-		Hou	20	at	S.D.	34	(L)
1974-	at	Hou	21		S.D.	14	(W)
1975-	at	Hou	33		S.D.	17	(W)
1976-		Hou	27	at	S.D.	30	(L)
* championship ga	mes						
HOUSTON vs. S	AN	FRA	NCISCO		(W-1	/ L-1 / T-0)
1970-	at	Hou	20		S.F.	30	(L)
1975-		Hou	27	at	S.F.	13	(W)
HOUSTON vs. S	т. 1	OUIS	5		(W-0	/ L-2 / T-0)
1970-		Hou	0	at	S.L.	44	(L)
1974-	at	Hou	27		S.L.	31	(L)
HOUSTON vs. 7	AM	PA B	AY		(W-1	/ L-0 / T-0)
1976-	at	Hou	20		T.B.	0	(W)
HOUSTON vs. V	VAS	HING	TON		(W-1	/ L-1 / T-0)
1971-		Hou	13	at	Wash	22	(L)
1975-	at	Hou	13		Wash	10	(W)





The Houston Oilers went Hollywood in the off season playing roles in the soon to be released movie version of Dan Jenkins' book Semi Tough. Standing from left to right are Ted Thompson, C.L. Whittington, Al Johnson, Steve Kiner, and Don Hardeman. The guys in front? Oh yeah, thats Burt Reynolds on the left and Kris Kristopherson.



Oiler Zeke Moore was singled out by the National Alliance of Businessmen for his work in the off season with area youth. Col. Fred Karsten, Regional Director of the NAB, left, and Orin Cloud, Metropolitan Director, right, made the presentation.

HOUSTON OILERS' PRE-SEASON SCORES (42-48-1)

lou	1960	Opp	Hou	1969	Opp
0 Dallas	Texans	27	24 Buffa	lo	7
3 Los A	ngeles Chargers	522	29 Baltir	nore	33
2 Denve	r	3		go	
	York Titans		11 Dallas	Cowboys	14
3 Dallas	Texans	24	30 New 1	Orleans	14
	Won 2, Lost 3			Won 3, Lost 2	

4	San Diego Chargers		4	.9		27
5	Oakland				4	17
8	San Diego	2				42
0	New York Titans .			-		20
2	Denver					10
	Won 3, Lost 2	2				

3	New	Yo	rl	ċ	Ti	it	an	S			æ.	 27
3	Denve	er										17
	Bosto											
	Buffa											
	Dallas											
		W	01	n	4,	J	Lo	st	1	l		

0	Denver			27
7	New York Titans .			0
1	Boston		4	20
3	San Diego	4	1	21
3	Kansas City Chiefs			17
	Won 3. Lost			

8	Boston			4	ä,	6	4	-	-	7
	San Diego									
	Denver									
	Oakland .									
7	Kansas City	y						-		 27
	Wan	1	1	0	et	14	1			

1	New Yo	r	k	Ti	ita	in	s			+			16
.9	Buffalo									-	i.		7
.7	Boston		-	-			4	-	-			1	6
25	Denver	1			4						2	2	3
	San Die												
	W	0	n	5	, 1	Lo	S	1 ()				

26	Oakland	+		+	4		-	17	
0	New York Jets		4	4				16	
6	Buffalo							28	
20	Kansas City .	į.	5			4		31	
	Won 1, L								

9	Kansas City		 		34
7	Oakland				24
7	New York Jets.				13
	Dallas Cowboys				
	Won 0, Lo				

9	Washington			+	+	3
	New York Jets.					
24	New Orleans					23
	Buffalo					
19	Dallas Cowboys		+		1	33
	Won 4, Lo					

13	Chicago					4	23
	New Orleans .						
7	Minnesota						14
37	Dallas Cowbo	y	ŝ .	-	4		21
3	Los Angeles F	Ra	m	5.			20
27	Philadelphia .						7
	Won 2,						

6	Los Angeles Rams				4	17	
35	New York Giants					6	
14	St. Louis		1			16	
21	Philadelphia			-		17	
20	Dallas Cowboys .					28	
	Chicago						
24	New Orleans					17	
	Won 4, Lost	3					

24	Dallas Cow	Ь	ov	s		1		25
17	Chicago.							20
	Green Bay							
33	St. Louis .	4	5					24
	Minnesota							
14	New Orlean	is		-				14
	Won 2, L							

13	New York	Je	ts						16
	Chicago								
14	Green Bay								33
27	Dallas Cow	be	by	s					24
	Baltimore.								
10	New Orlean	ns				i.		-	16
	Won	2.	1	.0	st	4	k.		

16	New York Giants					4	7
48	Washington			+	4	Ļ	3
13	Dallas Cowboys .						19
6	Atlanta						10
	Chicago						
	New Orleans						
	Won 3, Los	t i	3				

13 New Orleans							7
24 Washington						2	13
21 Denver							
14 Dallas Cowboys						2	17
21 Baltimore	-	1	4	÷	+	-	26
24 Chicago	٩.						13
Won 3, Lo	st	3	3				

3	Kansas City (OT) 9	
10	New Orleans 13	
14	New York Giants 30	
	New York Jets	
	Miami 10	
	Dallas (OT) 26	
	Won 0. Lost 6	

HOUSTON OILERS ALL-TIME REGULAR SEASON SCORES

	THE THE	in o	1060		
	WON 10		1960 LOST 4	TIE	00
		OAC	H: LOU RYMKUS		
Date			Final Score		Attendance
	Houston	-	Opponent		
9-11 9-18	37 38	at	Oakland Los Angeles	22 28	$\begin{array}{c} 12,703\\ 20,156\\ 16,421\\ 16,156\\ 21,000\\ 23,000\\ 14,489\\ 14,489\\ 20,778\\ 20,778\\ 20,000\\ 25,247\\ 22,352 \end{array}$
9-25	14 27		Oakland	13	16,421
10-9 10-16	20		New York Dallas	21 10	19,026
10-23 10-30	42 24	at	New York Buffalo	28 25	21,000
11-6	45	at	Denver	25	14,489
11-13 11-20	21 20	at	Los Angeles Denver	25 24 10	14,489 20,778
11-20 11-25 12-4	24	at	Boston	10 24	27,123
12-11	0 31	at	Boston Dallas Buffalo	23 21	25,247
12-18 POINTS S	SCORED: Ho	uston	Boston	21 ponents	22,352
ATTEND	ANCE: Hom	e 140	136 Aw	ay 140,	120
			1961	-	
COM	WON 10	MEII	LOST 3	TIE	
	CH: LOU KY		S (First Five Gam	(5) W	
Date	Houston	F	inal Score		Attendance
9-9	Houston 55		Opponent Oakland	0	16 231
9-24	24 21	at	San Diego	34	29,210
10-1 10-8	12	at	Dallas Buffalo	26 22	$16,231 \\ 29,210 \\ 28,000 \\ 22,761 \\ 15,070 \\ 21,237 \\ 23,228 \\ 11,564 \\ 35,649 \\ \end{array}$
10-13 10-22	31 38	at	Boston Dallas	31 7	15,070
10-29	28	at	Buffalo	16	23,228
11-5 11-12	55	at	Denver Boston	13 15	11,564 35,649
11-19 11-26	49 45		New York Denver	15 13 14	33,428
12-3	33		San Diego	13	37,854
12-10 12-10	48 47	at	San Diego New York Oakland	13 21 16	33,428 33,428 27,864 37,854 9,462 4,821
POINTS	SCORED: H	ousto	n 513 Op	ponent vay 119	5 242
			1962	, my 110	,001
	WON 11		LOST 3	TIE	ED 0
-	(UAC	H: Frank "Pop" Iv	Ŋ	
Date			Final Score		Attendance
9-9	Houston 28	at	Opponent Buffalo	23	91 996
9-16	21	at	Boston	34 17	31,236 32,276
9-23 10-7	42 17	at	San Diego Buffalo	14	28,061
10-14	56	at	New York	17	20,650
10-14 10-21 10-28	10		Denver Dallas	17 20 31	31,750
11-4	14 28	at	Dallas Oakland	20	29,017
11-18	28 21		Boston San Diego	17	35,250
12-2	33		Denver Oakland	17 27 17 17	30,650
11-18 11-25 12-2 12-9 12-15	32	at	New York	10	26,350 20,650 34,496 31,750 29,017 11,000 35,250 28,235 30,650 27,400 8,167 \$ 270
POINTS	SCORED: H	ousto	n 387 Op 0.285 Ar	ponent vay 166	s 270
ALL LOINI		10 201	1963	.ay 100	11.10
	WON 6		LOST 8	TIE	D 0
	(COAC	H: Frank "Pop" I	vy	
Date	10	F	inal Score		Attendance
0.7	Houston		Oppenten		04 740
9-7 9-14	13 20		Oakland Denver	24 14	24,749 23,147
9-22 9-28	17 31	at	New York Buffalo	24 20	9,336
10-6	7	at	Kansas City	28	9,336 32,340 27,801 24,087
10-13 10-20	33 28	at	Denver Buffalo	24 14	24,087 23,948
10-27 11-1	28	at	Kansas City Boston	7 45	23,948 26,331 31,185
11-10	31		New York	27	23,615 31,713
11-24 12-1	28	at	San Diego Boston	27 46	
12-8 12-15	14 49	at	San Diego Oakland	20 52	18,540 17,401
POINTS	SCORED: H			ponent	\$ 372

 11-24
 0
 at
 1

 12-1
 28
 1
 1
 1
 1
 1
 1
 1
 1
 1
 1
 1
 1
 1
 1
 1
 1
 1
 1
 1
 1
 1
 1
 1
 1
 1
 1
 1
 1
 1
 1
 1
 1
 1
 1
 1
 1
 1
 1
 1
 1
 1
 1
 1
 1
 1
 1
 1
 1
 1
 1
 1
 1
 1
 1
 1
 1
 1
 1
 1
 1
 1
 1
 1
 1
 1
 1
 1
 1
 1
 1
 1
 1
 1
 1
 1
 1
 1
 1
 1
 1
 1
 1
 1
 1
 1
 1
 1
 1
 1
 1
 1
 1
 1
 1
 1
 1
 1
 1
 1
 Boston San Diego Oakland 46 20 52 Opponents 372 Away 173,863

-37-

WON 4	COAG	1964 LOST 10 CH: Sammy Baugh	TI	ED 0
				Attendance
Houston	r,	Sector and a sector sector		
21	at	San Diego	27	$\begin{array}{r} 22,632\\ 26,482\\ 22,651\\ 22,729\\ 26,218\\ 32,840\\ 21,671\\ 40,119\end{array}$
42		Oakland	28	26,482
7	at	Kansas City	28	22,729
17	at	Buffalo New York	48	26,218
17		San Diego	20	21,671
			24 25	00 101
10	at	Oakland	20	16,375
19			28	17,782
33		New York	17	16,375 17,782 17,560 16,225 15,839
SCORED: He	oustor	1 310 Opt		355
DANCE: Hom	ie 141	,777 Aw	ay 185,	507
		1065		
WON 4			TIFI	0.0
CO	ACH:	Hugh "Bones" Tay	/lor	00
				Attendance
Houston	P			Allendance
27		New York	21	52.680
31	-	Boston	10	$\begin{array}{c} 52,680\\ 32,445\\ 18,166\\ 28-190\\ 32,492\\ 34,670\\ 44,267\\ 35,729\\ 28,126\\ 55,312\\ 16,457\\ 23,087\\ 24,120\\ 14,508\\ \end{array}$
14	at	San Diego	31	28-190
17	at	Denver	28	32,492
19	at	Buffalo	17	44,267
21		Oakland	33	35,729
14	at	New York	41	55,312
21 18	at	Kansas City Buffalo	52 29	16,457 23,087
26		San Diego	37	24,120
SCORED: He	atoustor	1 298 Opt		429
DANCE: Hom	ie 230	,857 Aw	ay 209,	392
		1966		
WON 3		LOST 11	TIEI	D 0
	COA	CH: Wally Lemm		
	Fi	inal Score		Attendance
Houston		Opponent		
45		Denver	7	$30,156 \\ 31,763 \\ 54,681$
13	at	New York	52	54,681
20		Buffalo	27	42,526 27,203 30,823
24		New York	0	30,823
23	at	Kansas City		23,173 31,676
23	at	Oakland	38	24 102
20	at	Buffalo	42	27,312
			28	17,569
28	at	Miami	29	23,426 27,312 17,569 17,100 20,045
DANCE: Hom	ne 177	,896 Aw	ay 233,	390
WOND		1967 LOST 4	TIE	1
WOIN 5	COA		TIEL	
				Attandance
Houston	r	and the second se		Attendance
20		Kansas City	25	28,003
20 3	at	Buffalo San Diego	3 13	41.384
10	at	Denver	6	36,032 21,798
	at	New York Kansas City	28 19	62,729
28	at			
28 24 10	at	Buffalo	3	30,060
28 24 10 7 20	at	Buffalo Boston	3 18	62,729 46,365 30,060 19,422 30,392
28 24 10 7 20		Buffalo Boston Denver Boston	3 18 18 6	30,060 19,422 30,392 28,044
28 24 10 7 20 27 17 7	at	Buffalo Boston Denver	3 18 18	$ \begin{array}{r} 19,422 \\ 30,392 \\ 28,044 \\ 20,979 \\ 36,375 \\ \end{array} $
28 24 10 7	at	Buffalo Boston Denver Boston Miami	3 18 18 6 14	30,060 19,422 30,392 28,044 20,979 36,375 19,870 25,982
	Houston 21 42 38 7 17 10 24 10 19 17 33 SCORED: Hom WON 4 CO. Houston 27 31 17 14 21 17 38 9 21 14 21 17 38 8 21 17 14 21 17 38 9 21 14 21 17 38 19 21 17 38 10 27 31 17 14 21 17 38 19 21 17 18 20 21 17 17 14 21 17 18 20 21 17 17 14 21 17 18 20 21 17 14 21 17 18 20 21 17 14 21 17 14 21 17 14 21 17 14 21 17 14 21 17 14 21 17 14 21 17 14 21 17 14 21 17 18 20 21 14 21 18 20 21 14 21 18 20 38 45 31 13 20 38 45 31 13 20 38 45 31 13 20 38 45 31 13 20 38 45 31 13 20 38 45 31 13 20 38 21 14 20 21 14 20 21 14 20 21 14 20 21 14 20 21 21 18 20 20 22 21 21 18 20 22 21 21 18 20 22 21 20 22 20 22 20 22 20 22 20 22 20 22 20 20	COAC F) Houston 21 at 38 at 7 at 17 at 10 at 24 at 10 at 24 at 10 at 24 at 10 at 24 at 10 at 27 at 17 at 19 at 27 at 17 at 17 at 18 at 21 at 17 at 18 at 21 at 18 at 21 at 19 at 21 at 17 at 18 at 21 at 21 at 18 at 21 at 21 at 21 at 21 at 21 at 21 at 22 at 21 at 23 at 21 at 23 at 21 at 23 at 21 at 23 at 21 at 23 at 21 at 23 at 20 at 38 at 20 at 38 at 21 at 20 at 38 at 21 at 20 at 38 at 21 at 20 at 38 at 23 at 23 at 20 at 30 at 20 at	WON 4 LOST 10 COACH: Sammy Baugh Final Score Houston Opponent 21 at San Diego 7 at Kansas City 17 at Buffalo 21 at New York 17 at Buffalo 21 at Boston 10 at Buffalo 24 at Boston 10 at Oakland 19 Kansas City New York 33 New York New York 34 Denver SCORED: Houston 310 Op ANCE: Home 141,777 Aw New York New York 31 Boston 17 at 21 Oakland 19 at Buffalo 21 Denver 38 Kansas City 19 34 Denver 38 Kansas City 31 Boston 17 at Score 13 toak hand 21 Denver 38 Kansas City 20	WON 4 LOST 10 TH COACH: Sammy Baugh Final Score Houston Opponent 21 at San Diego 27 42 Oakland 28 38 at Denver 17 7 at Kansas City 28 17 muffalo 48 21 at New York 24 21 at Boston 25 10 at Buffalo 28 21 at Boston 25 10 at Buffalo 28 24 at Boston 26 13 New York 17 28 33 New York 21 28 34 Denver 10 17 35 COACH: Hugh "Bones" Taylor 16 17 at San Diego 21 27 New York 21 2

	WON 7	COAG	1968 LOST 7 CH: Wally Lemm	TIEI	0 0
Date			nal Score		Attendanc
Dute	Houston	I.H	Opponent		Attenunt
9-9	91		Kansas City	26	45,083
9-14 9-21	24 14	at	Miami San Diego	10 30	45,083 40,067 46,217
9-29	15		Oakland	24	46,098
10-6 10-13	7 16	at	Miami Boston	24	32,502
10-20 10-27	14 30	at	New York Buffalo	20	46,217 46,098 36,109 32,502 51,710 34,339 24,012 60,242 36,075 48,493
11-3	27	at	Cincinnati	17	24,012
11-10 11-17	7 38	at	New York Denver	26 17	60,242 36,075
11-28 12-7	10 35	at	Kansas City Buffalo	24 6	48,493 34,110 34,198
	4.00		The shares	17	34,198
POINTS	SCORED: HO ANCE: Hon	puston a 283.	303 Opp 383 Awa	onents ay 285,	248
			1969	-	
	WON 6	COM	LOST 6 CH: Wally Lemm	TIE	02
-					
Date	Houston		nal Score Opponent		Attendanc
9-14	17	at	Oakland	21	49.361
9-21 9-28	17 22	at	Buffalo	3 10	49,361 40,146 41,086
9-28 10-5	28		Miami Buffalo	14	40,400
10-12 10-19	17	at	Kansas City New York	24	45,805 63,841
10-26	24		Denver	24 26 21 24	45,348 19,006
11-2 11-9	0 31	at	Boston Cincinnati	24 31 20	19,006 45,298
11-16 11-23	20 32	at	Denver Miami	20 7	$ \begin{array}{r} 19,006\\ 45,298\\ 45,002\\ 27,281\\ 40,065\\ 51,923\\ 39,215\\ \end{array} $
11-27	17	a.v	San Diego New York	21	40,065
12-6 12-14	26 27			34 23	
POINTS	SCORED: H	ouston	278 Opr 420 Aw	onents ay 290.	279
		10 000		.,	
	WON 3		1970 LOST 10	TIE	D 1
		COA	CH: Wally Lemm		
Date			nal Score		Attendance
0.90	Houston		Opponent	7	45 500
9-20 9-27	19 10 20	at	Pittsburgh Miami	20	45,538 39,840
10-4 10-11	20 20	at	Cincinnati Baltimore	13	55,094
10-18	3 31		Pittsburgh	24 7 31	42,799
10-25 11-1	0	at	San Diego St. Louis	44	47,911
11-8 11-15	9 20	at	Kansas City San Francisco	24 30	49,810
11-22 11-29	14 31	at	Cleveland	28 21	74,723
12-7	10		Denver Cleveland	21	50,528
12-13 12-20	20 10	at	Cincinnati Dallas	30 52	39,840 55,094 48,050 42,799 41,427 47,911 49,810 74,723 55,733 50,528 34,435 50,504
POINTS	SCORED: H	ouston	217 Opt	onents ay 365	352
11.1 1 DI44	SANCE. NOL	10 204	AN AW	ay 000	,001
			1971		
	WON 4		LOST 9	TIE	D 1
			ACH: Ed Hughes		
Date	******	Fi	nal Score		Attendance
9-19	Houston 0	at	Opponent Cleveland	31	73,387
9-26	16		Kansas City	20	46,498 47,966
10-3 10-10	13 13	at	New Orleans Washington	13 22	54,041
10-17 10-24	7 16	at	Detroit Pittsburgh	31 23	45,885 45,872
10-31	10		Cincinnati	6	37.947
11-7 11-14	20 21	at	New England Oakland	28 41	53,155 54,705
11-21 11-28	13 24	at	Cincinnati Cleveland	28 37	99.390
12-5	29		Pittsburgh	3	37,921 37,778
12-12 12-19	20 49	at	Buffalo San Diego	14 33	35,959
	SCORED: H DANCE: Hon			ay 368	: 330


-39-

.

	WON 1	COA	1972 LOST 13 CH: Bill Peterson	TIE	D 0
Date		F	inal Score		Attendance
	Houston		Opponent		
9-17	17 13	at	Denver	30	51,656
3-24 10-1	26	at	Miami New York	34 20	77,821 51,423
10-9	07	- 24	Oakland	34	51,378 42,929
10-15 10-22	17	at	Pittsburgh Cleveland	24 23	42,929 38,113
10-29	7	at	Cincinnati	30	
11-5 11-12	17	at	Cleveland Philadelphia	20 18	61,985 34,175 41,752 46,289
11-19 11-26	10 20	at	Green Bay San Diego	23 34	41,752
12-3	10	at	Atlanta	20	00,000
12-10 12-17	17 17		Pittsburgh Cincinnati	9 61	36,528 32,482
POINTS S	SCORED: H	ousto	on 164 Opp	onents	380
ATTEND	ANCE: Hon	ne 28	5,851 Awa	ay 398	,939
			1973		
	WON 1		LOST 13	TIE	DO
COA		erson	(First Five Games)		d Gillman
Date					
Dure	Houston	I.	inal Score Opponent		Attendance
9-16	14	at		34	57.979
9-23 9-30	10	at	N.Y. Giants Cincinnati	24	57,979 51,823 39,331 34,874 32,801 61,146 43,755 52,707 37,280 68,444 27,344
10-7	26		Pittsburgh Los Angeles	36 31	39,331
10-14	20		Denver	48 42	32,801
10-21 10-28	13 14	at	Cleveland Chicago	35	43.755
11-4 11-11	31 13	at	Baltimore	35 27 23	52,707
11.18	13	at	Cleveland Kansas City	39	68,444
11-25 12-2 12-9 12-16	0		Kansas City New England Oakland	32 17	27,344 25,801 38,004 21,955
12-9	6 7	at	Pittsburgh	33	38,004
12-16 POINTS S	SCORED: H	oueto	Cincinnati 199 Opr	27 ponents	21,955
ATTEND	ANCE: Hon	ne 27	0,094 Aw	ay 373	858
			1974	-	
	WON 7	co	LOST 7 ACH: Sid Gillman	TIE	00
-					all and the second s
Date		F	inal Score		Attendance
9-15	Houston 21		Opponent San Diego	14	95 917
9-22	777	at	Cleveland	20	58,988
9-29 10-6	77		Kansas City Pittsburgh	17	28,538
10-13	10	at	Minnesota	13 51	48,006
			St. Louis		
10-20 10-27	27 34	at	Cincinnati	31 21	25,317 58,988 28,538 30,049 48,006 26,371 55,434
10-27 11-3	27 34 27	at	Cincinnati	21	26,371 55,434 47,218
10-27 11-3 11-10 11-17	27 21 20			21 22 9 3	$26,371 \\ 55,434 \\ 47,218 \\ 79,223 \\ 44,054$
10-27 11-3 11-10 11-17 11-24	27 21 20	at	Cincinnati N.Y. Jets Buffalo Cincinnati Dallas	21 22 9 3 10	26,371 55,434 47,218 79,223 44,054 49,775 41,195
10-27 11-3 11-10 11-17 11-24 12-1 12-8	27 21 20 0 13 14	at	Cincinnati N.Y. Jets Buffalo Cincinnati Dallas Pittsburgh Denver	21 22 9 3 10 10 38	26,371 55,434 47,218 79,223 44,054 49,775 41,195 47,142
10-27 11-3 11-10 11-17 11-24 12-1 12-8 12-15	27 21 20 13 14 28	at at at	Cincinnati N.Y. Jets Buffalo Cincinnati Dallas Pittsburgh Denver Cleveland	21 22 9 3 10 10 38 24	47,218 79,223 44,054 49,775 41,195 47,142 33,299
10-27 11-3 11-10 11-17 11-24 12-1 12-8 12-15 POINTS S	27 21 20 0 13 14	at at at ousto	Cincinnati N.Y. Jets Buffalo Cincinnati Dallas Pittsburgh Denver Cleveland	21 22 9 3 10 10 38	47,218 79,223 44,054 49,775 41,195 47,142 33,299
10-27 11-3 11-10 11-17 11-24 12-1 12-8 12-15 POINTS S	27 21 20 0 13 14 28 SCORED: H	at at at ousto	Cincinnati N.Y. Jets Buffalo Cincinnati Dallas Pittsburgh Denver Cleveland on 236 Opp 4,215 Awr	21 22 9 3 10 10 38 24	47,218 79,223 44,054 49,775 41,195 47,142 33,299
10-27 11-3 11-10 11-17 11-24 12-1 12-8 12-15 POINTS S	27 21 20 13 14 28 SCORED: H ANCE: Hon	at at at ousto	Cincinnati N.Y. Jets Buffalo Cincinnati Dallas Pittsburgh Denver Cleveland n 236 Opp 4,215 Awi 1975	21 22 3 10 10 38 24 24 24 24 24 24 24 24 24 24 24 24 24	47,218 79,223 44,054 49,775 41,195 47,142 33,299 282 363
10-27 11-3 11-10 11-17 11-24 12-1 12-8 12-15 POINTS S	27 21 20 13 14 28 SCORED: H ANCE: Hon WON 10	at at at oustone 26	Cincinnati N.Y. Jets Buffalo Cincinnati Dallas Pittsburgh Denver Cleveland n.236 4,215 Awn 1975 LOST 4	21 22 9 3 10 10 38 24 00nents ay 363 TIE	47,218 79,223 44,054 49,775 41,195 47,142 33,299 282 363
10-27 11-3 11-10 11-17 11-24 12-1 12-8 12-15 POINTS S ATTEND	27 21 20 13 14 28 SCORED: H ANCE: Hon WON 10	at at at oustone 26	Cincinnati N.Y. Jets Buffalo Cincinnati Dallas Pittsburgh Denver Cleveland n 236 Opp 4,215 Awi 1975 LOST 4 : O.A. "Bum" Philli	21 22 9 3 10 10 38 24 00nents ay 363 TIE	47,218 79,223 44,054 49,775 41,195 47,142 33,299 282 363
10-27 11-3 11-10 11-17 11-24 12-1 12-8 12-15 POINTS S	27 20 0 13 14 SCORED: H ANCE: Hon WON 10 CO	at at at oustone 26	Cincinnati N.Y. Jets Buffalo Cincinnati Dallas Pittsburgh Denver Cleveland n 236 Opp 4,215 Awi 1975 LOST 4 : O.A. "Bum" Philli inal Score	21 22 9 3 10 10 38 24 00nents ay 363 TIE	47,218 79,223 44,054 49,775 41,195 47,142 33,299 282 363
10-27 11-3 11-10 11-17 11-17 11-24 12-1 12-8 12-15 POINTS S ATTEND	27 20 0 13 28 SCORED: H ANCE: Hon WON 10 CO Houston	at at oustone 26 ACH	Cincinnati N.Y. Jets Buffalo Cincinnati Dallas Pittsburgh Denver Cleveland n.236 0 Opp 4,215 Awi 1975 LOST 4 : O.A. "Bum" Philli inal Score Opponent	21 22 9 3 10 38 24 sonents ay 363 TIE ps	47,218 79,223 44,054 49,775 41,195 47,142 33,299 282 363 D 0 Attendance
10-27 11-3 11-10 11-17 11-17 11-24 12-15 POINTS S ATTEND Date 9-21 9-28	27 20 0 13 14 28 SCORED: H ANCE: Hon WON 10 CO Houston 7 33	at at at oustone 26	Cincinnati N.Y. Jets Buffalo Cincinnati Dallas Pittsburgh Denver Cleveland n.236 Opp 4,215 Awi 1975 LOST 4 : O.A. "Bum" Philli inal Score Opponent New England San Diego	21 22 9 3 10 38 24 500nents ay 363 TIE ps	47,218 79,223 44,054 49,775 41,195 47,142 33,299 282 363 D 0 Attendance
10-27 11-3 11-10 11-17 11-24 12-1 12-8 12-15 POINTS S ATTEND Date 9-21 9-28 9-25	27 20 0 13 28 SCORED: H ANCE: Hon WON 10 CO Houston 7 33 19	at at oustone 26 ACH F at	Cincinnati N.Y. Jets Buffalo Cincinnati Dallas Pittsburgh Denver Cleveland n.236 Opp 4,215 LOST 4 : O.A. "Bum" Philli <i>inal Score</i> Opponent New England San Diego Cincinnati	21 22 9 3 10 10 38 24 5 5 ay 363 TIE ps 0 17 21	47,218 79,223 44,054 49,775 41,195 47,142 33,299 282 363 D 0 Attendance
10-27 11-3 11-10 11-17 11-24 12-1 12-8 12-15 POINTS S ATTEND Date 9-21 9-28 10-5 10-12 10-19	27 20 0 13 14 28 SCORED: H ANCE: Hon WON 10 CO Houston 7 33 19 40	at at oustone 26 ACH	Cincinnati N.Y. Jets Buffalo Cincinnati Dallas Pittsburgh Denver Cleveland n.236 Opp 4,215 Awr 1975 LOST 4 : O.A. "Bum" Philli inal Score Opponent New England San Diego Cincinnati Cleveland Washington	21 22 9 3 10 10 24 24 24 363 TIE ps 0 17 21 10 10	47,218 79,223 44,054 49,775 41,195 47,142 33,299 282 363 D 0 Attendance 54,212 37,662 45,321 49,984 51,911
10-27 11-3 11-10 11-17 11-24 12-1 12-8 12-15 POINTS S ATTEND Date 9-21 9-28 10-5 10-12 10-19 10-26	27 20 0 13 14 28 SCORED: H ANCE: Hon WON 10 CO Houston 7 33 19 40 13	at at at oustone 26 ACH F at at	Cincinnati N.Y. Jets Buffalo Cincinnati Dallas Pittsburgh Denver Cleveland on 236 Opp 4,215 Awi 1975 LOST 4 : O.A. "Bum" Philli <i>Sinal Score</i> Opponent New England San Diego Cincinnati Cleveland Washington Detroit	21 22 9 3 10 10 24 24 24 363 TIE ps 0 17 21 10 10	47,218 79,223 44,054 49,775 41,195 47,142 33,299 282 363 D 0 Attendance 54,212 37,602 45,321 49,984 51,911 50,084
10-27 11-3 11-10 11-17 11-24 12-1 12-8 12-15 POINTS S ATTEND 9-21 9-28 9-21 9-28 9-21 9-28 10-5 10-12 10-26 11-2 11-9	27 20 0 13 14 8 8 8 8 7 8 7 8 8 7 8 7 8 8 7 8 9 9 9 9	at at oustone 26 ACH F at	Cincinnati N.Y. Jets Buffalo Cincinnati Dallas Pittsburgh Denver Cleveland on 236 Opp 4,215 Awa 1975 LOST 4 : O.A. "Bum" Philli <i>inal Score</i> Opponent New England San Diego Cincinnati Cleveland Washington Detroit Kansas City Pittsburgh	21 22 9 3 10 10 38 24 000nent: 38 24 7 10 10 10 10 10 10 10 21 21 10 10 10 22 21 22 9 3 3 3 10 10 10 10 10 10 10 10 10 10 10 10 10	47,218 79,223 44,054 49,775 41,195 47,142 33,299 282 363 D 0 Attendance 54,212 37,662 45,321 49,984 51,911 50,084 65,449
10-27 11-3 11-10 11-17 11-24 12-1 12-8 12-15 POINTS S ATTEND Date 9-21 9-28 10-5 10-19 10-26 11-2 11-9 11-16	27 20 0 13 14 28 SCORED: H ANCE: Hon WON 10 CO Houston 7 33 19 40 13 24 17 17 20	at at at oustone 26 ACH F at at at	Cincinnati N.Y. Jets Buffalo Cincinnati Dallas Pittsburgh Denver Cleveland 0 236 0 0pp 4,215 LOST 4 : O.A. "Bum" Philli inal Score Opponent New England San Diego Cincinnati Cleveland Washington Detroit Kansas City Pittsburgh Miami	21 22 9 3 10 10 38 24 50 5 5 7 17 21 10 10 8 13 24 9 5 7 17 21 10 10 8 13 24 9 5 7 17 21 9 9 3 8 24 9 7 10 10 10 10 10 10 10 10 10 10 10 10 10	47,218 79,223 44,054 49,775 41,195 47,142 33,299 282 363 D 0 Attendance 54,212 37,662 45,321 49,984 51,911 50,084 65,449
10-27 11-3 11-10 11-17 11-24 12-1 12-8 12-15 POINTS S ATTEND Date 9-21 9-28 10-12 10-19 10-26 11-2 11-16 11-24 11-30	27 20 13 14 28 SCORED: H ANCE: Hon WON 10 CO Houston 7 33 19 40 13 40 13 24 17 17 17 20 9 19	at at at oustone 26 ACH F at at at at at	Cincinnati N.Y. Jets Buffalo Cincinnati Dallas Pittsburgh Denver Cleveland on 236 Opp 4,215 Awa 1975 LOST 4 : O.A. "Bum" Philli <i>inal Score</i> Opponent New England San Diego Cincinnati Cleveland Washington Detroit Kansas City Pittsburgh Miami Pittsburgh Cincinnati	21 22 9 3 10 10 38 24 ps 0 17 121 10 10 10 10 10 10 10 24 13 24 19 24 19 24 19 24 19 24 19 24 19 24 19 24 24 19 24 24 24 24 24 24 25 24 25 25 25 26 26 26 26 26 26 26 26 26 26 26 26 26	47,218 79,223 44,054 49,775 47,142 33,299 282 363 D 0 Attendance 54,212 37,602 45,321 49,984 51,911 50,084 65,449 49,460 51,755 51,851 59,574
10-27 11-3 11-10 11-17 11-24 12-1 12-8 12-15 POINTS S ATTEND 9-21 9-28 10-5 10-12 10-5 10-12 10-26 11-2 11-9 11-16 11-24 11-30	27 20 0 13 14 28 SCORED: H ANCE: Hon WON 10 CO Houston 7 33 19 40 40 13 24 17 17 20 9 19 27	at at at oustoo he 26 ACH F at at at at at at	Cincinnati N.Y. Jets Buffalo Cincinnati Dallas Pittsburgh Denver Cleveland n.236 Opp 4,215 Awr 1975 LOST 4 : O.A. "Bum" Philli inal Score Opponent New England San Diego Cincinnati Cleveland Washington Detroit Kansas City Pittsburgh Miami Pittsburgh Cincinnati San Francisco	21 29 310 10 38 24 ps TIE ps 0 17 221 10 8 324 19 223 13	47,218 79,223 44,054 49,775 41,195 47,142 33,299 282 363 D 0 Attendance 54,212 37,602 45,321 49,984 51,911 50,084 65,449 49,460 51,755 51,851 59,574
10-27 11-3 11-10 11-17 11-24 12-1 12-8 12-15 POINTS S ATTEND Date 9-21 9-28 10-5 10-19 10-26 11-2 11-9 11-24 11-24 11-24 11-24 11-24 11-24 11-27 11-16 11-24 11-24 11-24 11-25 POINTS S ATTEND	27 20 13 14 28 SCORED: H ANCE: Hon WON 10 CO Houston 7 33 19 40 13 40 13 24 17 17 17 20 9 19	at at at oustcone 26 ACH F at at at at at at at	Cincinnati N.Y. Jets Buffalo Cincinnati Dallas Pittsburgh Denver Cleveland n.236 Opp 4,215 Awr 1975 LOST 4 : O.A. "Bum" Philli inal Score Opponent New England San Diego Cincinnati Cleveland Washington Detroit Kansas City Pittsburgh Miami Pittsburgh Cincinnati San Francisco Oakland Cleveland	21 22 9 3 10 10 38 24 95 TIE p5 0 17 121 10 10 10 10 10 10 24 13 24 19 24 19 24 19 24 19 24 19 24 19 24 19 24 24 24 24 24 24 24 25 24 25 25 25 26 26 26 26 26 26 26 26 26 26 26 26 26	47,218 79,223 44,054 49,775 41,195 47,142 33,299 282 363 D 0 Attendance 54,212 37,602 45,321 49,984 51,911 50,084 51,911 50,084 51,851 51,851 59,574 49,618 54,020 47,934

1976 WON 5 LOST 9 TIED 0 COACH: O.A. "Bum" Phillips

Date		Attendance			
	Houston	1	Opponent		
9-12	20		Tampa Bay	0	43.911
9-19	13	at	Buffalo	3	63,667
9-26	13		Oakland	14	45,426
10-3	31	at	New Orleans	26	56,561
10-10	17		Denver	3	51,041
10-17	27	at	San Diego	30	33,327
10-24	7		Cincinnati	27	50,968
11-1	14	at	Baltimore	38	60,020
11-7	7		Cleveland	21	47,073
11-14	27	at	Cincinnati	31	59,574
11-21	16	at	Pittsburgh	32	47,947
11-28	20		Atlanta	14	41,039
12-5	10	at	Cleveland	13	60,226
12-11	0		Pittsburgh	21	52,437
POINTS S	CORED:	Houston	222 Or	ponents	





OILER HISTORICAL HIGHLIGHTS

1959

August 3 - K. S. "Bud" Adams, Jr. announces Houston's entry into the American Football League.

August 15 - A.F.L. formally organized with six cities - Los An-geles, New York, Denver, Dallas, Houston and Minneapolis-St. Paul. An-

October 18 -- John W. Breen hired as Oiler Player Personnel Director.

October 29 - Rice University refuses use of its stadium for Hous-ton's professional football team.

October 31 - Adams names the team "Oilers" - "for sentimental and social reasons."

November 22 — A.F.L. conducts first player draft. Oilers select Heisman Trophy winner Billy Cannon of L.S.U. December 8 — Oilers sign first players in Don Hitt and Tony Ban-

field, both of Oklahoma State.

1960

January 1 -- Oilers sign their first draft choice in L.S.U.'s Billy Cannon.

January 3 Oilers name former Cleveland great Lou Rymkus as first head coach.

January 8 - Los Angeles Rams file suit to establish the validity of a contract Billy Cannon signed with Rams on November 30, 1959. January 13 - Rymkus names first assistant coach in Wally Lemm,

who will coach defensive backs.

Who will control definitive occuss. January 17 — Don Suman named Administrative Assistant to the President, K. S. "Bud" Adams, Jr. January 17 — Ollers signed former Texas A&M great Charley Mil-stead to contract. January 24 — Walt Schlinkman named to Oller coaching staff as

offensive backfield coach.

February 20 - Oilers sign veteran pro quarterback George Blanda. March 8 — Houston School Board approves lease of Jeppesen Stadi-um to K. S. "Bud" Adams, Jr., and gives permission to increase seating capacity from 22,000 to 36,000.
June 21 — Court rules that Billy Cannon will play with the Houston

Oilers.

July 15 - Houston opens first training camp at the University of Houston with daily practices to be held at old Busch Field dur-

ing season. July 30 — George Blanda leads Blues to 14 - 0 intrasquad victory at Baytown.

August 6-Oilers lose, 27 - 10, to Dallas Texans in first pre-season game at Tulsa.

August 20 - Oilers defeat Denver, 42 - 3, before 18,500 in home debut at Jeppesen.

September 11 — Ollers win first regular season contest, 37 - 22, over Oakland in San Francisco. Charles Hennigan scores first Oiler TD on a 43-yard pass from George Blanda. Dave Smith scored first Oiler TD rushing on 8-yard run. Smith had 104 yards on 19 carries during game.

November 21 - Oilers draft Pittsburgh's Mike Ditka as their No. 1 choice.

December 11 Oilers clinch AFL Eastern Division title with 31 - 23 win over Buffalo in Houston. December 29 - Lou Rymkus named AFL's first Coach of the Year.

1961

January 1 - Oilers win first AFL Championship by defeating Los Angeles Chargers, 24 - 16, before 32,000 fans at Jeppesen Stadi-um. Billy Cannon was named game's MVP; Blanda completed 16 of 32 passes for 301 yards and three TD's. Winning players um. Billy Cannon of 32 passes for share: \$1,016.42.

share: \$1,016.42.
 January 14 — Oilers sign Willard Dewveall, former SMU star, who played out his option with the Chicago Bears and became first NFL player to jump leagues.
 January 31 — Harris County voters pass \$22 million bond issue to finance a new domed stadium, which will be home of the Oilers.
 March 1 — Oiler owner K. S. "Bud" Adams, Jr. announces Oilers to train for '61 season in Honolulu.
 April 25 — Assistant coach Wally Learne protection of the Oilers.

April 25 – Assistant coach Wally Lemm resigns coaching duties to enter private business.

May 21 - Don Suman named Vice-President and General Manager. July 18 - Oilers open training camp at Ellington Field prior to leaving for Honolulu.

August 12 - Oilers defeat Oakland, 35 - 17, in Honolulu.

September 9 — Otlers or regular season with a 55 - 0 rout of Oak-land at Jeppesen despite threats from Hurricane Carla.

October 16 - Wally Lemm replaces Lou Rymkus as head coach after Oilers have only a tie, one victory and three losses in five

starts. October 22 — Oilers defeat Dallas Texans, 38-7, in first our under Lemm. Blanda comes off the bench to throw three passes, kick 53-yard field goal and three PAT's. outing October 29 - Blanda sets AFL passing record: 464 yards, 1 for four TD's as Oilers defeat Buffalo, 28 - 16, in Buffalo. 18 of 32

November 19 - Blanda throws seven touchdown passes against New York in 49-13 win to set AFL record and the all-time pro record.

scenber 3 – Oilers defeat previously unbeaten San Diego, 33 - 13, before Houston's largest crowd, 37,845. Charles Hennigan caught 10 passes for 214 yards and three TD's. Blanda hits on 20 of 34 attempts for 351 yards and four TD's and kicks AFL record 55-yard field goal. December 3 -

December 10 – Billy Cannon scores five TD's (3 rushing, 2 receiv-ing); carries 25 times for 216 yards; five catches for 115 yards to account for 330 total yards offense (of team's 473) as Oilers defeat New York, 48 - 21, in Polo Grounds.

defeat New York, 48 - 21, in Fold Grounds.
 December 17 - Oilers win second straight Eastern Division crown by beating Oakland, 47 - 16, in Oakland. Oilers become first pro team in history to score over 500 points in one season with 513 points in 14 games.
 December 20 - Wally Lemm named AFL Coach of the Year.
 December 23 - George Blanda named AFL Player of the Year.
 Desember 24 - Oilars win second straight AFL hile, defeating San

December 24 — Oilers win second straight AFL title, defeating San Diego, 10 - 3, in San Diego. Billy Cannon wins MVP award for second straight year. Winning players share: \$1,724.00.

1962

February 23 - Wal Louis Cardinals. -Wally Lemm resigns to become head coach of St.

March 5 - Oilers name Frank (Pop) Ivy as head coach.

March 5 - Ollers open 1902
July 12 - Ollers open 1902
Base.
August 5 - Ollers open pre-season campaign with 33 - 2.
New York.
Sentember 9 - Ollers open regular season play with 28 - 23 win over sentember 9 - Ollers open regular season play with 28 - 23 win over sentember 9 - Ollers open regular season play with 28 - 24 win over sentember 9 - Ollers open regular season play with 28 - 24 win over sentember 9 - Ollers open regular season play with 28 - 24 win over sentember 9 - Ollers open regular season play with 28 - 24 win over sentember 9 - Ollers open regular season play with 28 - 24 win over sentember 9 - Ollers open regular season play with 28 - 24 win over sentember 9 - Ollers open regular season play with 28 - 24 win over sentember 9 - Ollers open regular season play with 28 - 24 win over sentember 9 - Ollers open regular season play with 28 - 24 win over sentember 9 - Ollers open regular season play with 28 - 24 win over sentember 9 - Ollers open regular season play with 28 - 24 win over sentember 9 - Ollers open regular season play with 28 - 24 win over sentember 9 - Ollers open regular season play with 28 - 24 win over sentember 9 - Ollers open regular season play with 28 - 24 win over sentember 9 - Ollers open regular season play with 28 - 24 win over sentember 9 - Ollers open regular season play with 28 - 24 win over sentember 9 - Ollers open regular season play with 28 - 24 win over sentember 9 - Ollers open regular season play with 28 - 24 win over 9 - 0llers open regular season play with 28 - 24 win over 9 - 0llers open regular season play with 28 - 24 win over 9 - 0llers open regular season play with 28 - 24 win over 9 - 0llers open regular season play with 28 - 24 win over 9 - 0llers open regular season play with 28 - 24 win over 9 - 0llers open regular season play with 28 - 24 win over 9 - 0llers open regular season play with 28 - 24 win over 9 - 0llers open regular season play with 28 - 24 win over 9 - 0llers open regular season play with 2

October 7 - Oilers win home opener over Buffalo, 17 - 14.
October 14 - Oilers set AFL scoring record with 56 - 17 win over New York as Blanda hits on six TD passes.

 New York as Blanda his on six 1D passes.
 December 1 — Oilers draft Arkansas' Danny Brabham as their No. 1 pick in AFL draft.
 December 15 — Oilers win third consecutive Eastern Division title, 44 - 10, over New York. Charlie Tolar gets 107 yards on 18 carries to become the first Oiler back to gain over 1,000 yards in one season. His total was 1,012 on 244 carries. Oilers compile best regular season record in club's history with 11 wins, three losses losses.

comber 23 – Oilers lose AFL title to Dallas Texans, 20 - 17, in historic six quarter game which lasted 77 minutes, 54 seconds and was football's longest game. Oilers trailed 17 - 0 at halftime but great second half left game deadlocked at 17 - 17 at end of regulation time. December

1963

January 1 - Oilers sign their No. 1 draft choice in Danny Brabham, February 14 - Pop Ivy given two-year contract as head coach and general manager.

July 11 - Oilers open training camp at Colorado Springs, Colorado.

July 11 – Ollers open training camp at Colorado Springs, Colorado. August 3 – Oilers lose pre-season opener, 27 - 10, in Denver. August 22 – Chargers defeat Oilers in pre-season game at Jeppesen, 21 - 3; first time Oilers fail to score TD at home.

September 7 - Oilers drop regular season home opener, 24 - 13, to Oakland.

1-November 1 - Oi ton in Boston. Oilers suffer worst defeat in history - 45 - 3 to Bos-

December 1 - Oilers pick their No. 1 draft choice. pick Texas' All-American Scott Appleton as

December 15 — Oilers sign All-American quarterback Don Trull of Baylor. Trull was Houston's top future draft choice in previous draft.

1964

February 2 - Oilers sign their No. 1 draft choice, Scott Appleton, to four-year contract.

March 1 - 0 jlers announce building of a new training site at Fannin and Braeswood.

May 17 -staff. - Sammy Baugh named backfield coach on Oilers coaching

[c 2 - Frank (Pop) Ivy relieved of head coach-general manager duties. Adams names Sammy Baugh the new head coach and Carroll Martin the new general manager. June 2 -

July 17 -wood. - Oilers open training camp at new site - Fannin and Braes-

August 10 1964. - Oilers defeat Boston, 38 - 7, in Boston for first win in

August 14 - Oilers Ioan Jacky Lee to Denver for two years; receive defensive lineman Bud McFadin and No. 1 draft choice.

September 8 - Oilers trade Billy Cannon to Oakland for Bob Jack-son, Sonny Bishop and Dobie Craig.

September 12 - San Diego defeats Houston, 27-21, in regular season opener.

September 13 - Rookie Sid Blanks sets AFL record with 91-yard TD run against New York in Houston. TD run against New

December 18 - Sammy Baugh resigns as Oiler head coach.
December 20 - Oilers play final game in Jeppesen Stadium, defeating Denver, 34 - 15, to end season with 4 - 10 record. Charles Hennigan catches 101st pass of season to set new all-time pro record.

December 22 cember 22 - Hugh (Bones) Taylor named Oiler head coach; Sam-my Baugh stays on staff as assistant.

December 27 - Lou Rymkus rejoins Oiler coaching staff as offensive line coach.

1965

uary 12 - AFL meeting and All-Star game shifted to Houston after racial incidents in New Orleans. January 12 -

June 5 -

and radial incidents in New Orleans. let 5 - Oilers announce they will not play in Harris County Domed Stadium because of "unrealistic lease agreement." Sign five-year lease with Rice University for use of Rice Stadium, he 22 - Ralph Neely's contract with Houston declared invalid by Oklahoma City Federal Court after University of Oklahoma tackle had signed contracts with both Houston and Dallas. June

July 17 - Oilers open 1965 training camp. August 7 - Oilers defeat New York Jets, 21 - 16, in pre-season July 17 — Otlers open 1300 training camp. August 7 — Otlers defeat New York Jets, 21 - 16, opener in Alexandria, Virginia. September 4 — Otlers defeat San Diego, 13 - 10, in L conclude undefeated five-game pre-season schedule.

in Little Rock to

September 12 - Oilers defeat New York, 27 - 21, in regular season opener. A record crowd of 52, 680 watched at Rice Stadium.
 November 27 - Oilers draft Texas' All-American Tormmy Nobis as their No.1 draft choice.
 November 29 - Oilers sign their No. 5 draft choice, fullback Hoyle

their No. 5 draft choice, fullback Hoyle Granger of Mississippi State

December 18 - Oilers conclude second straight 4 - 10 season with 42 - 14 loss to Boston in Boston.

1966

January 2 - Oilers sign top draft choices in Arkansas tackle Glen Ray Hines and L.S.U. tackle George Rice after Cotton Bowl

Ray Thirds and "Bud" Adams, Jr. names Don Klosterman as Ollers' Executive Vice-President and General Manager.
 January 18 - Oilers announce that Hugh (Bones) Taylor's contract as head coach will not be renewed.

January 29 - Wally Lemm named Oiler head coach by Klosterman. June 8 - Oilers sign Ernie Ladd; Commissioner awards Willie Frazier and Pete Jaquess to San Diego in compensation.

June 9 - The AFL and NFL announce plans to merge into one league by 1970. Common draft and championship game sched-uled immediately.

July 10 - Offers open 1966 training camp. August 2 - Offers defeat Oakland, 26 - 17, in year's first pre-season game. Attraction at Rice Stadium sponsored by Arabia Shrine

August 2 — Oilers defeat Oakland, 26 - 17, in year's first pre-season game. Attraction at Rice Stadium sponsored by Arabia Shrine Temple.
 September 3 — Oilers open regular season play with 45 - 7 home victory over the Denver Broncos. Denver was held to no first downs, an AFL record.
 November 17 — Oilers relinquish rights to Ralph Neely to Dallas. Get in return Dallas' first draft choice and two others. Teams (Dallas-Houston) announce three pre-season games with first set for Houston in 1967.

December 18 — Oliers close out '66 season with last minute 29 - 28 loss to Miami Dolphins in Miami. Worst seasonal record in his-tory of 3 wins, 11 losses. Four losses were recorded in last 30 seconds of play

1967

- First common draft between AFL and NFL; Oilers take n State All-American George Webster as their No. 1 March 14 -Michigan State All-American
- choice. March 18 Oilers sign first player from pro football's first common draft in fourth pick Roy Hopkins, a fullback from Texas South-

ern. rch 19 - Oilers release ern. rch 19 — Oilers release four veterans including quarterback George Blanda and tackle Rich Michael; both had been with club from start. Flankerback Charles Hennigan traded to San Diego for Sammie Taylor, a wide receiver from Grambling College. ril 2 — Oilers announce they will hold 1967 training camp at Schreiner Institute in Kerrville, Texas, in the heart of the hill country. Only third time in history Oilers will have trained out-ride Kaustan. March

April side Houston.

April 15 - Oilers sign their No. 1 draft choice in Michigan State's two-time All-American linebacker George Webster, July 11 - Oilers open 1967 training camp in Kerrville at Schreiner

Institute.

August 5 - Kansas City defeats Oilers in first pre-season game, 24 - 9.

September 9 Oilers drop season opener to Kansas City, 25 - 20, at Rice Stadium.

December 17 — Oilers clinch Eastern Division title with 24 - 17 win over San Diego at Rice Stadium and become first team to go from cellar to division title in one season. Accomplished with 15 rookies on the squad.

December 20 - Four Oilers named to All-AFL team. Defensive end Pat Holmes, cornerback Miller Farr, guard Bob Talamini and rookie linebacker George Webster named to AFL elite unit.

December 23 - Oiler linebacker George Webster, the number on choice from Michigan State, was unanimous choice as AFL defensive Rookie of the Year. one

December 23 — Oilers complete regular season with 41 - 10 romp over Miami Dolphins in Orange Bowl and wrap up Eastern Divi-sion Championship.

1968

- anuary 1 Oakland Raiders break open close game in second quarter and wallop Oilers, 40 7, in AFL championship game. Only Oiler TD comes in fourth quarter on pass from Pete Beathard to Charles Frazier.
- January 30 Oilers pick Ole Miss receiver Mac Haik as their first draft choice (second round) in second combined AFL-NFL col-lege draft. First choice went to Kansas City in Pete Beathard trade.

February 10 - Oiler owner K. S. "Bud" Adams, Jr. announces that Oilers will move to the Harris County Domed Stadium for the 1968 season. Contract with Rice will be settled.

June 27 — NFL players vote to strike as negotiations between owners and players falter and threaten the start of '68 training camps. Conflict arose over wages and pension plan.
July 6 — NFL owners postpone the start of all training camps until settlement of wage-pension dispute with NFL Players Association.

tion. y 8 -Oilers open 1968 training camp at Schreiner Institute in July 8 – Oilers ope Kerrville, Texas.

July 9 - Ollers sign first draft choice - Mac Ha was the last Oller rookie to sign '68 contract. Mac Haik of Ole Miss. Haik

July 10 - AFL players and owners sign two-year contract and pen-sion agreement.

July 14-NFL players and owners end dispute, open training July 14 - HTD playter camps. August 1 - Oilers defeat Washington Redskins, 9 - 3, in first pro-fessional game ever played indoors in fabulous Astrodome. Oilew and Dallas Cowboys battle in Astrodome before

August 31 – Oilers and Dallas Cowboys battle in Astrodome.
 August 31 – Oilers and Dallas Cowboys battle in Astrodome before standing room only crowd of over 55,000 with Dallas winning, 33 - 19.
 September 9 – Oilers open regular season with Monday night clash

33 - 19.
September 9 - Oilers open regular season with Monday night clash in Astrodome with Kansas City. 45,083 crowd packed Astro-dome for nationally televised contest as Kansas City held off Oilers to win. 26 - 21.
December 15 - Oilers close out disappointing season with 45 - 17 win over Boston Patriots in Astrodome. Finished season with 7 - 7 record.
December 17 - Eleven Oilers named to AFL Eastern Division All-Star squad including George Webster and Hoyle Granger for second straight vear.

second straight year.
December 23 — George Webster and Miller Farr named to All-AFL team by both Associated Press and United Press.

1969

January 12 – Joe Namath leads New York Jets to 16 - 7 upset over the Baltimore Colts in Super Bowl III in Miami's Orange Bowl. January 25 – Oiler linebacker George Webster one of four AFL players named to Pro Football Writers' Association's first com-bined All-Pro team.

bined Ail-Pro team.
 January 28 — Oilers choose Arizona State's All-American linebacker Ron Pritchard as first draft choice and pick SMU's All-American receiver Jerry LeVias in the second round.
 February 8 — Oilers' first round draft choice Ron Pritchard becomes first round draft choice in country to sign with pro team. Signs multi-year Oiler contract.
 April 3 — Head Couch With The Second Sec

first round draft choice in country to sign with pro team. Signs multi-year Oiler contract.
April 3 — Head Coach Wally Lemm opens special three-day rookie camp at Oiler practice field.
April 15 — Jim Norton, last of the original Houston Oilers, announces his retirement after nine years and Oiler owner K. S. "Bud" Adams, Jr. retires his number 43 jersey.
May 10 — Historic merger meeting of AFL-NFL sees Cleveland, Pittsburgh and Baltimore switch to AFL to form two 13-team divisions to be known as the American and National Football Conference of the National Football League.
July 14 — Oilers open re-season action with 24 - 7 win over Buffalo Bills. August 15
August 15 — Oilers come within seconds of upset win over Baltimore colts. Colts score on final play of game to win pre-season encounter, 33 - 29, in Astrodome.
September 14 — Oilers lose heartbreaking 14 + 11 decision to Dallas Comboys in Astrodome before standing room only crowd.
September 14 — Oaldand scores in final quarter to thwart Oilers' upset bid in league opener, 21 - 17. Oilers lost winning TD when Jerry LeVias dropped pass in wide open.

December 14 - Oilers need victory over Boston in Astrodome to assure playoff spot as runner-up team in Eastern Division despite 5 - 6 - 2 record, Oilers come from behind to take 27 - 23 triumph and finish with 6 - 6 - 2 record.
December 21 - Oilers lose bid for championship in humiliating 56 - 7 loss to Oakland in playoff game. Daryle Lamonica hurled six TD passes for Raiders. Kansas City defeated New York, 13 - 6, to set up all Western Division title game. Kansas City won AFL title, 17 - 7, over Oakland.
December 23 - George Webster named All-Pro for third consecutive vegager.

veamear.

1970

January 6 - Oiler General Manager Don Klosterman resigns and accepts general manager's position with Baltimore Colts. January 15 - Oiler linebacker George Webster named to Pro Football Hall of Fame's All-Time AFL defensive unit. The three-year Oiler veteran was youngest and least experienced player named to the All-Time AFL team.

to the All-Time AFL team. January 21 – Oilers trade quarterback Pete Beathard and corner-back Miller Farr to St. Louis Cardinals for quarterback Charley Johnson and cornerback Bob Atkins. January 27 – Oilers draft North Carolina Central guard Doug Wilkerson in first round of college draft. February 26 – First round draft choice Doug Wilkerson signs Oiler contract.

contract.

contract.
June 30 - Oiler veterans join NFL Players Association strike. Owners bar veterans from training camps. Dispute revolved around pension plan.
July 14 - Oilers open training camp at Schreiner Institute in Kerrville, Texas, with only rookies reporting.
August 3 - Veterans report to training camp after settlement of NFL-NFLPA pension dispute.
August 2 - Oilers dmp necessary opener to Chicage Page 12.

August 8 - Oilers drop pre-season opener to Chicago Bears, 23 - 13, in Astrodome.

August 29 — Oilers enjoy one of team's greatest victories in history as they crush Dallas Cowboys, 37 - 21, in Astrodome as Jerry LeVias has great night with three touchdowns in game. September 20 — Oilers open NFL season with 19 - 7 triumph over

LeVias has great night with three touchdowns in game.
September 20 — Oilers open NFL season with 19 - 7 triumph over Pittsburgh in Pittsburgh as Charley Johnson passes to Jerry LeVias for two touchdowns.
November 1 — Oiler Head Coach Wally Lemm, who led Oilers to AFL title in 1961 and to Eastern Division title in 1967, announces he will retire at the end of 1970 season.
December 13 — Oilers end one of poorest seasons in club's history with 3 - 10 - 1 record with 52 - 10 defeat by Dallas Cowboys in Dallas. Club was riddled with injuries throughout season.
December 18 — Oilers trade Doug Wilkerson, the team's No. 1 draft choice in 1970 to San Diego for former Oiler tight end Willie Frazier.

Frazier.

1971

January 21 — Oiler owner K. S. "Bud" Adams, Jr. names Ed Hughes to be the sixth head coach in Oiler history. Hughes, 43, was offensive backfield coach with the San Francisco 49ers and was signed to a five-year contract.
 January 28 — The Oilers, who pick third behind Boston and New Orleans in the college draft, select quarterback Dan Pastorini of Santa Clara in the first round and grab quarterback Lynn Dickey of Kansas State in the third round.
 January 26 — Oilers trade summing back Heads Concernent to T

January 26 - Oilers trade running back Hoyle Granger, tackle Terry Stoepel and defensive end Charles Blossom to New Orleans for defensive tackle Dave Rowe and wide receiver Ken Burrough.
 February 14 - Oiler owner K. S. "Bud" Adams, Jr. named Bob Brodhead as general manager. Brodhead was former player and controller with Cleveland.

March 3 - Ed Hughes completes his coaching staff with hiring of defensive backfield coach Burnie Miller. Miller joins Walt Schlinkman, Fran Polsfoot, Ernie Zwahlen, George Dickson and Walt Yowarsky on Oiler staff. Trainer Bobby Brown is released from his duties.

March 28 - Jess Thompson named Director of Scouting.

April 2 – General Manager Bob Brodhead resigns position with Oilers after only one month on job.

April 7 — Oilers hire Warren Araia as trainer, April 8 — Ed Hughes and his staff get first look at rookies with special three-day rookie camp. April 27 — Oilers trade cornerback Leroy Mitchell to Denver Bron-cos for safety John Charles.

Cos for safety John Charles.
 May 5 - Oilers name John W. Breen as general manager replacing Bob Brodhead. Breen was the first employee hired by Oiler own-er K. S. "Bud" Adams, Jr. in 1959 when the American Football League was formed.
 May 15 - Oilers trade linebacker Olen Underwood to Denver for guard Bob Young.

June 3 - Oilers get linebacker Dave Olerich from St. Louis for draft choice.

June 15 - Oilers trade offensive tackle Glen Ray Hines, linebacker Jess Lewis and a second round draft choice to New Orleans for defensive tackle Mike Tilleman.

24 - Oilers' number one draft choice, Dan Pastorini of Santa June Clara, signs contract.

July 9 - Oilers open training camp at Schreiner Institute in Kerrville, Texas, and begin 12th season.
July 27 - Oilers trade wide receiver Jerry LeVias to San Diego Chargers for 6-8, 300-pound offensive tackle Gene Ferguson and 6-8, 290-pound defensive tackle Ron Billingsley.
July 31 - Oilers battle Los Angeles Rams in Hall of Fame game in Canton, Ohio with Rams winning 17 - 6. Rookie Lynn Dickey impressive in his pro debut.

August 6 — Oilers trade rookie offensive tackle Larron Jackson and draft choice to Denver for rookie cornerback Cleo Johnson.

draft choice to Denver for rookie cornerback Cleo Johnson.
August 9 — Oilers open home season with 35 - 6 walloping of New York Giants in the Astrodome.
October 26 — Oilers trade running back Joe Dawkins to Denver for running back Dick Post. Also trade tight end Willie Frazier to Kansas City for running back Robert Holmes and a draft choice.
October 31 — First victory of season comes against Cincinnati as Ken Houston runs interception back 48 yards for game's only TD as Oilers win 10 - 6 in Astrodome.
November 16 — Offensive line coach Ernie Zwahlen fired by Oiler General Manager John Breen. Scout King Hill brought in to work with young ouarterbacks.

General Manager Journ Stream With young quarterbacks.

December 12 — Safety Ken Houston ties all-time pro record for touchdowns on interceptions with theft against Buffalo in Oilers' 20 - 14 victory. Houston tied record of seven set by Erich Barnes of Cleveland and Herb Adderley of Dallas.
 December 14 — Head Coach Ed Hughes fires offensive backfield coach Walt Schlinkman and equipment manager Johnny Gon-rales.

zales.

zales.
December 19 - Oilers close out '71 season with third straight victory by blasting San Diego, 49 - 33, for highest point production since 1963. Ken Houston establishes all-time pro record with two touchdowns on interceptions. The five-year veteran intercepted successive John Hadl passes in the third quarter and returned them for touchdowns of 35 and 29 yards to run his career total to 9. His four returns of interceptions for TD's in one year is also an NFL record.
December 22 - Oiler owner K. S. "Bud" Adams, Jr. announces that Head Coach Ed Hughes' contract has been terminated by mutual agreement. A settlement was reached on the remaining four.

agreement. A settlement was reached on the remaining years of Hughes' contract. four

years of Hugnes' contract.
 December 24 — Oiler defensive end Elvin Bethea and safety Ken Houston are named to AFC Pro-Bowl squad. It was second straight year for Houston.
 December 30 — Oilers name former Florida State and Rice Universi-ty coach Bill Peterson as their new head coach.

1972

January 8 — Joe Madro, a veteran of 17 pro coaching seasons, joined the Oiler coaching staff as offensive line coach.

the Otler coaching staff as offensive line coach.
February 1 - Greg Sampson, a 6-5¹/₂, 265-pound defensive from Stanford was Houston's No. 1 draft choice.
March 21 - K. S. "Bud" Adams, Jr. spearheaded a drive which landed the 1974 Super Bowl game for Houston. The game will be played in Rice Stadium on January 13, 1974.
April 9 - Walt Schlinkman named by Oilers as Director of Player Personnel and Scouting.
Jung 8 - Ken Houston named hest strong safety in pro football by

June 8 - Ken Houston named best strong safety in pro football by Pro Football Weekly. July 8 - Oilers sign No. 1 draft choice Greg Sampson of Stanford to

multi-year contract.

August 16 - Ollers trade quarterback Charley Johnson to Denver Broncos for undisclosed high draft choice.
 August 19 - Ollers defeat Green Bay Packers, 20 - 3, in Astrodome Tor first pre-season victory of 1972.
 August 24 - Search riser pusctohealt Lunn Dicken suffers a bin

Tor first pre-season victory of 1972.
August 24 — Second-year quarterback Lynn Dickey suffers a hip unjury that sidelines him for the '72 season. Oilers defeated St. Louis Cardinals, 33 - 24, in Astrodome for second straight pre-season win.
September 11 — Oilers tie New Orleans, 14 - 14, in Astrodome and finish pre-season slate with 2 - 2 - 1 record.
October 1 — Oilers stun Joe Namath and New York Jets, 26 - 20, in the Astrodome for only victory of 1972 season.
October 25 — Oilers trade Ron Pritchard and Charlie Joiner to Cin-cinnati for running backs Paul Robinson and Fred Willis. Also trade linebacker George Webster to Pittsburgh for wide receiver Dave Smith.
December 23 — Guy Murdock, Oilers' rookie center, named to UPI's NFL All-Rookie team.

1973

from Balti-

January 29 – Oilers acquire All-Pro center Bill Curry from Balti-more for guard Tom Regner and Oilers' third round draft choice. January 30 – Oilers draft Tampa's giant defensive end John Matus-zak, 6-7, 282, in first round of 1973 draft. Oilers take running back-quarterback George Amundson of Iowa State in first round choice acquired from Atlanta for Mike Tilleman.

March 2 – Veteran coach and front office executive Sid Gillman accepts position of Executive Vice-President and General Mana-ger of Houston Oilers, replacing John Breen, who retired.

rch 9 - Bruce Beatty named defensive line coach by Oilers. Had been on New England Patriots' staff for past four seasons. March 9 -

March 13 - Andy Bourgeois named special teams coach by Ollers. First year in pros after coaching at T.C.U.
 March 21 - Ollers trade defensive tackle Ron Billingsley and quarterback Kent Nix to New Orleans Saints for quarterback Edd Hargett, linebacker Tom Stincic and tight end Dave Parks.

April 17 – Oilers acquired return specialist Alvin Haymond from Washington Redskins for conditional draft choice.

April 18 — Ollers trade seventh round draft choice to Chicago Bears for linebacker Larry Rowden, a third-year pro from Houston.

April 24 - Oilers trade cornerback Jim Tolbert to St. Louis Cardi-nals for linebackers Mike McGill and Jim Hargrove.

May 7 — Oilers swap second round draft choice to Buffalo for defensive end Al Cowlings.
 May 9 — Oilers trade first and third round draft choices to Dallas. Cowboys for defensive end Tody Smith and wide receiver Billy

Parks.

May 15 - Ollers claim former University of Houston great Gus Hol-lomon off waivers from the New York Jets. 15 -

May 15 — Oilers trade all-pro safety Ken Houston and No. 5 draft choice to Washington Redskins for defensive end Mike Fanucci, wide receiver Clifton McNeil, offensive tackle Jim Snowden, safety Jeff Severson and tight end Mack Alston.

June 20 - No. 2 draft choice George Amundson of Iowa State signs with Oilers.

July 5 - No. 1 draft choice John Matuszak signs with Oilers. August 23 - Oilers upset Dallas Cowboys, 27 - 24, in an exhibition game in Houston for Oilers' first win in last 15 games.

September 16 - Otlers open 1973 season with 34 - 14 loss to New York Giants.

October 16 - Bill Peterson fired as head coach of Oilers after 48 - 20 loss to Denver, making Peterson's regular season record in one and one-half years 1 - 18. Sid Gillman assumes dual role of General Manager-Head Coach for the rest of year.
 November 5 - Oilers win only game of 1973 season, 31 - 27, over Baltimore Colts as Lynn Dickey completes 22 of 32 passes for 240 used and these toughdours

340 yards and three touchdowns.

December 16 — Oilers end second straight 1 - 13 season with 27 - 24 loss to Cincinnati.

December 19 - Oiler defensive end Elvin Bethea named to Pro Bowl team for third straight year.

1974

- January 18 Sid Gillman announces decision to remain as General Manager-Head Coach for at least one more season, ending specu-lation that a new head coach would be named.
- Richie Pettitbon, a former NFL defensive back with Los Angeles, and Washington, joins Oilers as defensive February 2 -Chicago, Los Ar backfield coach.

February 8 - Former New Orleans and New York Jets coach Ed Biles joins Oilers as defensive assistant.

Bibles Joins Oners as decremente assistant.
 February 9 - Oiler center Bill Curry assumes duties as President of the National Football League Players' Association.
 March 7 - O. A. "Bum" Phillips, a veteran Texas high school and college coach who was with Sid Gillman at San Diego, is hired by Oilers as defensive coordinator.

March 15 - Oregon State assistant coach Sam Boghosian named

March 15 - Oregon State assistant coach Sam Bognosian nai special teams coach of the Houston Oilers.
April 20 - NFL owners, meeting in New York, vote in sweep rule changes designed to open up the game with more offense vote in sweeping

April 30 – Oilers announce new location of training site at Sam Houston State University in Huntsville, located about 70 miles north of Houston. Training camp is tentatively scheduled to be-gin July 6.

gin July 6.
May 24 - Oiler sannounce loss of \$459,281.00 for fiscal year 1973.
July 6 - Oiler rookies report to training camp amid pickets carried by Oiler veterans who were members of the National Football League Players' Association. The NFLPA went on strike against the owners officially on July 1.
July 20 - Oiler rookies beat the minor league San Antonio Toros, 13 - 7, in Alamo Stadium in the first game ever played between the two teams.

August 3 - Ollers win first opening pre-season game since 1969 with 16 - 7 victory over the New York Giants. The game was played mostly with rookies and free agents since the veterans were on strike.

August 11 - NFLPA strike ends for 14-day "cooling off" period and Oiler veterans report to camp.

August 15 - Ollers acquire veteran running back Vic Washington Trom San Francisco for a first round draft choice in 1976 and a third round pick in 1977.
 August 27 - Oiler trainer Bobby Gunn announces resignation; Charlie Henry and Jerry Meins are named co-trainers to replace bim

Charlie Henry and Jerry Meins are named co-trainers to replace him.
 August 28 — Oiler tackle John Matuszak tries to jump his contract and sign with World Football League Houston Texans. Oilers obtain temporary restraining order and present it to Matuszak at Texans' game with New York Stars. Matuszak is put on inactive list until trial.
 September 5 — Oilers and WFL Texans meet in court over John Matuszak dispute

Matuszak dispute.

- September 9 State District Judge Arthur Lesher grants temporary injunction against John Matuszak playing for any other team than Ollers until further court hearings. Matuszak remains on imagina liet than Oilers inactive list.
- September 15 Oilers open regular season with 21 14 win over San Diego, Houston's first regular season home victory since October 1, 1972.
 October 22 Oilers trade John Matuszak and No. 3 draft choice to Kansas City for Curley Culp and No. 1 draft choice, ending court battle and giving Houston an experienced veteran at middle guard. guard.
- October 27 Oilers break five-game losing streak with 34 21 win over Cincinnati in Curley Culp's first game as an Oiler. Houston would go on to win four in a row and six of its last eight games.
 December 15 Oilers defeat Cleveland for first time in history, 28 24, and complete a 7 7 season, the best in Houston since 1968 1968.

- 1975 wary 2 Assistant General Manager Dan Downs resigns, citing differences with Head Coach-General Manager Sid Gillman as his January reason.
- January 25 O. A. Phillips named Oiler head coach by Sid Gillman, who says he will remain in single role as general manager.
- January 28 Oilers pick Jackson State linebacker Robert Brazile in the first round of the NFL draft. Brazile was the sixth player picked in the draft. Houston also took Texas A&I running back Don Hardeman in a later first round selection, and chose kansas wide receiver Emmett Edwards in the second round.
- February 14 Sid Gillman leaves Oilers as general manager by mutual consent with owner Bud Adams. O. A. Phillips adds title of general manager to head coaching duties.
- 18 Tom Williams, formerly executive assistant who with the Oilers as a scout, is named assistant general February 18 started wi manager.
- July 19 -Texas. Rookies report to Oiler training camp at Huntsville,
- July 25 Veterans scheduled to report to training camp.
- August 2 Rookies Emmett Edwards of Kansas, Robert Brazile of Jackson State and Don Hardeman of Texas A&I are Oiler rookies participating in College All-Star game against World Champion Pittsburgh Steelers in Chicago.
- September 14 Coach Bum Phillips and his Oilers close out first pre-season campaign with 3 3 record by beating Chicago Bears, 24 13, in Chicago.
- 24-13, in Chicago.
 September 20 Seven rookies make Oilers' 43-man squad draft choices Robert Brazile, linebacker from Jackson State; fullback Don Hardeman of Texas A&I; wide receiver Emmett Edwards of Kansas; defensive back Mark Cotney of Cameron State; tight end John Sawyer of Southern Mississippi and free agents defensive back Greg Stemrick of Colorado State and linebacker Ted Thompson of Southern Methodist.
- September 22 Oilers open 1975 NFL season with 7 0 win over New England Patriots. Only TD was fumble return for score by Oilers' Willie Germany in first quarter.
- tember 29 Oilers open home NFL season with 33-17 win over San Diego. Curley Culp scored first TD of career with 38-yard return of fumble. September 29 -
- October 3 Oilers sign defensive end Bubba Smith and the former All-Pro end with Baltimore is united with brother Tody on Oiler squad.
- October 6 Oilers lose first regular season game, 21 19, to Cincin-nati in Astrodome. Oilers had led 17 7 in third quarter and then missed TD on four shots from Bengal one-yard line.
- October 13 Houston scores its first win in history over Cleveland in Cleveland, with 40 10 triumph.
- October 20 Oilers come from behind to defeat Washington, 13-10, for first win ever over NFC team. Win was in the Astrodome.
- October 26 Oilers make it two in a row over NFC opponent with 24 8 rout of Detroit in the Astrodome.
- November 3 Oilers whip Kansas City for first time since 1967, 17-13, and first time in Arrowhead Stadium to run season's record to 6 1. November 10 Pittsburgh scored in final two minutes to break 17 17 tie and hand Oilers 24 17 loss in Pittsburgh.
- November 17 Oilers rebound from Pitt loss with Pittsburgh. November 17 Oilers rebound from Pitt loss with 20 19 win over Miami as Billy Johnson ties all-time pro record for TD's in one season on returns. Billy has three on punts and one on kickoffs. He broke a punt return for 83 yards against Dolphins. Ronnie Coleman made great seven-yard run for winning TD with less than two minutes to play. Standing-room-only crowd in the Astrodome.
- November 25 Oilers lose Monday night showdown return battle with Pittsburgh, 32 9, and see tille hopes dim.
 December 1 Cincinnati eliminates Oilers from playoff picture with 23 19 win in rain in Cincinnati.

December 8 — Oilers bounce back from two straight losses to defeat San Francisco, 27 - 13, to complete sweep of NFC teams in '75. Billy Johnson missed all-time return record when he missed TD by one yard, returning punt 76 yards to 49er one-yard line.

cember 15 – Oilers score on game's final play to nip Oakland, 27-26, for first win over Raiders since 1966. Dan Pastorini passed two yards to tight end Mack Alston for the score and Skip Butler kicked the extra point. Oakland had won eight straight games from the Oilers. December

December 22 – Oilers close out finest season since 1962 with 21 - 10 win over Cleveland giving Coach Bum Phillips a 10 - 4 - 0 record his first year as a head coach. Oilers set a new home attendance record, averaging 48,000 in seven home games.

December 31 - U.S. District Judge Earl F. Larson declared the Pete Rozelle Rule was illegal thus making the option-compensation clause out for NFL teams.

1976

- nuary 27 NFC All-Stars come from behind to nip AFC All-Stars in annual Pro Bowl game in New Orleans' Superdome but Oilers' Billy Johnson named MVP of game, Set new records for returns including 90-yard TD gallop with punt. Oilers had five players Curley Culp, Elvin Bethea, Ken Burrough, Dan Pastorini and Billy Johnson. Pastorini passed 64 yards to Burrough for AFC January 27 score
- January 30 uary 30 - Oiler assistant coach Sam Boghosian resigns to accept coaching position with expansion team Seattle.
- pruary 4 Oiler assistant Larry Peccatiello resigns to accept coaching position with expansion team Seattle. February
- February 10 Wade Phillips, son of Head Coach Bum Phillips, named to Oiler coaching staff as linebacker coach. Phillips had been an assistant at University of Kansas.
- March 15 Veteran coach Ken McCullough named offensive line coach by Bum Phillips. McCullough had been coaching in Canada for the past five seasons.
- April 1 Oilers lose Fred Hoaglin, Mark Cotney and Jesse O'Neal in NFL expansion draft.
- ril 2 Oilers trade quarterback Lynn Dickey to Green Bay for quarterback John Hadl, cornerback Ken Ellis, draft choices and cash. One of the biggest trades in Houston Oiler history. April 2 -

ril 9 — Oilers make Mike Barber of Louisiana Tech their number one pick in the 1976 college draft. Oilers did not have first round selection, so Barber was picked in 2nd round or 48th player in draft selected. Barber is a tight end. April 9

June 1 Oilers acquire veteran wide receiver Otis Taylor from Kansas City for future draft choice.

June 20 - Oilers sign veteran safety Mike Weger, who played out his option with Detroit after eight seasons.

July 14 - Otlers report to training camp at Sam Houston State University in Huntsville, Texas.

versity in Huntsville, Texas.
September 4 — Jim McLemore, Oiler public relations director, is stricken with a fatal heart attack just hours before the Houston-Dallas pre-season game at Texas Stadium.
September 4 — Oilers fall to Dallas in overtime, 26-20, to complete 0-6 pre-season play. It was the Oilers' second overtime loss.
September 12 — Oilers take field against Chargers knowing a win would give them a share of the Central Division lead, but after being hit with a rash of injuries, bow 30-27. Loss was first of six in a row.

November 28 — Oilers defeat Atlanta Falcons 20-14 in the Astro-dome to snap six-game losing streak.
 December 11 — Pittsburgh defeats Oilers in season finale to win AFC Central Division title. Oilers finish 1976 campaign at 5-9.

1977

January 14 — Head coach and general manager O.A. "Bum" Phillips announces the appointment of Ken Shipp as offensive coordin-ator with King Hill becoming receiver coach, and appointment of Joe Bugel as offensive line coach.

February 2 Pat Peppler is named assistant general manager of the Oilers.

May 3 - Oilers draft offensive tackle Morris Towns of Missouri as its first-round pick, and select offensive guard George Reihner of Penn State in the second round.

July 17 — Houston Oilers open training camp at Stephen F. Austin State University in Nacogdoches, Texas.

BUM PHILLIPS ON WHY HE DOESN'T GO TO THE SUPER BOWL:

"The only way I'd like to be at the Super Bowl is wearing a bench pass."

OILER CHAMPIONSHIP GAMES

Jeppesen Stadium - Houston, Texas Sunday, January 1, 1961

HOUSTON 24, LOS ANGELES 16 - Quarterback George Blanda passed 88 yards to halfback Billy Cannon to put the clincher on the game and give the Houston Oilers the first American Football League Championship in history, 24-14, over the Los Angeles Chargers before 32,000 fans at Jeppesen Stadium.

77 $_{7-24}^{0-16}$ Los Angeles HOUSTON 10 . 0 . . .

Attendance: 32,000

Team Statistics

										OILERS	Chargers
First Downs										17	21
Net Yards Gained		14	14		1	1				401	333
Net Yards Rushing	1.	12		6		÷	4	÷		100	162
Net Yards Passing										301	171
Passes	.,				1	÷		4	٠.	32-16-0	41-21-2
Punts			16	4	4	÷			14	5-34.0	4-41.0
Fumbles - Lost			+	+	-		+			2-0	2-0
Yards Penalized	۰.	1.4	1					14		4-54	3-15

Individual Statistics

Rushing

Oilers - Cannon 18 for 50, Smith 19 for 45, Hall 3 for 5. Chargers - Lowe 21 for 165, Ferguson 4 for 11, Ford 2 for -5, Kemp 6 for -9.

Passing

Oilers — Blanda 16 of 31 for 301 yards, 3 TD; Cannon 0 of 1. Chargers — Kemp 21 of 41 for 171 yards, 2 interceptions.

Receiving

Oilers — Cannon 3 for 128, Hennigan 4 for 71, Smith 5 for 52, Groman 3 for 37, Carson 1 for 13. Chargers — Kocourek 3 for 57, Norton 6 for 55, Womble 6 for 29, Ferguson 2 for 19, Flowers 1 for 6, Lowe 3 for 5.

Balboa Stadium – San Diego, California

Sunday, December 24, 1961

HOUSTON 10, SAN DIEGO 3 - The Houston Oilers captured their second straight American Football League Championship with a 10-3 triumph over the San Diego Chargers at Balboa Stadium in one of pro football's roughest contests of all time. Thirteen players went to the sidelines with injuries. The only touchdown of the game was a 35-yard pass from George Blanda to Billy Cannon.

HOUSTON 00 30 7 San Diego Ó Hou — Blanda 46 field goal. Hou — Cannon, 35 pass from Blanda (Blanda kick). S.D. — Blair 12 field goal.

Attendance: 29.556

 $\begin{array}{r} 0 - 10 \\ 3 - 3 \end{array}$

			1.4	68	а.	ч.	3	Lat.	UR:	su	(CS	the second second	
												OILERS	Chargers
First Downs										4	4	18	15
Net Yards Gained					4							256	256
Net Yards Rushing						÷	÷.			÷		96	79
Net Yards Passing												160	177
Passes												41-18-6	32-17-4
Punts	-	•			÷			+	٠	٠	+	4-41.5	6-33.3
Fumbles - Lost		•		. •			٠	.+	3	•		5-1 5-68	2-2
Yards Penalized								٠			1	0-08	10-106

Individual Statistics

Rushing

Oilers - Tolar 16 for 52, Cannon 15 for 48, Blanda 2 for -4. Chargers - Roberson 8 for 37, Lowe 5 for 30, Lincoln 3 for 7, Kemp 4 for 5.

Passing

ers — Blanda 18 of 40 for 160 yards, 5 interceptions, 1 TD; Groman 0 of 1, 1 interception. Oilers -Chargers - Kemp 17 of 32 for 226 yards, 4 interceptions.

Receiving

Oilers — Cannon 5 for 53, Henring McLeod 1 for 20, Dewveall 2 for 10, Tolar 2 for 2. Chargers — Kocourek 7 for 123, Norton 3 for 48, Flowers 2 for 17, Roberson 1 for 11, Lowe 1 for 10, Scarpitto 1 for 9, Hayes 1 for 5, Lincoln 1 for 3.

Jeppesen Stadium - Houston, Texas Sunday, December 23, 1962

DALLAS 20, HOUSTON 17 - The Dallas Texans used a 25-yard field goal by Tommy Brooker to end the longest game in pro foot-ball history in the sixth quarter and defeated the Houston Oilers, 20-17, to win the American Football League Championship. The regulation game ended 17-17 after the Oilers had erased a 17-0 Dallas halftime lead. The game lasted two hours and 54 minutes.

Dallas	3	14	0	0	0	3 - 20
HOUSTON		0	7	10	0	0 - 17
Dal - Brooker 16 field g			(Dana)	have been		

Haynes, 28 pass from Dawson (Brooker kick). - Haynes, 2 run (Brooker kick). - Dewveall, 15 pass from Blanda (Blanda kick). - Blanda 31 field goal. - Tolar, 1 run (Blanda kick). - Brooker 25 field goal. Dal -Dal -

Hou -

Hou -

Hou

Dal -

Attendance: 37,981

Team Statistics

												OILERS	Texans
First Downs						4	2	2	2		4	21	19
Net Yards Gained	1	4	Ç,			ú,		2			2	359	237
Net Yards Rushing		*		4		-	÷	G.		÷		98	199
Net Yards Passing												261	88
Passes												46-23-5	14-9-0 8-31.2
Punts	•	•		•	٠	٠	•	•	•	э		3-39.3	2-1
Fumbles - Lost	1	1		1	1		•	1		1		6-50	6-42
Yards Penalized	. *				14	19	•		+	+		0-00	0-42

Individual Statistics

Rushing

Oilers – Tolar 17 for 58, Cannon 11 for 37, Smith 2 for 3. Texans – Spikes 11 for 77, McClinton 24 for 70, Haynes 14 for 26, Dawson 5 for 26.

Passing

Oilers — Blanda 23 of 46 for 261 yards, 5 interceptions, 1 TD. Texans — Dawson 9 of 14 for 88 yards, 1 TD.

Receiving Oilers — Dewveall 6 for 95, McLeod 5 for 70, Cannon 6 for 54, Hennigan 3 for 37, Tolar 1 for 8, Smith 1 for 6, Jamison 1 for 9. Texans — Haynes 3 for 45, Arbanas 2 for 21, Spikes 2 for 24, McClinton 1 for 4, Bishop 1 for -6.

Oakland Coliseum - Oakland, California

Sunday, December 31, 1967

OAKLAND 40, HOUSTON 7 - The Oakland Raiders ended the Houston Oilers Cinderella story with a 40-7 walloping in the American Football League Championship game. Houston had become the first team in history to go from the cellar to a division title in one season and it was accomplished with fifteen rookies on the squad.

HOUSTON Oakland	•	1	•	•		•	ġ	•	•	-	•	-	ċ	•		03	0 14	0 10	$7-7 \\ 13-40$
Oak - Bland Oak - Dixor	la	36	79	fin	el in	d (B	oa la:	l. no	la	k	die	k).					
Oak - Koco	ur	e	k.	1	7	D	as	s	fr	0	m	I	a	m	or	ica (Blanda	kick).	

Oak — Kocourek, 17 pass from Lamonica (Blanda kick). Oak — Lamonica, 1 run (Blanda kick). Oak — Blanda 40 field goal. Oak — Blanda 42 field goal. Hou — Frazier, 5 pass from Beathard (Wittenborn kick). Oak — Blanda 36 field goal. Oak — Miller, 12 pass from Lamonica (Blanda kick).

Attendance: 53,330 Team Statistics

I Guill De	ACTO LANCE	
	0	ILERS Raiders
First Downs		11 18
Net Yards Gained		146 364
Net Yards Rushing		38 263
Net Yards Passing		108 101
Passes		5-15-1 26-10-0
Punts	1	
Fumbles - Lost	2.2.4	4-2 0-0

Individual Statistics Rushing


Dilers — Granger 14 for 19, Campbell 6 for 15, Blanks 1 for 6, Beathard 1 for -2.
kaiders — Dixon 21 for 144, Banaszak 15 for 116, Lamonica 5 for 22, Biletnikoff 1 for -10, Todd 4 for -8, 2 for -1.

Passing

Dilers — Beathard 15 of 35 for 142 yards, 1 interception, 1 TD. Raiders — Lamonica 10 of 24 for 111 yards, 2 TD; Blanda 0 of 2.

Receiving

Dilers — Frazier 7 for 81, Reed 4 for 60, Taylor 1 for 6, Campbell 2 for 5, Granger 1 for -10.
Raiders — Miller 3 for 32, Cannon 2 for 31, Biletnikoff 2 for 19, Kocourek 1 for 17, Dixon 1 for 8, Banaszak 1 for 4.



HOUSTON OILERS' ALL-TIME DRAFT LISTS

	196	i0	
Player	Pos.	School	Statu:
Peter Arena Dick Bass William Bohler Larry Cadwell BILLY CANNON DOUG CLINE DeJustice Coleman	HB T HB LB	Northwestern College of Pacific St. Ambrose Louisville LOUISIANA STATE CLEMSON Illinois	OILERS Ram: OILERS OILERS OILERS OILERS
Bob Crandall	HB C G	New Mexico Hardin-Simmons Illinois North Texas State	OILERS OILERS
George Herring Don Hitt	QBE	Oklahoma State Pepperdine Montana CINCINNATI	OILERS OILERS Eagles
JACKY LEE Bruce Maher Don Mattson Mike McGee	HB T	CINCINNATI Detroit Southern California Duke	OILERS Lions Cardinals
Hugh McInnis	ETE	Mississippi State Cincinnati New Mexico State Alabama	Cardinals Lions OILERS
Gene Prebola	T T	Boston University Michigan State Texas Christian	Raiders Colts OILERS Giants
Robert Simms	QB T FB	Rutgers Missouri McNeese State George Washington	OILERS
BOB WHITE	FB	OHIO STATE Syracuse	OILERS Bears

SECONDARY SELECTIONS

Clair Branch	RB Texas-Austin HB Miami (Ohio)	OILERS
Stan Fanning	DE Idaho	Bears
Don Cochran	. T Jackson State	
Dave Graham	HB Missouri	Eagles
Lowell Hughes	QB Kent State	OILERS
Jim Marshall RON MORRISON	DT Ohio State	Browns
Jerry Muennink	. C Texas-Austin	DNP
Paul Oglesby	, E Kansas	OILERS
Bob Peterson	. G KENTUCKI	OILERS
Bob Towns	. E Georgia	OILERS
Jim Welch	HB Southern Methodist HB Panhandle A&M	Colts
	The second of the second	OIDDIED

1961

Round Player Pos. School 1 Mike Ditka E Pittsbur 2 TOM GOODE C MISSIS 3 WALTER SUGGS T MISSIS 4 Bobby Walden HB Georgia 5 Monte Lee LB Texas-A 6 Jake Gibbs QB Mississig 7 Dick Reynolds T North C 8 Houston Antwine G Souther 9 Ralph White T Bowling 10 Charles Lee C Lowa	gh Bears SIPPI STATE OILERS SIPPI STATE OILERS
2 TOM GOODE C MISSIS	SIPPI STATE OILERS
	SIDDI STATE OILEDS
3 WALTER SUGUS T MISSIS	
4 Bobby Walden HB Georgia	Vikings
5 Monte Lee LB Texas-A	ustin Cardinals
6 Jake Gibbs QB Mississig	opi Baseball
7 Dick Reynolds T North C	arolina State OILERS
8 Houston Antwine G Souther	Green OILERS Green OILERS VE CHRIST. OILERS
9 Ralph White T Bowling	Green OILERS
10 Charles Lee C Iowa	Steelers
10 Charles Lee C Iowa 11 Robert Bird G Bowling 12 BOB McLEOD E ABILEN	Green OILERS
12 BOB McLEOD E ABILEN	VE CHRIST. OILERS
13 Gerald Hinton G Louisian	na Tech Canada
12 BOB McLEOD E ABILEN 13 Gerald Hinton G Louisiar *14 Jimmy King T Clemsor 15 Dennis Ferriter C Marquei 16 Larry Wood HB Northw 17 Sam Fewell T South C 18 Mike Grimsley HB Michiga 19 Myron Pearson HB Colorad 20 Lewis Johnson HB Florida *21 Ron Miller G Wiscons	a Cardinals
15 Dennis Ferriter C Marquet	tte
16 Larry Wood HB Northw	estern Canada
17 Sam Fewell T South C	arolina Bears
18 Mike Grimsley HB Michiga	n State Colts
19 Myron Pearson HB Colorad	o State
20 Lewis Johnson HB Florida	A&M Packers
*21 Ron Miller QB Wiscons 22 BOB KELLY E NEW M	in Rams
22 BOB KELLY E NEW M	EXICO STATE OILERS
*23 James Anderson FB Mississip	opi 49ers OILERS
24 Ken Gregory E Whittier	OILERS
*25 Jack Kreider HB Tulsa	and a second second second
*26 Don Fuell QB Mississi	ppi Southern OILERS
27 Boyd King C Rice	Cowboys
*28 JOHN FRONGILLO . C BAYLO	R OILERS
29 Tom Lewis E Lake Fo	orest OILERS
29a Errol Linden DE Houston	Lions
27 Boyd King C Rice *28 JOHN FRONGILLO. C BAYLO 29 Tom Lewis E Lake For 29a Errol Linden DE Houston 30 Jim Stroud T Rice	OILERS

*-Future Choices

		190	52	
Round	Player	Pos.	School	Status
1	Ray Jacobs	DT	Howard Payne	
23	Earl Gros	FB	Louisiana State	Packers
3	Pete Case	. T	Georgia	Eagles
4	GARY CUTSINGER .		OKLAHOMA STATE	OILERS
4a	Choice to San Diego Bill Rice	12	Alahama	OULED C
0	Bul Rice		Alabama Tanaa Christian	OILERS OILERS
07	Ray Pinion	. 6	Tulano	OILERS
8	Clyde Brock	DT	Utah State	Bears
4 4a 5 6 7 8 9	LARRY ONESTI	LB	Alabama Texas Christian Tulane Utah State NORTHWESTERN	OILERS
10	Bob Moses	. E	Texas-Austin McMurry Texas-Austin	Cowboys
11	John Thomas	. G	McMurry	OILERS
12	Jack Collins	HB	Texas-Austin	Steelers
13	Royce Cassell	. E	New Mexico State	
*14	Glynn Griffing	QB	MISSISSIPPI	Giants
15	Ken Shaffer	. T	Marquette	10.
16 17	Billy Ray Adams	FB	Mississippi NEW MEX, HIGHLANDS	49ers OILERS
18	BILL MILLER Art Perkins	UP	North Texas State	Cowboys
19	ROBBY IANCIK	DB	LAMAR TECH	OILERS
20	Joe Bob Ishell	G	LAMAR TECH Houston Rice	Cowboys
21	Roland Jackson	FB	Rice	Cardinals
22	Ken Bolin	HB	Houston	OILERS
23	Bill Van Buren	, C	Iowa	
24	Boyd Melvin	+ T	Northwestern	
25	Bob Johnson	+ T	Rice	DNP
*26 27	Harold Hays	G	Mississippi Southern	Cowboys
*28	Roger McFarland Gary Henson	+ E	Colorado	Eagles

*-Future Choices

1963

Round	Player	Pos.	School	Status
1 2 3	DANNY BRABHAM	LB	ARKANSAS	OILERS
3	Jerry Cook	HB	Texas-Austin	OILERS
4	Lee Roy Caffey	LB	Louisiana State Texas-Austin Texas A&M Texas Southern Clemson Utah State MISSISSIPPI STATE Auburn Notre Dame Pittsburgh	Eagles
4a	Jerry Hopkins	. C	Texas A&M	OILERS
5	Homer Jones	RB	Texas Southern	OILERS
5a	Don Chuy	DE	Clemson Litch State	Rams
07	LIONEL AIdridge	LB	MISSISSIDDI STATE	OILERS
8	Jim Burson	HB	Auburn	Cardinals
6 7 8 9	Ed Burke	T	Notre Dame	OILERS
10	Choice to Denver	1		
	TOUT DIOWALL A A A A	., G	Pittsburgh	
11a	Choice to Boston			
12	Choice to Oakland			
13 13a	Choice to Oakland	G	Oklahoma	OILERS
*14	DON TRULL	OB	Oklahoma BAYLOR	OILERS
				OIDDIED
*16	Rex Benson Jerry Griffin	Т	Miami	Rams
17	Jerry Griffin	E	Louisiana Tech	
18	Paul Lea	. HB	Oklahoma Florida	OILERS
19	Bob Hoover	. нв	Florida	Vikings
20 *21	Wayne Lee	· · · ·	Oklahoma TEXAS-AUSTIN	OILERS
22	STALET FAULANER	LB	Tevas A&M	DNP
22 23	Gene Raesz	E	Texas A&M Rice	
24	Bob Burton	T	Grambling	
25	Gary Kaltenbach	. Т	Grambling Pittsburgh Nebraska	Vikings
*26	Dave Thiesen	. HB	Nebraska	Rams
*27	Al Hildebrand	T	Stanford	OILERS
*28 *29	Oliver Ross	Ť	Nebraska Stanford Miami (Ohio) West Texas State	49ers

*-Future Choices

1964

	190	04	
Round	Player Pos.	School	Status
1	SCOTT APPLETON , DT	TEXAS-AUSTIN	OILERS
122a 3455a 67890	Charley Taylor HB	Arizona State	Redskins
2a	Billy Truax E		Browns
3	Bobby Crenshaw G	Baylor	Oilers
4	ODE BURRELL HB	MISSISSIPPI STATE	OILERS
5	John Varnell DT	West Texas State	OILERS
5a	SID BLANKS HB	TEXAS A&I	OILERS
6	Dave Wilcox DE	Oregon	49ers
1	Choice to Denver Ezell Seals HB	Particle attack	OU PDC
8	Ezell Seals HB	Prairie view	OILERS
10	Jerry Burton HB SAMMY ODOM LB	N W I OIIICIANA	Rams
10	Owen Dejanovich G	Arizona State	OILERS
12	BENNY NELSON . DB	ALARAMA	OILERS
$ \begin{array}{c} 11 \\ 12 \\ 13 \end{array} $	Choice to Kansas City	TEDITED TENT	Ondered
*14	Ken Henson C	Texas Christian	Rams
*15	Pat Crain FB	Clemson	Bears
16	Bill Munson QB	Utah State	Rams
*17 *18	Dick Leeuwenburg T Bob Nichols T	Stanford	Bears
*18	Bob Nichols T	Stanford	Steelers

19	Carl Robinson T	Prairie View	Vikings
20	PETE JAQUESS DB	E. NEW MEXICO	OILERS
*21	Jerry Cole E	Southwest Texas	OILERS
*22	Ed Kessler FB	North Carolina	Steelers
*23	Jim Whitehead T	Georgia	Bears
*24		Oklahoma	Eagles
*25	Dick Bowe	Kant State	Packers
+26	Alex Zenko T	Rent State	Fackers

Round	Player	Pos.	School	Status
1	LAWRENCE ELKINS	. E	BAYLOR Rice Oklahoma Texas-Austin BAYLOR	OILERS
2 2a 3 4 5 6 7 8 8 9	Malcolm Walker	· C	Oklahoma	Cowboys
24	Fraiph Neely	HR	Texas-Austin	Giants
4	BOBBY MAPLES	LB	BAYLOR	OILERS
5	Frank Molden Dennis Murphy	. T	Jackson State	Steelers
6	Dennis Murphy	. T	Florida State	Bears
7	No choice	im	Alabaras	Guidinele
ð,	Ray Ugden	TP	Alabama Jaskson Stata	Cardinals
0a	GEORGE KINNEY	DT	Alabama Jackson State WILEY	OILERS
10	MAXIE WILLIAMS	. Ĝ	S. E. LOUISIANA	OILERS
11 12 13	Trade to Oakland			
12	Bob Reed	G	Tennessee State	Redskins
13	NOPMAN EVANS	HB T	Florida A&M TEXAS CHRISTIAN	Colts
15	Tony Guillory	LB	Lamar Tech	Rams
16	Junior Coffey	RB	Lamar Tech Washington Oklahoma	Packers
17	Jim Grisham	FB	Oklahoma	Vikings
18				
18a 19	Russell wayt	LDT	Rice Sam Houston State	Cowboys
20	Gus Brezina	Ġ	Houston	Sinch

1965 Redshirts

Round	Player	Pos.	School	Status
1	Donny Anderson	HB	Texas Tech	Packers
123456789 10	GLEN RAY HINES	. T	ARKANSAS	OILERS
3	Mike Shinn	. E	Kansas	Packers
4	Ollie Cordill	QB	Memphis State	Browns
5	Jerry Crumpler	. T	Missouri	
6	Traded to Oakland			
7	Leo Lowery	FB	Texas Tech	OILERS
8	Len Sears	. T	South Carolina	OILERS
9	Tom Bleick		Georgia Tech	Colts
10	George Hafner	QB	McNeese State	Colts
*11 12	Bill Anderson	QB	Tulsa	Rams
12	Harlan Lane		Baylor	Cardinals

*-Traded to Miami for rights to Ron Caveness, LB, Arkansas and signed Caveness,

1966

Round	Player	Pos.	School	Status
1	Tommy Nobis	LB	Texas-Austin	Falcons
2	Stan Hindman	. G	Mississippi	49ers
3	GEORGE RICE	DT	LOUISIANA STATE	OILERS
4			WEST TEXAS STATE	
5	HOYLE GRANGER	. FB	MISSISSIPPI STATE	OILERS
6	Dave Long	. E	Iowa	Cardinals
12345678901123 101123	Hartwell Menefee	DB		OILERS
8	Dan Bland	DB	Mississippi State	49ers
9	Dick Suffell	DB	Southwest Texas	OILERS
10	Wilbur Aylor	+ G	Southwest Texas	OILERS
11	MONTY LEDBETTER	· E	Southwest Texas N. W. LOUISIANA Memphis State Toledo	OILERS
12	Harry Day	* T D	Memphis State	OILERS
14	Pred Zimmerman	LD	North Debate	raicons
15	Butch Lince			Eagles
15 16 17	Stave Smith	· F	Michigan	49ers
17	Lyle Loebach	· #	Simpson	49ers
18	Ed Buzzell	OB	Ottawa	OILERS
19	Frank Fuller	T	Drake	OILERS
20	Dave Odegaard	Ť	Michigan Simpson Ottawa Drake Bemidji State	OILERS

1966 Redshirts

Round	Player	Pos.	School	Status
12345678910	Tom Fisher	LB	Tennessee	Deceased
2	Tim Van Galder			Cardinals
3	Ralph Dunlop	. T	Baylor	Lions
4	Bill Davis	QB	Lamar Tech	Rams
5	Richard Glover	. T	Virginia State	
6	John Gary		Grambling	Colts
7	Clyde Pettaway	. T	No. Carolina A&T	C.C.C.
8	Roger Marshall			DNP
9	Lee Garner		Mississippi	Colts
10	Dan Goich		California	Cardinals
11	Charles Arkwright	. T	Georgia	OILERS

1967						
ound	Player	Pos.	School	Status		
1	GEORGE WEBSTER .	LB	MICHIGAN STATE	STARTER		
5b 6	WILLIE PARKER ZEKE MOORE . PETE BARNES . ED CARRINGTON . JOHNNY BRUNSON . Sharon Washington . KEN HOUSTON .	CBBEER TEBR SBCE	ARKANSAS AM&N LINCOLN SOUTHERN VIRGINIA SIGNED I BENEDICT INJU Northeast Missouri PRAIRLE VIEW NORTHWESTERN Stanford Kalamazoo	SQUAD SQUAD ATE (Cab) RED (Cab) Cut STARTER		
15 16 17	MARVIN MCQUEEN .	LB	MISSISSIPPI ARMY	(Cut in '68) Cut DNP		

Round	Player	Pos.	School	Status
1	Traded to Kansas Cit			
2			MISSISSIPPI	
3	ELVIN BETHEA		N. CAROLINA A&T	STARTER
4	JIM BEIRNE			STARTER
2345678998	Bob Longo	TE	Pittsburgh	Cut.
6	Traded to Cincinnati			6.0
7	Paul Toscano		Wyoming	Cut
8	Traded to New York			
9	BOB ROBERTSON	- T	ILLINOIS	SQUAD
9a	Traded to Miami			200.00
10	JOE PEACE	LB	LOUISIANA TECH	
10a	TOM DOMRES	DT	WISCONSIN	STARTER
11	BILL HALLEY	TE		RED (Cab)
12 13	Barry Lischner	RB	Missouri LOUISIANA ST. INJ	
14	JIM DOUSAY	RB		
14 15	Traded to San Diego	T'D	HOUSTON	SQUAD
16	BOB SMITH		MIAMI (Ohio)	SOUAD
16 17	BILLY ALSBROOK	DB	N. CAROLINA COLLE	GE ARMY
	man inspiroon .	20	in ormoutin counts	OD THENT

Round	Player	Pos.	School	Status
1	RON PRITCHARD	L.B.	ARIZONA STATE	SQUAD
2	JERRY LeVIAS		S. METHODIST	STARTER
2 3 3a	ELBERT DRUNGO		TENNESSEE STAT	
30	RICH JOHNSON	RR	ILLINOIS	SOUAD
1	CHARLIE JOINER	WR	ILLINOIS GRAMBLING	SQUAD
4.9	ROVGERELA	Ki	N. MEXICO STATE	STARTER
4a 5 67 89 10	JOHNNY PEACOCK	8	HOUSTON	STARTER
ĕ	Willie Grate	WR	South Carolina State	Cut
7	MIKE RICHARDSON	PR	S. METHODIST	SOUAD
é	GLENN WOODS	DT	PRAIRIE VIEW SC	UAD (Cab)
ă	ED WATSON			UAD (Cab)
10	Joe Pryor	TE	Boston Collaga	Cut
10a	BOB NAPONIC	ÔP	Boston College ILLINOIS	CAB
11	Torry May	DE	Southern Methodist	Cut
12	George Resley		Towar A&M	Cut
13	Richard Pickens		Texas A&M Tennessee	Cut
14	Bou Dan Baawan	DP	South Carolina	Cut
15	John Tyszkiewicz			DNP
10	LOND WADDOWN		TEXAS-AUSTIN	SQUAD
14 15 16 17	HANK AUTRY	LD	S MISSISSIPPI	SQUAD

Round	Player	Pos.	School	Status
1	DOUG WILKERSON ,	. G	NO. CAROLINA CEI	NTRAL
1 2 2 3 4 5 a	LEO BROOKS Bill Dusenbery	DT	TEXAS-AUSTIN	SQUAD
3	Traded to Cleveland		J. C. Shindi	Cut
4	SPIKE JONES	. P	GEORGIA	STARTER
5	RON SAUL	. G	MICHIGAN STATE	SQUAD
ba	BENNY IOUNSON	CB	A C SMITH	SQUAD
6 7 8 9 10	Charles Olson	. S	Northern Arizona J. C. SMITH Concordia (Minn) Wisconsin	Cut
8	Mike McClish	. T	Wisconsin	DNP
9	CHARLES BLOSSOM	DE	TEXAS SOUTHERN	CAB
10	JOE DAWKINS	RB	WISCONSIN Duke	STARTER
12	Robert Morris		J. C. Smith	Cut
13	JESS LEWIS	LB	OREGON STATE	SQUAD
14	Claire Rasmussen	. T	Wisconsin St. (Osh)	Cut
$11 \\ 12 \\ 13 \\ 14 \\ 15 \\ 16 \\ 17 \\ 17 \\ 10 \\ 17 \\ 10 \\ 17 \\ 10 \\ 10$	Dave Sharp	. T	Stantord	Cut
10	No Choice	P	Mississippi	Cut

1971					
Round	Player	Pos.	School	Status	
	DAN PASTORINI	QB	SANTA CLARA	STARTER	
1234567	LYNN DICKEY Larron Jackson WILLIE ARMSTRONG WILLIE ALEXANDER	QB T RB	Missouri Trad GRAMBLING IN.	ed to Denver JURED (Cab)	
7 7 7a	PHIL CROYLE Larry Watson	LB	CALIFORNIA (Ber Morgan State	k) SQUAD Cut	
7a 8 9 10 11	FLOYD RICE Russell Price	LB DE	ALCORN A&M N. Carolina Central	STARTER Tr. to Miami	
11 12 13	MACON HUGHES John Thompson Joe Hoing Dick Adams ANDY HOPKINS .	WRG GB	Arkansas Tech	Cut Cut	
12 13 14 15 16 17	ANDY HOPKINS . Moses Denson Calvin Fox	RB RB LB	S. F. AUSTIN Maryland State Michigan State	SQUAD Canada Cut	

		-	
Player	Pos.	School	Status
GREG SAMPS	ON . DT	STANFORD Mike Tilleman	SQUAD
LEWIS JOLLE SOLOMON FRE	Y RB ELON . G	N. CAROLINA GRAMBLING	SQUAD STARTER
Traded to St. L	ouis for Da	ve Olerich	
Joe Bullard Elmer Allen Eric Hutchinso GUY ROBERT Willie Postler RHETT DAWS Jim Butler Ron Evans WILLIE RODC Willie Roberts	DB G DB S LB T ON WR TE ERS RB DB	Tulane Mississippi Northwestern MARYLAND Montana FLORIDA STATE Tulsa Baylor JACKSON STATE Houston	SQUAD Cut DNP SQUAD Cut
Traded to Pitts GUY MURDOCH	burgh for W	orthy McClure MICHIGAN	Cut STARTER Cut
	GREG SAMPS Traded to New LEWIS JOLLE SOLOMON FRE (From Kansas Traded to St. L Traded to St. L Traded to Dem Joe Bullard Elmer Allen Eric Hutchinso GUY ROBERT Willie Postler RHETT DAWS Jim Butler ROBER WILLIE RODC Willie Roberts Gary Crockett Traded to Pitts GUY MURDCC	Player Pos. GREG SAMPSON DT Traded to New Orleans for DE LEWIS JOLLEY RB SOLOMON FREELON G (From Kansas City) Traded to Denver for Cleo Joe Bullard DB Elmer Allen G GUY ROBERTS LB Willie Postler T Im Butler T Buille Postler T WILLIE RODGERS RB Willie Roberts DB Gary Crockett C Traded to Pittsburgh for W	Player Pos. School GREG SAMPSON DT STANFORD Traded to New Orleans for Mike Tilleman LEWIS JOLLEY. RB N. CAROLINA SOLOMON FREELON G GRAMBLING (From Kansas City) Traded to St. Louis for Dave Olerich Traded to Denver for Cleo Johnson Joe Bullard Denver for Cleo Johnson Joe Bullard Grave Olerich Traded to Denver for Cleo Johnson Joe Bullard Grave Olerich Traded to St. Louis for Dave Olerich Guy ROBERTS LB MARYLAND Willie Postler T. T Montana RHETT DAWSON WR FLORIDA STATE Jim Butler T. TE Tulsa Ron Evans. T Baylor WILLIE RODGERS , RB JACKSON STATE Willie Roberts DB Houston Gary Crockett C. C Lamar University Traded to Pittsburgh for Worthy McClure GUY MURDOCK C. MICHIGAN Kelly Cochrane QB Miami (Fla)

Round	Player	Dac	School	Status
Round				
1	JOHN MATUSZAK	DT	TAMPA	Traded
1a	JOHN MATUSZAK GEORGE AMUNDSON	RB	IOWA STATE	SQUAD
	(from Atlanta for Mi	ke Til	leman)	
234567890112345	Traded to New Orlea			
3	Tradad to Daltimow	for Di	II Current	
4	GREGG BINGHAM . Edesel Garrison	LR	PURDUE	STARTER
5	Edacal Carrison	WD	Southorn Coliforni	STANTER
č				
2	Ron Mayo	1 E	Morgan State	Cut 2nd rear
4	Shelby Jordan	. 1	wasnington-St.L.	Cut
8	Joe Blahak	DB	Nebraska	Cut 2nd Year
9	Mark Williams	- K1	Rice	Cut
10	Darrel Vaughan	DT	Northern Colorado	Cut
11	Larry Eaglin	CB	S. F. Austin	Cut 2nd Year
12	Larry Eaglin	WR	UCLA	INJURED
13	Willie Martin	G	Northeastern Oklal	noma Cut
14	RON LOU	č	ARIZONA STATE	SOLAD
15	Roger Gorea	LR	Paylor	Cut
10	Tim Damager	WD	Fast Canalina	Cut
16 17	RON LOU	WR	East Carolina	Cut
17	Randy Braband	LB	Texas-Austin	Cut

	1974	
Round	Player Pos. School	Status
$\frac{1}{2}$	Traded to Dallas for Tody Smith and Billy Parks Traded to Buffalo for Al Cowlings	
1234566b	Traded to Dallas for Tody Smith and Billy Parks Steve Manstedt LB Nebraska Traded to Washington for Alvin Haymond	WFL
	Traded to New Orleans for James Ford Booker Brown G USC (from Los Angeles for Bob Crum)	WFL
7	Leonard Fairley DB Alcorn A&M	Cut
7 8 9 10 11 12 13 14 15	Mike McCoy, DB Western Kentucky Traded to New England for Steve Kiner Traded to New Orleans for James Ford	Cut
11	STEVE TAYLOR C AUBURN	INJURED
12	Rickey Brown LB Florida	Cut
13	Dan Dixon G Boise State Traded to Buffalo for Levert Carr	WFL
16	BILLY JOHNSON Sp WIDENER Matthew Williams . RB N. E. Louisiana	STARTER Cut
17	Bill Hedge T N. W. Missouri State	Cut

tound	Player	Pos.	School	Status
1			JACKSON STATE	
la	DON HARDEMAN	RB	TEXAS A&I	
43	EMMETT EDWARDS Traded to Atlanta fo	r Dua	RANSAS ne Benson	STARTER
4	Traded to Dallas for			
5	Traded to Oakland fo	or Ton	mmy Maxwell	
6	Jesse O'Neal	DE	Grambling	Cut
7.0	Mike Biehle	DR	CAMERON STATE	Cut Traded
8	Jerry Lawrence	DT	South Dakota State	Cut
9	Bob Bruer	TE	Mankato State	Cut
10	ALAN PRINGLE	. Ki	Mankato State RICE S. MISSISSIPPI	Traded
11	JOHN SAWYER Willie Miller	WD	S. MISSISSIPPI Colorado State	SQUAD
13	Ricky Scales	WR	Virginia Tech	Cut
14	Jody Medford	OG	Virginia Tech Rice	Cut
15	Jack Holmes	RB	Texas Southern	Cut
1 a 1234567789011234567 111234567	Ken Lambert	DB C	TEXAS A&M	Cut
	RIGHT DEERER		TENTO NOM	SQUAD

1976

Round	Player	Pos.	School	Status
1	Traded to San Fran	cisco fo	or Vic Washington.	
12344567789	MIKE BARBER	TE	LOUISIANA TECH	
3	Traded to Kansas Ci	ity; par	t of Curley Culp trade.	
4			plete Tommy Maxwell	
4	Steve Largent	WR	Tulsa	Traded
5	Traded to Kansas Ci	ity in E	lmo Wright deal.	
6			South Dakota State	Cut
7	Traded to New Eng	land in	Bob Adams trade.	
7			OKLAHOMA STATE	
8	BOBBY SIMON		GRAMBLING	SQUAD*
9	ART STRINGER		BALL STATE	SQUAD*
10	Steve Kincannon	QB.	Humboldt State	Cut
11	Skip Walker		Texas A&M	Cut
12	Larry Bell		E. Texas St.	Cut
13	Danny O'Rourke John Reimer	T	Colorado State Wisconsin	Cut
14 15	Bobby Byars	DT	Cheney State	Cut
16	Claude Johnson		Florida A&M	Cut
17	Allen Misher	WR	LSU	Cut
	THICH MUSHCL	17 A.L.		Child

* Injured reserved in 1976

1977

		197	1	
Round	Player	Pos.	School	Status
1	Morris Townes	т	Missouri	
2	George Reihner	G	Penn State	_
3	Traded to San Fran	ncisco co	ompleting Vice Was	hington trade.
3a	Tim Wilson	RB	Maryland	
	(Choice from Gree	n Bay in	Lynn Dickey trade	e)
3b	Jimmy Giles	TE	Alcorn State	-
	(Choice from Mian	ni in Ker	n Ellis trade)	
3c	Rob Carpenter	RB	Miami, Ohio	
	(Choice from Oakla	and via B	uffalo in Emmett E	dwards trade.)
4	Traded to Kansas (City for	Elmo Wright.	
4	Warren Anderson	WR	West Virginia St.	
	(Choice from San)	Diego vi	a Miami in Ken Elli	s trade)
5	Choice forfeited.			a transfer
6	Gary Woolford	DB	Florida State	
6a	David Carter	С	Western Kentucky	
	(Choice from New	England	for past considera	tions)
7	Traded to New Yo	rk Giant	s for Joe Dawkins.	Contract of Contra
8	Steve Davis	WR	Georgia	
	(Choice from Seat	tle in Ste	eve Largent trade)	
8a	Eddie Foster	WR	Houston	
9	Bill Currier	DB	South Carolina	
10	Harvey Hull	LB	Mississippi St.	
11	Al Romano	LB	Pittsburgh	
12	Ove Johansson	K	Abilene Christian	

ALL-PRO OILERS

1960

	1960
Offense: Defense:	Bill Groman, WR; Rich Michael, OT; Dave Smith, FB. None.
	10/1
Offense:	1961 Charles Hennigan, WR; Al Jamison, OT; George Blanda, QB; Billy Cannon, HB.
Defense:	Don Floyd, DE; Tony Banfield, CB.
	10/2
Offense: Defense:	1962 Charles Hennigan, WR; Bob Talamini, OG. Don Floyd, DE; Tony Banfield, CB.
	1963
	Bob Talamini, OG. Freddy Glick, S.
	1964
	Charles Hennigan, WR; Bob Talamini, OG, Freddy Glick, S.
	1965
Offense: Defense:	Willie Frazier, TE; Bob Talamini, OG.
	1966
Offorea	Bob Talamini, OG,
Defense:	
	1967
Offense: Defense	 Bob Talamini, OG; Walt Suggs, OT. Pat Holmes, DE; Miller Farr, CB; George Webster, LB. George Webster chosen Rookie of the Year.
	1968
Offense	None.
	: George Webster, LB; Miller Farr, CB.
	10/0
04	1969
	: None. : George Webster, LB.
	1970
Offense Defense	: Alvin Reed, TE. : None.
	1971
Offense	None.
	: Ken Houston, S.
	1073
0	1972
Defense	: None. : Ken Houston, S.
Derense	
	1973
	: None. : Elvin Bethea, DE.
	1974
Offense	: None.
Defense	: Elvin Bethea, DE.
000	1975
	 None. Elvin Bethea, DE; Curley Culp, MG. Robert Brazile was chosen NFL Defensive Rookie of the Year. Curley Culp was chosen NEA's NFL Defensive Play- er of the Year.
	1076

1976

Offense: None. Defense: Robert Brazile, LB; Curley Culp, MG.

OILER LEADERS BY YEARS

PASSING

Year Player Att '60 George Blanda 363 '61 George Blanda 362 '62 George Blanda 418 '63 George Blanda 423 '64 George Blanda 423 '65 George Blanda 271 '67 Pete Beathard 231 '68 Pete Beathard 233 '69 Pete Beathard 233 '69 Pete Beathard 233 '69 Pete Beathard 231 '70 Charley Johnson 281 '71 Dan Pastorini 270 '72 Dan Pastorini 299 '73 Dan Pastorini 290 '74 Dan Pastorini 342 '76 Dan Pastorini 342 '76 Dan Pastorini 309	Comp 169 187 197 2262 186 122 94 105 180 144 154 140 163 167	$\begin{array}{r} 2413\\ 3330\\ 2810\\ 3003\\ 3282\\ 2542\\ 1764\\ 1114\\ 1559\\ 2455\\ 1652\\ 1702\\ 17711\\ 1482 \end{array}$	P ct 466 4517 429 4407 4471 4407 4471 4471 44812 4471 44812 4526 4537 4577 4577 4577 4577 4577 45777 45777 45777 45777 45777 45777 45777 45777 457777 457777 457777 4577777 457777777777	$\begin{array}{cccccccccccccccccccccccccccccccccccc$	Att 6.7 9.2 6.7 7.0 6.5 8.4 8.9 6.9 6.3 7.1 6.0 8.5 7.1 6.0	1453859880221158
	RUS	HING				
Ycar Player 1960 Billy Cannon (R) 1961 Billy Cannon 1962 Charles Tolar 1963 Charles Tolar 1964 Sid Blanks 1965 Ode Burrell 1966 Ode Burrell 1967 Hoyle Granger 1968 Hoyle Granger 1969 Hoyle Granger 1970 Joe Dawkins (R) 1971 Robert Holmes 1973 Fred Willis 1973 Fred Willis 1974 Willie Rodgers 1976 Ronnie Coleman	TC 150 244 194 145 130 122 2302 186 124 114 112 175 171	740 517 323 461 579 413 790	44435435444294	39 61t 25 33 91t 63	TD 16736306733404552	League Rank 3 1 3 6 4 9 11 2 4 3 14 26 24 30 40 15 24
	RECI	EIVIN	G			Loomia
Year Player 1960 Bill Groman (R) 1961 Charles Hennigan 1962 Charles Hennigan 1963 Charles Hennigan 1964 Charles Hennigan 1965 Ode Burrell 1966 Charles Frazier 1967 Hoyle Granger 1968 Alvin Reed 1969 Alvin Reed 1970 Alvin Reed 1970 Alvin Reed 1971 Jim Beirne 1972 Fred Willis 1973 Fred Willis 1973 Ken Burrough 1976 Ken Burrough	No. 722 54 61 10557 316 17 3457 3357 3357 3357 357 357 357 357 357 35	$1561 \\ 650 \\ 1129 \\ 300 \\ 747 \\ 664 \\ 604 \\ 550 \\ 297 \\ 371 \\ 492$	Avg. 20.53 16.1 177.2 15.88 9.62 13.00 12.99 14.66 6.55 13.7 18.2	$ \begin{array}{r} 12 \\ 12 \\ 8 \\ 10 \\ 8 \\ 4 \\ 12 \\ 3 \\ 5 \\ 2 \\ 12 \\ 12 \\ 3 \\ 5 \\ 2 \\ 12 \\ 12 \\ 12 \\ 3 \\ 5 \\ 2 \\ 12 \\ 12 \\ $	LG 80t 80t 53t 52t 43 60 43 40 270 501 77t 69	League Rank 2 6 3 1 4 4 4 17 9 4 4 16 7 3 5 7 17
PL	JNT R	ETUR	NS			
Year Player 1960 Billy Cannon (R) Kenneth Hall (R) 1961 Billy Cannon Claude King (R) 1962 Bobby Jancik (R) 1963 Freddy Glick Bobby Jancik 1964 Bobby Jancik 1965 Bobby Jancik Freddy Glick 1966 Bobby Jancik Ode Burrell 1967 Larry Carwell (R) Zeke Moore (R) 1968 Larry Carwell 1968 Larry Carwell 1969 Jerry LeVias (R) 1970 Jerry LeVias 1971 Linzy Cole		No. 4 9 8 14 19 13 14 12 7 10 8 9 5 266 225 14	Yardi 96 72 70 55 164 171 145 220 85 44 62 76 154 82 207 179 292 213 107	s Avg. 24.0 12.0 7.8 6.9 11.7 9.0 11.2 15.7 7.1 6.3 9.5 17.1 16.4 8.0 8.1 8.5 7.6	TD 0 0 0 0 0 0 0 0 0 0 0 0 0 0 0 0 0 0 0	LG 51 27 20 23 21 22 56 25 13 29 54 6 32 9 54 6 33 31

1972	Ken Houston	25	148	5.9	0	33
1973	Alvin Haymond Jeff Severson	$13 \\ 16$	$ \begin{array}{r} 101 \\ 126 \end{array} $	$7.8 \\ 7.9$	00	$\frac{44}{74}$
1974	Billy Johnson (R)	30	309	13.6	0	49
1975	Billy Johnson	40	612	15.3	3	83t
1976	Billy Johnson	39	397	10.2	0	46
	KICKO	FF RETI	IRNS			

KICKOFF RETURNS

Year	Player	No.	Yards	Avg.	TD	LG
1960	Ken Hall (R)	19	594	31.3	1	104t
1961	Billy Cannon	18	439	24.4	0	47
1962	Bobby Janeik (R)	24	726	30.3	0	61
1963	Bobby Jancik	45	1317	29.3	0	53
1964	Bobby Jancik Ode Burrell (R)	$21 \\ 17$	$ 484 \\ 449 $	$23.0 \\ 26.4$	01	38 93t
1965	Bobby Jancik	18	430	23.9	0	43
1966	Bobby Jancik	34	875	25.7	0	53
1967	Zeke Moore (R) Bobby Jancik	$ 14 \\ 16 $	405 349	$28.9 \\ 21.8$	10	92 49
1968	Zeke Moore	32	787	24.6	0	45
1969	Jerry LeVias (R)	38	940	24.7	0	87
1970	Jerry LeVias	26	598	23.0	0	37
1971	Linzy Cole	32	834	26.1	0	45
1972	Willie Rodgers (R)	17	335	19.7	0	31
1973	Bob Gresham Alvin Haymond	27 28	$\frac{723}{703}$	$26.8 \\ 25.1$	10	103t 47
1974	Billy Johnson (R)	29	785	27.1	0	67
1975	Billy Johnson	33	798	24.2	1	81t
1976	Billy Johnson	26	579	22.2	0	53

PRO BOWL OILERS

1970 Ken Houston, S; Zeke Moore, CB

1971 Elvin Bethea, DE; Ken Houston, S

1972 Elvin Bethea, DE; Ken Houston, S

> 1973 Elvin Bethea, DE

1974 Elvin Bethea, DE

1975

Elvin Bethea, DE; Curley Culp, MG Billy Johnson, Return Specialist Ken Burrough, WR; Dan Pastorini, QB Billy Johnson was named MVP in the Pro Bowl Game

> 1976 Curley Culp, MG; Robert Brazile, OLB

OILER OWNER K.S. "BUD" ADAMS AFTER SIGNING BETHEA (WHO WAS PLAYING OUT HIS OPTION) LATE IN THE SEASON:

"To be honest, the reason Elvin changed his mind about leaving is because we went into this cattle business together. Elvin figured he'd better stick around and protect his part of it."

HOUSTON OILERS'

ALL-TIME ROSTER, 1960 - 76

		used a closed where a	1.0	
Idridge, Allen lexander, Willie llen, Dalva llen, George Iston, Mack mundson, George nderson, Billy ppleton, Scott tchason, Jack tkins, Bob	DEBETEBBTES	SCHOOL Prairie View Alcorn A&M Houston West Texas State Maryland State Tulsa Texas-Austin Western Illinois Grambling So. Mississippi	1966-67 1973-76 1973-74 1967 1964-66 1960 1970-75	2622421316
aker, Johnny aker, Johnny aker, Melvin banfield, Tony barnes, Pete bass, Glenn beathard, Pete beams, Byron beck, Braden Beirne, Jim Belotti, George Benson, Duane Bergey, Bruce Bethea, Elvin Beverly, David Billingsley, Ron Bingham, Gregg Bishop, Sonny Blanda, George Blanks, Sid Botchan, Ron Boyette, Garland Brabham, Danny Brazile, Robert Brezina, Bobby Broadnax, Jerry Brooks, Leo Brown, Don Burke, Ed Burrell, Ode Hurrough, Ken Burton, Al Butter, Jim	LLQWCLWQDKWCLDDPDLCFQRLLLLRTDRCRWDTK	Austin Conege Mississippi State Lafayette Texas Southern Oklahoma State Southern East Carolina So. California Notre Dame Stanford Purdue So. California Hamline U.C.L.A. No, Carolina A&T Auburn Wyoming Purdue Fresno State Nebraska Kentucky Texas A&I Occidental Grambling Arkansas Jackson State Houston Southern Texas-Austin Houston Notre Dame Mississippi State Texas Southern Bethune-Cookman Tulsa	$1962-63 \\ 1963-66 \\ 1972 \\ 1976 \\ 1967-68 \\ 1967-68 \\ 1967-68 \\ 1967-69 \\ 1961 \\ 1971 \\ 1960-61 \\ 1971 \\ 1974 \\ 1974 \\ 1974 \\ 1974 \\ 1974 \\ 1973-76 \\ 1974 \\ 1960-66 \\ 1971 \\ 1960-66 \\ 1974 \\ 1964-69 \\ 1964-68 \\ 1964 \\ 1964 \\ 1976 \\ 1976 \\ 1976 \\ 1960 \\ 1964 \\ 1976 \\ 1972 \\ 1960 \\ 1972 \\ 100 \\$	00000000000000000000000000000000000000
Campbell, Woody Cannon, Billy Carr, Levert Carrell, John Carrington, Ed Carroll, Ronnie Carson, John Carwell, Larry Caveness, Ron Charles, John Cheeks, Richard Cheeks, B. W. Cindrich, Ralph Cline, Doug Cochrane, Kelly Coleman, Ronny Coleman, Ronny Compton, Dick Cotney, Mark Cowlings, Al Crayig, Dobie Croyle, Phil Cup, Curley Culpepper, Ed Cunningham, Dick Cursy, Bill	RRTLEE BB BE CLCSSGR BB BB RB RB RB RB BB BB RB BB RB BB BB	Northwestern Louisiana State No, Central State Texas Tech Virginia Sam Houston State Georgia Iowa State Arkansas Houston Purdue Auburn Texas Southern Pittsburgh Clemson Miami (Fla.)	$\begin{array}{c} 1967-71\\ 1960-63\\ 1972-73\\ 1966\\ 1969\\ 1974-75\\ 1960\\ 1967-68\\ 1966-68\\ 1966-68\\ 1964\\ 1971-74\\ 1972\\ 1965\\ 1972\\ 1960-66\\ 1972\\ 1971\\ \end{array}$	(542111212314111377111311121133221117)
Darby, Al Davidson, Pete Davis, Bob Davis, Donnie Davis, Marvin Dawson, Rhett Dewreall, Willard Dickey, Lynn Dickinson, Bo Domres, Tom Douglas, John Drungo, Elbert Dukes, Mike	WR WRB TE LBB RWE RDT CB LB CT LB	Florida The Citadel Virginia Southern Wisconsin Florida State Southern Methodist Kansas State Miss. Southern Wisconsin Texnas Southern Tennessee State	1976 1960 1967-69 1970 1974 1970,76 1972	(1) (1) (1) (1) (1) (1) (1) (1) (1) (1)

Eaglin, Larry Edwards, Emmett Elkins, Lawrence Evans, Norman	CB WR WR T	S. F. Austin Kansas Baylor Texas Christian	
Fairley, Leonard Farr, Miller Faulkner, Staley Fanning, Stan Fanucci, Mike Ferguson, Gene Fisher, Ed Floyd, Don Foote, James Fowler, Jerry Frazier, Charles Frazier, Wayne Frazier, Wayne Frazier, Willie Freelon, Solomon Frey, Dick Frongillo, John Funchess, Tom	SCHDDHGDQGWCHGGCH	Alcorn A&M Wichita State Texas-Austin Idaho Arizona State Norfolk State Arizona State Texas Christian Delaware Valley N. W. Louisiana Texas Southern Auburn Arkansas AM&N Grambling Texas A&M Baylor Jackson State	$\begin{array}{r} 1974\\ 1967-69\\ 1964\\ 1973\\ 1971-72\\ 1974-76\\ 1960-68\\ 1962-68\\ 1962-68\\ 1962-68\\ 1962-68\\ 1962-68\\ 1964-55/71/75\\ 1972-74\\ 1961\\ 1972-74\\ 1962\\ 1971-73\\ \end{array}$
Germany, Willie Girck, Freddy Goode, Tom Goodman, Brian Gordon, Bobby Granger, Hoyle Grant, Wes Gray, Ken Greaves, Gary Green, Dave Gresham, Bob Groman, Bill Gruneisen, Sam Guy, Buzz	SSS CGSBT GDP BR CGFSBT GDP RWC GP	Morgan State Morgan State Colorado State Mississippi State U.C.L.A. Howard Payne Miami (Fla.) Ohio West Virginia Heidelberg Villanova Duke MoNacco State	$\begin{array}{c} 1975\\ 1961-66\\ 1962-65\\ 1973-74\\ 1960\\ 1973\\ 1973\\ 1973\\ 1970\\ 1960\\ 1973\\ 1973\\ 1973\\ 1973-74\\ 60-62; 66\\ 1973\\ 1961\\ 1077\\ \end{array}$
Hadl, John Hais, Mac Hall, Ken Hardeman, Don Hargett, Edd Harvey, Claude Harvey, Jim Havig, Dennis Hawkins, Nat Hayes, Jim Hayman, Conway Hayman, Conway Hayman, Conway Hayman, Charles Herchman, Bill Hicks, W. K. Highsmith, Walter Hines, Glen Ray Hinton, Eddie Hoaglin, Fred Hoffman, Dalton Holigan, Henry Holmes, Robert Hopkins, Roy Houston, Ken Humphrey, Buddy Hunt, Calvin Husmann, Ed	BRBBBBB HT TRTB R BBEBBBBSB T WDGSDWDCHTWCRRDRRRSQCTD	McNeese State Pittsburgh Kansas Missussippi Texas A&M Texas A&M Texas A&M Texas A&M Texas A&M Texas A&M Texas A&M Texas A&M Mississippi Colorado Nevada-Las Vegas Jackson State Delaware Southern Tulane N. W. Loutisiana Texas Tech Texas Southern Florida A&M Arkansas Oklahoma Pittsburgh Baylor Bishop College Texas Tech Southern S. F. Austin Texas Southern Prairie View Baylor	$\begin{array}{r} 1976\\ 1968-71\\ 1960-61\\ 1975-76\\ 1973\\ 1970-71\\ 1976\\ 1975\\ 1965-66\\ 1975-76\\ 1975\\ 1965-66\\ 1975\\ 1960-66\\ 1962\\ 1964-69\\ 1972\\ 1964-69\\ 1972\\ 1964-69\\ 1973\\ 1964-70\\ 1973\\ 1964-70\\ 1963\\ 1966-72\\ 1964\\ 1963\\ 1966-72\\ 1971/75\\ 1964\\ 1966\\ 1972-73\\ 1967-71\\ 1967-72\\ 1967-72\\ 1966-70\\ 1972-73\\ 1967-76\\ 1961-65\\ \end{array}$
Jackson, Bob Jacobs, Ray Jamison, Al Jancik, Bobby Jaquess, Pete Jenkins, Al Johnson, Pete Johnson, Benny Johnson, Benny Johnson, Billy Johnson, Charley Johnson, John H. Johnson, Rich Johnson, Mark Joiner, Charlie Jolley, Lewis Jones, Gene Jones, Harris Jones, Spike Jones, Willie	RDT B SCG SECERBB B B B B B B B B B B B B B B B B B B	Rioward Payne Colgate Lamar Tech E. New Mexico Morris Brown Tulane Cincinnati J. C. Smith Widener New Mexico State Arizona State Illinois	1960-62 1960-62 1962-67 1964-65 1973 1967-69 1972-74 1970-73 1970-73 1970-73 1974-76
Kelly, Bob Kendall, Chuck Kerbow, Randy Kinderman, Keith Kiner, Steve King, Claude	DT S RB LB RB	New Mexico State U.C.L.A. Rice Florida State Tennessee Houston	1961-63 1960 1963-64 1963 1974-76 1961


linney, George Dotz, Jack	DE T	Wylie Penn Military	1965 1964	${1 \\ 1}$
add, Ernie anphear, Dan araway, Jack see, Jacky sedbetter, Monte sedbetter, Monte sedbetter, Monte sevis, Jerry sevis, Jerry sevis, Richard sittle, John Lou, Ron Lumpkin, Ron	DT DE UB WG WR LB C C B	Wisconsin Purdue Cincinnati N. W. Louisiana Utah State Southern Methodist Oregon State Portland State Oklahoma State Arizona State	1970 1972 1975-76 1972-73;76 1975	(2) (16) (2) (1) (2)
Majors, Joe Maple, Bobby Marcontell, Ed Marshall, Rich Matuszak, John Matuszak, John Mayes, Ben Mayo, Ron McCalles, Jim McCalles, Jim McCalles, Jim McCalles, Jim McCall, Brian McDaie, Ron McFadin, Bud McFadin, Bud McFadin, Bud McLeod, Bob McNeil, Clifton Meredith, Dudley Meyer, John Michael, Rich Miller, Bill Miller, Ralph Milstead, Charles Mitchell, Leroy Montgomery, Mike Moore, Zeke Monris, Dennit Morrison, Ron Moseley, Mark Murdock, Guy Musgrove, Spain	DCGDDTCSTEGGBBEETERTBTGGBBRBB CGDDCFDTGGMBBEETERTBTGGCCWCLTKCT	Florida State Baylor Lamar Tech S. F. Austin Tampa Southern Illinois Texas A&M Drake Morgan State Clemson Kentucky Michigan Oklahoma Nebraska Texas-Austin Abilene Christian Grambling Lamar Tech Notre Dame Ohio State N. Mex, Highlands Alabama State Texas A&M Texas Southern Kansas State Lincoln Oklahoma New Mexico S. F. Austin Michigan Utah State	$\begin{array}{r} 1960\\ 1965-70\\ 1967-68\\ 1967-68\\ 1973\\ 1975-76\\ 1974\\ 1973\\ 1969\\ 1973\\ 1960\\ 1974\\ 1973\\ 1960\\ 1964-65\\ 1961-65\\ 1961-65\\ 1961-65\\ 1963-68\\ 1960-66\\ 1962\\ 1972-73\\ 1960-61\\ 1969-70\\ 1960-61\\ 19$	
Naponic, Bob Nelson, Benny Nery, Ron Nicholson, Oliver Nix, Kent Norton, Jim	QB SDE LB QB SS	Alabama Kansas State Texas Southern Texas Christian	1970 1964 1963 1975 1972 1960-68	
Odom, Sammy Olerich, Dave Onesti, Larry Owens, Joe	LB LB DE	San Francisco Northwestern	1964 1971 1962-65 1976	$(1) \\ (1) \\ (4) \\ (1)$
Parker, Willie Parks, Billy Parks, Dave Partish, Bernie Peacock, Johnny Perkok, Johnny Perko, Phil Pitts, Hugh Pitts, Hugh Pritchard, Ron Poole, Bob Post, Dickie	DTR WRB CQB SGGC LTEB	Arkansas AM&N Cal. StLong Beach Texas Tech Florida Santa Clara Houston Texas Southern Maryland Texas Christian Arizona State Clemson Houston	1973-75 1973 1966 1971-76 1969-70 1961/63 1960	(4) (1) (6) (1) (6) (1) (4) (1) (4) (1) (6) (2) (1) (4) (1) (4) (1) (4) (1) (2) (1) (4) (1) (2) (1) (4) (1) (2) (1) (4) (1) (2) (1) (4) (2) (1) (4) (2) (1) (4) (2) (1) (4) (2) (2) (1) (4) (2) (2) (1) (4) (2) (2) (1) (4) (2) (2) (1) (4) (2) (2) (2) (1) (4) (2) (2) (2) (2) (1) (4) (2)
Queen, Jeff Quinn, Steve	TE C	Morgan State Notre Dame	1974 1968	(1)
Reed, Alvin Reed, Leo Regner, Tom Reinfeldt, Mike Rhome, Jerry Rice, Andy Rice, George Richardson, Mike Rieves, Charles Robertson, Bob Robinson, Paul Robinson, Paul Robinson, Paul Robinson, Tim Rudolph, Council Rushing, Marion	TE GG SBTLBTBB LLB BB LLB BB LLB LLB LDB	Prairie View Colorado State Notre Dame Wisconsin-Milw. Tulsa Texas Southern Alcorn A&M Louisiana State Southern Methodist Houston Maryland Illinois Arizona Kentucky State Southern California Kentucky State Southern Illinois	1967-72 1961 1967-72 1976 1970 1967-73 1966-70 1966-70 1969-71 1964 1972-75 1972 1972 1976 1972 1968	
Sampson, Greg Saul, Ron Sawyer, John Schmidt, Bob	T G TE C	Stanford Michigan State So. Mississippi Minnesota	1972-76 1970-75 1975-76 1961-63	(5) (6) (2) (3)

Severson, Jeff Shirkey, George	S DT	Cal. StLong Beach S. F. Austin	1973-74	(2
Simerson, John Simonsen, Todd	G T			(2)(1)
Sledge, Leroy Smiley, Tom Smith, Bob	RB RB	South Dakota State Bakersfield JC Lamar Tech	1971	.00000000000000000000000000000000000000
	SDE	Miami (Ohio)	1968 1975-76	(1
Smith Dave	RB	Rinon	1960-64	(5
Smith, Dave Smith, Sid	WR C	Indiana-Pa. So. California	1972 1974	
Smith, Dave Smith, Sid Smith, Tody Spence, Julian Snitke, Jack	C DE S	So. California So. California Huston-Tillotson	1972 1974 1973-76 1960-61	(4
	RB	Texas Christian	1965	31
Stemrick, Greg Stith, Carel	CB DT T	Colorado State Nebraska	1965 1975-1976 1967-69	3
Stith, Carel Stoepel, Terry Stone, Donnie	RB	Tulsa Arkansas	1970 1966	
Stotter, Rich Strahan, Arthur Sturm, Jerry Suci, Bob	LB DE	Houston Texas Southern	1968 1965	{1 (1
Sturm, Jerry Suci Bob	C	Illinois Michigan State	1971 1962	{1 {1
Suggs, Walt	STS	Mississippi State Auburn	1962-71 1966	
Swatland, Dick	ŝG	Notre Dame	1968	\ 1
Talamini. Bob	G	Kentucky	1960-67	(8
Taylor, Altie Taylor, Lionel	RB WR RB	N. Mex. Highlands	1976 1967-68	(2
Thomas. Bill Thomas. Earl	RB WR		1973	(1
	DE	Jackson State	1975	(1
Thompson, Ted Tilleman, Mike	LB DT RB	Jackson State Southern Methodist Montana Missouri	1975-76	(2
Tolar, Charles	RB	N. W. Louisiana	1900-00	17
Trammell, Allen	CB S	Lincoln Florida	1972 1966	(1
Trask, Orville Trull, Don	S DT QB	Rice	1960-61 1964-69	130100000000000000000000000000000000000
Underwood, Olen	1.52		1966-70	(5
Vanoy, Vernon Viltz, Theo	DT CB		1973 1966	8
Wainscott, Lloyd Walker, Wayne Wallner, Fred	LB Ki	Texas-Austin N. W. Louisiana	1969-70 1968	000000000000000000000000000000000000000
	G	Notre Dame	1968 1960 1971-72	(1
Walton, Sam	TLB	East Texas State	1971	}i
Walton, Sam Washington, Ted Washington, Vic	RB	East Texas State Mississippi Valley Wyoming	1973-76 1974	li
		Grambling Michigan State	1969 1967-72	8
Webster, George Wegener, Bucky Weger, Mike Weir, Sammy Weil, Bebott	DT	Missouri Bowling Green	1962-63	(2
Weir, Sammy	WR	Arkansas State	1976 1965 1972	8
Wells, Terence	RB	So Miccircinni	1974	ţi
Wharton, Hogan White, Bob White, Jim White, John	G RB	Houston Ohio State	1960-63 1960 1974-75	(i
White, Jim White, John	DE TE	Colorado State Texas Southern	1974-75 1960-61	8
White, John Whittington, C. L. Wilkerson, Doug Williams. Maxie	FS G	Texas Southern Prairie View N. Carolina Central Southeast Louisiana New Mexico High	1974-76	(3
Williams. Maxie	G	Southeast Louisiana	1965	(1
Willis, Fred	CB RB	Boston College	1976 1972-76 1961	(
Wisener, Gary Witcher, Albert	CB	Baylor Baylor	1960	8
	SGDT	Southeast Missouri Prairie View	1964-68 1969	8
Woods, Glenn Wright, Elmo Wyatt, Alvin	WR CB	Houston	1975 1973	000303555000000000000000000000000000000
Yeats, James Young, Bob	TE G	Florida Howard Payne	1960 1971	8
Zaeske, Paul	WR	North Park College	1969-70	G
		BEEN ACTIVE FO	D TUDER C	A DE LA STREET

PLAYER MUST HAVE BEEN ACTIVE FOR THREE GAME: TO QUALIFY.

BUM PHILLIPS ON BILLY JOHNSON:

"Billy is an equal opportunity player. When he has the ball, everyone else on the other team has an opportunity to tackle him."



HOUSTON OILER INDIVIDUAL RECORDS

SERVICE

MOST CONSECUTIVE OILER GAMES PLAYED

 Jim Norton, 1960 - 68 (including playoffs).
 Walt Suggs, 1962 - 71 (including playoffs). 130

126 - Elvin Bethea, 1968-76.

SCORING

MOST POINTS - CAREER

596 — George Blanda, 1960 - 66 (4-td, 299-pat, 91-fg).
 306 — Charles Hennigan, 1960 - 66 (51-td).
 330 — Skip Butler, 1972-76 (70-FG, 120-pat)

MOST POINTS - SEASON

115 — George Blanda, 1960 (4-td, 46-pat, 15-fg). 112 — George Blanda, 1961 (64-pat, 16-fg). 108 — Bill Groman, 1961 (18-td).

MOST POINTS - ROOKIE SEASON

86 — Roy Gerela, 1969 (29-pat, 19-fg). 72 — Bill Groman, 1960 (12-td).

MOST POINTS - GAME

Billy Cannon vs New York Titans, 12/10/61 (5-td).
 George Blanda vs Los Angeles Chargers, 9/18/60 (3-td 2-pat, 1-fg).

MOST CONSECUTIVE GAMES SCORING

40 - George Blanda, 1960 - 63.

TOUCHDOWNS

MOST TOUCHDOWNS - CAREER

51 — Charles Hennigan, 1960 - 66 (51-p). 35 — Billy Cannon, 1960 - 63 (14-r, 20-p, 1-re). MOST TOUCHDOWNS — SEASON

18 - Bill Groman, 1961 (1-r, 17-p). 15 - Billy Cannon, 1961 (6-r, 9-p). 13 - Billy Cannon, 1962 (7-r, 6-p). MOST TOUCHDOWNS - ROOKIE SEASON

- Bill Groman, 1960 (12-p). - Dave Smith, 1960 (5-r, 2-p). - Billy Cannon, 1960 (1-r, 5-p, 1-re). 12

MOST TOUCHDOWNS - GAME

5 — Billy Cannon vs New York Titans, 12/10/61 (3-r, 2-p), MOST CONSECUTIVE GAMES SCORING TOUCHDOWNS

8 - Bill Groman, 1961. 5 - Hoyle Granger, 1967.

POINTS AFTER TOUCHDOWN

MOST POINTS AFTER TOUCHDOWN ATTEMPTED - CAREER 304 - George Blanda, 1960 - 66. 125 - Skip Butler, 1972-76.

MOST POINTS AFTER TOUCHDOWN ATTEMPTED - SEASON 65 — George Blanda, 1961 49 — George Blanda, 1962

MOST POINTS AFTER TOUCHDOWN ATTEMPTED - GAME 8 - George Blanda vs Denver, 11/5/61.

MOST POINTS AFTER TOUCHDOWN - CAREER

299 - George Blanda, 1960 - 66. 120 - Skip Butler, 1972-76.

MOST POINTS AFTER TOUCHDOWN - SEASON

64 — George Blanda, 1961 48 — George Blanda, 1962

MOST POINTS AFTER TOUCHDOWN - GAME

7 — George Blanda vs Denver, 11/5/61.
 6 — George Blanda vs New York Titans, 10/28/60.
 MOST CONSECUTIVE POINTS AFTER TOUCHDOWN

75

- Skip Butler, 1972-76. - George Blanda, 1961 - 62. - George Blanda, 1960 - 61. 64 -

FIELD GOALS

MOST FIELD GOALS ATTEMPTED - CAREER 189 – George Blanda, 1960 - 66. 118 – Skip Butler, 1972-76.

MOST FIELD GOALS ATTEMPTED - SEASON 40 - Roy Gerela, 1969. 34 - George Blanda, 1960.

MOST FIELD GOALS ATTEMPTED- GAME

6 — Skip Butler vs Cleveland, 10/12/75.
5 — Wayne Walker vs Buffalo, 10/27/68.
5 — Roy Gerela vs Miami, 9/28/69.

MOST FIELD GOALS - CAREER 91 — George Blanda, 1960 - 66. 70 — Skip Butler, 1972-76 MOST FIELD GOALS — SEASON 19 – Roy Gerela, 1969. 18 – Roy Gerela, 1970. 18 – Skip Butler, 1975. MOST FIELD GOALS - GAME Roy Gerela vs Miami, 9/28/69.
 Skip Butler vs Los Angeles Rams, 10/7/73.
 Skip Butler vs Cleveland, 10/12/75. A MOST CONSECUTIVE GAMES, FIELD GOALS 10 – George Blanda, 1964 - 65. 10 – George Blanda, 1966. LONGEST FIELD GOAL George Blanda vs San Diego, 12/3/61.
 George Blanda vs Oakland, 11/12/62.
 Skip Butler vs Buffalo, 9/19/76. 55 54 54 -RUSHING MOST ATTEMPTS - CAREER 907 – Charles Tolar, 1960 - 66. 732 – Hoyle Granger, 1966 - 70. MOST ATTEMPTS - SEASON 244 — Charles Tolar, 1962. 237 — Hoyle Granger, 1967. MOST ATTEMPTS - GAME 29 - Charles Tolar vs New York Titans, 12/1
28 - Charles Tolar vs Oakland, 11/11/62.
27 - Hoyle Granger vs San Diego, 12/16/67.
27 - Don Hardeman vs San Diego, 9/28/75.
MOST YARDS GAINED - CAREER 12/15/62. 3339 — Hoyle Granger, 1966 - 70. 3277 — Charles Tolar, 1960 - 66. MOST YARDS GAINED - SEASON 1194 — Hoyle Granger, 1967. 1012 — Charles Tolar, 1962. MOST YARDS GAINED - GAME 216 – Billy Cannon vs New York Titans, 12/10/61 (25-att). 183 – Hoyle Granger vs San Diego, 12/4/66 (19-att). MOST GAMES, 100 YARDS OR MORE RUSHING – CAREER 7 – Hoyle Granger, 1966 - 70. 5 – Charles Tolar, 1960 - 66. MOST GAMES 100 YARDS OR MORE RUSHING - SEASON 7 – Hoyle Granger, 1967. 5 – Charles Tolar, 1962. LONGEST RUN FROM SCRIMMAGE 91 - TD, Sid Blanks vs New York Jets, 12/13/64. 69 - TD, Hoyle Granger vs Oakland, 11/6/66. **MOST YARDS RUSHING -** ROOKIE SEASON 756 — Sid Blanks, 1964. 648 — Don Hardeman, 1975. 644 — Billy Cannon, 1960. 643 — Dave Smith, 1960. AVERAGE GAIN RUSHING HIGHEST AVERAGE GAIN - CAREER (100 attempts per season) 4.5 – Hoyle Granger, 1966 - 70 (732-3339). 4.3 – Ronnie Coleman, 1974 - 75 (227-983). 4.2 – Joe Dawkins, 1970 (124-517). 4.1 – Billy Cannon, 1960 -63 (512-2111). HEST AVERACE CAN HIGHEST AVERAGE GAIN - SEASON (100 attempts) 5.2 - Sid Blanks, 1964 (145-756). 5.0 - Hoyle Granger, 1967 (237-1194). HIGHEST AVERAGE GAIN - GAME (10 attempts) 10.7 - Billy Cannon vs Denver, 11/5/61 (11-118). TOUCHDOWNS RUSHING MOST TOUCHDOWNS RUSHING - CAREER 20 – Charles Tolar, 1960 - 66. 18 – Hoyle Granger, 1966 - 70. MOST TOUCHDOWNS RUSHING - SEASON 7 — Charles Tolar, 1962.
 7 — Billy Cannon, 1962.
 7 — Don Trull, 1966.
 7 — Hoyle Granger, 1968. MOST TOUCHDOWNS RUSHING - GAME George Blanda vs Los Angeles Chargers, 9/18/60,
 Billy Cannon vs New York Titans, 12/10/61.
 Bill Tobin vs New York Titans, 11/10/63.
 Sid Blanks vs New York Jets, 12/13/64. 3 -3 -MOST CONSECUTIVE GAMES SCORING RUSHING TOUCHDOWNS

3 — Robert Holmes, 1971. 3 — Willie Rodgers, 1974.

PASSING

MOST PASSES ATTEMPTED -- CAREER

2784 — George Blanda, 1960 - 66 (1347 completions). 1757 — Dan Pastorini, 1971-76 (995 completions)

MOST PASSES ATTEMPTED - SEASON

505 — George Blanda, 1964 (262 completions). 370 — Pete Beathard, 1969 (170 completions).

MOST PASSES ATTEMPTED - GAME

68 — George Blanda vs Buffalo, 11/1/64 (37 completions).
60 — George Blanda vs Oakland, 11/7/65.
55 — George Blanda vs Los Angeles Chargers, 11/13/60

(31 completions).

COMPLETIONS

MOST PASSES COMPLETED - CAREER

1347 – George Blanda, 1960 - 66 (2784 attempts). 995 – Dan Pastorini, 1971-76 (1757 attempts) MOST PASSES COMPLETED – SEASON

262 – George Blanda, 1962 (505 attempts). 180 – Pete Beathard, 1969 (370 attempts). MOST PASSES COMPLETED – GAME

37 -

 George Blanda vs Buffalo, 11/1/64 (68 attempts).
 George Blanda vs Los Angeles Chargers, 11/13/60 (55 attempts).

PASSING YARDAGE

MOST YARDS GAINED - CAREER

19149 - George Blanda, 1960 - 66. 10304 - Dan Pastorini, 1971-76. MOST YARDS GAINED - SEASON

3330 — George Blanda, 1961. 2455 — Pete Beathard, 1969. MOST YARDS GAINED – GAME

464 — George Blanda vs Buffalo, 10/29/61 (32-18). 457 — Jacky Lee vs Boston, 10/13/61 (41-27). 418 — George Blanda vs New York Titans, 11/19/61 (32-20).

LONGEST PASS COMPLETION

 98 — TD, Jacky Lee to Willard Dewveall vs San Diego, 11/25/62.
 95 — TD, George Blanda to Dick Compton vs Buffalo, 12
 92 — TD, Jacky Lee to Bill Groman vs Denver, 11/20/60. 12/5/60.

TOUCHDOWN PASSES

MOST TOUCHDOWN PASSES - CAREER

165 -- George Blanda, 1960 - 66. 53 -- Dan Pastorini, 1971-76. 29 -- Don Trull, 1964 - 69.

MOST TOUCHDOWN PASSES - SEASON

36 — George Blanda, 1961. 27 — George Blanda, 1962. 24 — George Blanda, 1960 & 1963.

MOST TOUCHDOWN PASSES - GAME

7 — George Blanda vs New York Titans, 11/19/61.
 6 — George Blanda vs New York Titans, 10/14/62.

MOST CONSECUTIVE GAMES TOUCHDOWN PASSES

14 4 — George Blanda, 1964 - 65. 9 — George Blanda, 1961 (including playoffs).

PASSES HAD INTERCEPTED

MOST PASSES HAD INTERCEPTED - CAREER

189 — George Blanda, 1960 - 66. 86 — Dan Pastorini, 1971-76.

MOST PASSES HAD INTERCEPTED - SEASON

42 — George Blanda, 1962. 21 — Pete Beathard, 1969. 21 — Dan Pastorini, 1971.

MOST PASSES HAD INTERCEPTED - GAME

6 — George Blanda vs Buffalo, 9/9/62.
 6 — George Blanda vs Denver, 11/14/65.

PASS RECEPTIONS

MOST PASS RECEPTIONS - CAREER

- 66

410 - Charles Hennigan, 1960 - 6 234 - Ken Burrough, 1971-76 177 - Charles Frazier, 1962 - 68. 175 - Charles Tolar, 1960 - 66.

MOST PASS RECEPTIONS - SEASON

101 — Charles Hennigan, 1964 (1,561 yards).
 82 — Charles Hennigan, 1961 (1,746 yards).
 MOST PASS RECEPTIONS — GAME

13 - Charles Hennigan vs Boston, 10/13/61 (272 yards).
12 - Sid Blanks vs San Diego, 9/12/64 (131 yards).
12 - Charles Hennigan vs Buifalo, 11/1/64 (160 yards).
12 - Charles Hennigan vs Boston, 11/29/64 (183 yards).

IOST CONSECUTIVE GAMES MAKING PASS RECEPTION

50 - Ken Burrough, 1971-76.

33 Bob McLeod, 1961 - 64 (35, including playoffs),
 Ode Burrell, 1964 - 66. 24 -

YARDS RECEIVING

MOST YARDS GAINED - CAREER

6823 - Charles Hennigan, 1960 - 66. 3955 - Ken Burrough, 1971-76. 3017 - Charles Frazier, 1962 - 68.

MOST YARDS GAINED - SEASON

1746 - Charles Hennigan, 1961 (82 receptions). 1546 - Charles Hennigan, 1964 (101 receptions).

MOST YARDS GAINED - GAME

2 -

272 — Charles Hennigan vs Boston, 10/13/61 (13 receptions).
232 — Charles Hennigan vs Buffalo, 10/29/61 (9 receptions).
214 — Charles Hennigan vs San Diego, 12/3/61 (10 receptions). LONGEST PASS RECEPTION

98 -

98 - TD, Willard Dewveall (Jacky Lee) vs San Diego, 11/25/62.
95 - TD, Dick Compton (George Blanda) vs Buffalo, 12/5/65.
92 - TD, Bill Groman (Jacky Lee) vs Denver, 11/20/60.

AVERAGE GAIN RECEIVING

HIGHEST AVERAGE GAIN - SEASON (35 receptions)

23.5 - Bill Groman, 1961 (50 receptions). 21.3 - Charles Hennigan, 1961 (82 receptions).

TOUCHDOWNS RECEIVING

MOST TOUCHDOWN PASSES - CAREER

51 — Charles Hennigan, 1960 - 66. 32 — Bill Groman, 1960 - 62. 24 — Ken Burrough, 1971-76. 22 — Charlie Frazler, 1962-68.

MOST TOUCHDOWN PASSES - SEASON

1961.

17 — Bill Groman, 1961. 12 — Bill Groman, 1960. 12 — Charles Hennigan, 196 12 — Charles Frazier, 1966.

MOST TOUCHDOWN PASSES - GAME

a - Bill Groman vs New York Titans, 10/23/60.
a - Billy Cannon vs New York Titans, 11/19/61.
a - Bill Groman vs New York Titans, 11/19/61.
a - Charles Hennigan vs San Diego, 12/5/61.
a - Charles Hennigan vs Buffalo, 9/28/63.
a - Willie Frazier vs New York Jets, 9/12/65.
a - Charles Frazier vs Denver, 9/3/66.
a - Mack Alston vs Cleveland, 10/12/75.
CONSECUTIVE CAMPES CATCHING TOUCHER

MOST CONSECUTIVE GAMES CATCHING TOUCHDOWN PASSES Bill Groman, 1961. Bill Groman, 1960. 8

4 - Charles Hennigan, 1961.

INTERCEPTIONS BY

MOST INTERCEPTIONS BY - CAREER

45 – Jim Norton, 1960 - 68. 30 – Freddy Glick, 1961 - 66. MOST INTERCEPTIONS BY – SEASON

12 - Freddy Glick, 1963. 10 - Miller Farr, 1967.

MOST INTERCEPTIONS BY - GAME

3 — Jim Norton vs Denver, 12/2/62.
 3 — W. K. Hicks vs Buffalo, 10/31/65.
 3 — Miller Farr vs New York Jets, 10/15/67.
 3 — Ken Houston vs Pittsburgh, 10/24/71.
 3 — Willie Alexander vs Oakland, 11/14/71.

MOST CONSECUTIVE GAMES PASSES INTERCEPTED BY

5 — Pete Jaquess, 1964. 4 — Freddy Glick, 1963. 4 — Jim Norton, 1967. 4 — Miller Farr, 1967.

INTERCEPTION YARDAGE

MOST YARDS GAINED - CAREER

650 — Ken Houston, 1967 - 71 (25 interceptions). 592 — Jim Norton, 1960 - 68 (45 interceptions). 484 — Miller Farr, 1967 - 69 (22 interceptions).

MOST YARDS GAINED - SEASON

264 — Miller Farr, 1967 (10 interceptions).
 220 — Ken Houston, 1971 (9 interceptions).
 180 — Freddy Glick, 1963 (12 interceptions).

MOST YARDS GAINED - GAME

 Miller Farr vs New York Jets, 10/15/67 (3 interceptions).
 Pete Jaquess vs Oakland, 9/19/64 (1 interception).
 Miller Farr vs Buffalo, 12/7/68 (2 interceptions). 128 98

92 -

LONGEST GAIN

98 TD, Pete Jaquess vs Oakland, 9/19/64.
 TD, Mark Johnston vs Kansas City, 10 90 10/27/63. 78 – Ken Houston vs Kansas City, 9/9/67.

TOUCHDOWNS ON INTERCEPTIONS

MOST TOUCHDOWNS - CAREER

9 – Ken Houston, 1967 - 71. 5 – Miller Farr, 1967 - 69. MOST TOUCHDOWNS – SEASON

4 – Ken Houston, 1971. 3 – Miller Farr, 1967. 2 – Ken Houston, 1967. 2 – Ken Houston, 1968. 2 – Miller Farr, 1968.

MOST TOUCHDOWNS - GAME

2 — Miller Farr vs Buffalo, 12/7/68. 2 — Ken Houston vs San Diego, 12/19/71.

PUNTING

MOST PUNTS - CAREER

519 – Jim Norton, 1960 - 68. 316 – Dan Pastorini, 1971-76.

MOST PUNTS - SEASON

84 — Jim Norton, 1965. 84 — Spike Jones, 1970.

MOST PUNTS - GAME

10 — Jim Norton vs Buffalo, 10/20/63.
 10 — Dan Pastorini vs New Orleans 10/3/76.
 10 — Dan Pastorini vs Pittsburgh, 10/15/72.

LONGEST PUNT

 79 — Jim Norton vs Kansas City, 11/22/64.
 74 — Dan Pastorini vs Cincinnati, 10/24/76.
 73 — Spike Jones vs Kansas City, 11/8/70.
 69 — David Beverly vs Dallas, 11/24/74. 79 -

AVERAGE YARDS PUNTING

HIGHEST PUNTING AVERAGE - CAREER

42.4 – Spike Jones, 1970 (84 punts). 42.3 – Jim Norton, 1960 - 68 (519 punts).

HIGHEST PUNTING AVERAGE - SEASON

44.2 - Jim Norton, 1965 (84 punts)

PUNT RETURNS

MOST PUNT RETURNS - CAREER

109 - Billy Johnson, 1974-76.

- Bobby Jancik, 1962 - 67. - Jerry LeVias, 1969 - 70. 64

60 - Jerry MOST PUNT RETURNS - SEASON

40 – Billy Johnson, 1975. 39 – Billy Johnson, 1976. 35 – Jerry LeVias, 1969. 30 – Billy Johnson, 1974.

MOST PUNT RETURNS - GAME

7 — Billy Johnson vs Tampa Bay, 9/12/76.
6 — Larry Carwell vs Buffalo, 10/27/68.
6 — Jerry LeVias vs Denver, 11/16/69.
6 — Billy Johnson vs Cincinnati, 10/5/75.

YARDS RETURNING PUNTS

MOST YARDS GAINED - CAREER

1418 - Billy Johnson, 1974-76 (109 returns) 632 - Bobby Jancik, 1962 - 67 (64 returns) 505 - Jerry LeVias, 1969 - 70 (60 returns).

MOST YARDS GAINED - SEASON

612 - Billy Johnson, 1975 (40 returns). 409 - Billy Johnson, 1974 (30 returns).

397 - Billv Johnson, 1976 (39 returns)

292 - Jerry LeVias, 1969 (35 returns).

MOST YARDS GAINED - GAME

127 — Billy Johnson vs Cincinnati, 10/5/75,
 104 — Billy Johnson vs Cleveland, 9/22/74,
 99 — Billy Johnson vs Miami, 11/16/75.

LONGEST PUNT RETURNS

83 — TD, Billy Johnson vs Miami, 11/16/75.
74 — Jeff Severson vs Los Angeles Rams, 10/7/73.
69 — TD, Ronnie Coleman vs Cincinnati, 10/24/76.
63 — TD, Billy Johnson vs Cincinnati, 10/5/75.

TOUCHDOWNS RETURNING PUNTS

MOST TOUCHDOWNS - CAREER

3 - Billy Johnson, 1974 - 75. MOST TOUCHDOWNS - SEASON

3 - Billy Johnson, 1975.

IOST TOUCHDOWNS - GAME

1 — Bobby Jancik vs Denver, 12/20/64. 1 — Billy Johnson vs Cincinnati, 10/5/75 (63). 1 — Billy Johnson vs Detroit, 10/26/75 (52). 1 — Billy Johnson vs Miami, 11/16/75 (83). 1 — Ronnie Coleman vs Cincinnati, 10/24/76. (69)

KICKOFF RETURNS

MOST KICKOFF RETURNS - CAREER

158 — Bobby Jancik. 1962 - 67. 88 — Billy Johnson, 1974-76. 64 — Jerry LeVias, 1969 - 70.

MOST KICKOFF RETURNS - SEASON

45 — Bobby Jancik, 1963. 38 — Jerry LeVias, 1969.

MOST KICKOFF RETURNS - GAME

8 — Bobby Jancik vs Boston, 12/8/63 (221 yards).
 8 — Bobby Jancik vs Oakland, 12/22/63 (240 yards).

YARDAGE RETURNING KICKOFFS

MOST YARDS GAINED - CAREER

4181 — Bobby Jancik, 1962 - 67. 2161 — Billy Johnson, 1974-76. 1538 — Jerry LeVias, 1969 - 70. 1382 — Zeke Moore, 1967 - 75.

MOST YARDS GAINED - SEASON

1317 — Bobby Jancik, 1963. 940 — Jerry LeVias, 1969. 871 — Bobby Jancik, 1966.

MOST YARDS GAINED - GAME

240 — Bobby Jancik vs Oakland, 12/22/63 (8 returns). 221 — Bobby Jancik vs Boston, 12/8/63 (8 returns).

LONGEST KICKOFF RETURN

104 — TD, Ken Hall vs New York Titans, 10/23/60.
103 — TD, Bob Gresham vs Cincinnati, 9/23/73.
93 — TD, Ode Burrell vs Boston, 11/1/73.

AVERAGE YARDAGE RETURNING KICKOFFS

HIGHEST AVERAGE - CAREER (75 returns)

26.4 - Bobby Jancik, 1962 - 67 (158-4181).

HIGHEST AVERAGE - SEASON (15 returns)

31.2 - Ken Hall, 1960 (19-594).

TOUCHDOWNS RETURNING KICKOFFS

MOST TOUCHDOWNS - CAREER

1

1 -

Ken Hall, 1960. Billy Cannon, 1960. Ode Burrell, 1964. Zeke Moore, 1967. Bob Gresham, 1973. Billy Johnson, 1975.

MOST TOUCHDOWNS - SEASON

SAME AS ABOVE

MOST TOUCHDOWNS -- GAME

1 - Ken Hall vs New York Titans, 10/23/60 (104 yards).
 1 - Billy Cannon vs Boston, 11/25/60 (88 yards).
 1 - Ode Burrell vs Boston, 11/6/64 (93 yards).
 1 - Zeke Moore vs Kansas City, 10/22/67 (92 yards).
 1 - Bob Gresham vs Cincinnati, 9/23/73 (103 yards).
 1 - Billy Johnson vs Cleveland, 10/12/75 (81 yards).



HOUSTON OILER TEAM RECORDS - OFFENSE GAMES

MOST GAMES WON (Regular Season)

 $\begin{array}{r} 11 - 1962 \\ 10 - 1960 \\ 10 - 1961 \end{array}$

-197510

FEWEST GAMES WON (Regular Season)

 $\begin{array}{r} 1 - 1972 \\ 1 - 1973 \\ 3 - 1966 \\ 3 - 1970 \end{array}$

MOST CONSECUTIVE GAMES WITHOUT DEFEAT (Regular Season)

10 - 1961 - 62

MOST CONSECUTIVE VICTORIES (All Games) 11 - 1961 - 62

SCORING

MOST POINTS - SEASON

513 - 1961 (523 including playoffs). 387 - 1962 (404 including playoffs). MOST POINTS - GAME

56 - vs New York Titans, 10/14/62. 55 - vs Oakland, 9/9/61. 55 - vs Denver, 11/5/61.

FEWEST POINTS - GAME

ST POIN IS - GAME 0 - vs Dallas Texans, 12/4/60 (0 - 24). 0 - vs San Diego, 12/1/63 (0 - 27). 0 - vs Kansas City, 10/12/69 (0 - 24). 0 - vs Boston, 11/12/69 (0 - 24). 0 - vs St. Louis, 11/1/70 (0 - 44). 0 - vs Cleveland, 11/9/71 (0 - 31). 0 - vs Oakland, 10/9/72 (0 - 34). 0 - vs Cleveland, 11/5/72 (0 - 20). 0 - vs Cleveland, 11/25/73 (0 - 32). 0 - vs Dallas, 11/24/74 (0 - 10). 0 - vs Pittsburgh, 12/11/76 (0-21). POINTS ROTH TEAMS

MOST POINTS, BOTH TEAMS - GAME

101 - Houston 49 vs Oakland 52, 12/22/63. 78 - Houston 38 vs Denver 40, 10/2/66.

NUMBER OF TIES - ALL-TIME

AUMBER OF THES - ALL-TIME 6 - vs Boston, 10/13/61 (31 - 31), - vs New York Jets, 10/15/67 (28 - 28), - vs Cincinnati, 11/9/69 (31 - 31), - vs Denver, 11/16/69 (20 - 20), - vs San Diego, 10/25/70 (31 - 31), - vs New Orleans, 10/3/71 (13 - 13), NUMBER OF SHUTOUTS BY OILERS

6 - vs Oakland, 9/9/61 (55 - 0). - vs Oakland, 9/10/66 (31 - 0). - vs New York Jets, 10/16/66 (24 - 0). - vs Boston, 10/13/68 (16 - 0). - vs New England, 9/21/75 (7 - 0). - vs Tampa Bay, 9/12/76 (20-0) LARGEST POINT MARGIN IN VICTORY

55 - vs Oakland, 9/9/61 (55 - 0). 44 - vs Denver, 11/5/61 (55 - 13)

SMALLEST POINT MARGIN IN VICTORY

1 - vs Miami, 11/16/75 (20 - 19). 1 - vs Oakland, 12/14/75 (27 - 26). 2 - vs Buffalo, 10/31/65 (19 - 17). 2 - vs Denver, 11/12/67 (20 - 18).

MOST POINTS, ONE QUARTER

28 - vs Kansas City (3Q), 10/24/65. 28 - vs San Diego (3Q), 12/19/71. 26 - vs Oakland (2Q), 12/17/61.

MOST POINTS, ONE QUARTER - BOTH TEAMS

49 - Houston (21) vs Oakland (28), (2Q), 12/22/63. 35 - Houston (26) vs Oakland (9), (2Q), 12/17/61. 35 - Houston (14) vs New York Jets (21), (4Q), 11/21/65. 35 - Houston (14) vs Kansas City (21), (4Q), 11/28/65. 35 - Houston (28) vs San Diego (7), (3Q), 12/19/71. 35 - Houston (7) vs Cincinnati (28), (4Q), 12/17/72.

MOST POINTS - EACH QUARTER

1st – 21 vs New York Titans, 11/19/61. 2nd – 26 vs Oakland, 12/17/61. 3rd – 28 vs Kansas City, 10/24/65. 3rd – 28 vs San Diego, 12/19/71. 4th – 24 vs Denver, 11/26/61. 7 POINTE PACIFIC DATA

MOST POINTS, EACH QUARTER BOTH TEAMS

1st -2nd -

3rd -

- 31 - Houston (14) vs Buffalo (17), 9/28/63, - 49 - Houston (21) vs Oakland (28), 12/22/63, - 35 - Houston (28) vs San Diego (7), 12/19/71, - 35 - Houston (14) vs New York Jets (21), 11/21/65, Houston (14) vs Kansas City (21), 11/28/65, Houston (7) vs Cincinnati (28), 12/17/72. 4th

10ST CONSECUTIVE GAMES SCORING 78-1963-69 (79 including playoffs). 40-1960-63 (43 including playoffs). **40ST TOUCHDOWNS - SEASON** AOST TOUCHDOWNS, BOTH TEAMS - GAME 14 - Houston (7) vs Oakland (7), 11/22/63. AOST TOUCHDOWNS - GAME 8 - vs New York Titans, 10/14/62. 7 - vs Oakland, 9/9/61. 7 - vs Denver, 11/5/61. 7 - vs New York Titans, 11/19/61. 7 - vs Oakland, 11/22/63. 7 - vs San Diego, 12/19/71. MOST TOUCHDOWN PASSES - SEASON FEWEST TOUCHDOWN PASSES - SEASON $\begin{array}{r} 10 - 1972 \\ 11 - 1973 \\ 11 - 1967 \end{array}$ MOST TOUCHDOWN PASSES - GAME 7 – vs New York Titans, 11/19/61. 7 – vs New York Titans, 10/14/62. MOST TOUCHDOWN PASSES, BOTH TEAMS – GAME 11 - Houston (5) vs Oakland (6), 12/22/63. 9 - Houston (7) vs New York Titans (2), 11/19/61. MOST PASSES HAD INTERCEPTED - SEASON 48 - 1962 (475 attempts). 37 - 1971 (423 attempts). 35 - 1965 (550 attempts). FEWEST PASSES HAD INTERCEPTED - SEASON 17 - 1975 (347 attempts). 19 - 1976 (423 attempts). 19 – 1974 (363 attempts). 19 – 1967 (333 attempts). 23 – 1970 (470 attempts). MOST PASSES HAD INTERCEPTED - GAME 6 - vs San Diego, 9/24/61. 6 - vs San Diego, 12/24/61. 6 - vs Buffalo, 9/9/62. 6 - vs Dallas Texans, 10/28/62. 6 - vs Boston, 11/1/63. MOST PASSES INTERCEPTED, BOTH TEAMS - GAME 13 - Houston (5) vs Denver (8), 12/2/62. PUNTING **MOST PUNTS - SEASON** $100 - 1976 \\ 85 - 1965$ 85 - 197285 - 1973FEWEST PUNTS - SEASON - 1964 54 -56 - 196156 - 1962MOST PUNTS - GAME 11 – vs Pittsburgh, 12/11/76 11 – vs Oakland, 12/31/60. 10 – vs Butfalo, 10/30/60. 10 – vs Butfalo, 10/20/63. 10 – vs Pittsburgh, 10/15/72. 10 – vs New Orleans, 10/3/76. **FEWEST PUNTS -**GAME 0 - vs Buffalo, 9/9/62. HIGHEST PUNTING AVERAGE - SEASON 43.7 - 1965PUNT RETURNS **MOST PUNT RETURNS - SEASON** $52 - 1968 \\ 49 - 1976$ $43 - 1969 \\ 43 - 1975$ FEWEST PUNT RETURNS - SEASON $15 - 1960 \\ 19 - 1961$

MOST PUNT RETURNS - GAME

10 — vs Tampa Bay, 9/12/76. 8 — vs Buffalo, 10/27/68. 7 — vs Denver, 11/16/68.

MOST YARDS GAINED PUNT RETURNS - SEASON

620 - 1975 498 - 1976 495 - 1974

443 - 1968

FEWEST YARDS GAINED PUNT RETURNS - SEASON 118 - 1961157 - 1966

MOST YARDS GAINED PUNT RETURNS - GAME

149 – vs Cleveland, 9/22/74. 127 – vs Cincinnati, 10/5/75. 113 – vs San Francisco, 12/7/75. 100 – vs Buffalo, 10/27/68.

HIGHEST PUNT RETURN AVERAGE - SEASON 14.4 - 197513.9 - 196013.1 - 1964

TOUCHDOWNS, PUNT RETURNS - SEASON MOST 3 --1975

MOST TOUCHDOWNS, PUNT RETURNS - GAME

1 - vs Denver, 12/20/64. 1 - vs Cincinnati, 10/5/75. 1 - vs Detroit, 10/26/75. 1 - vs Miami, 11/16/75.

- vs Cincinnati, 10/24/76. 1 -

KICKOFF RETURNS

MOST KICKOFF RETURNS - SEASON

77 - 196570 - 1963

FEWEST KICKOFF RETURNS - SEASON

 $43 - 1961 \\ 44 - 1967$

MOST KICKOFF RETURNS - GAME

10 – vs Oakland, 12/22/63. 9 – vs Boston, 12/8/62. 9 – vs Kansas City, 10/30/66. 9 – vs Minnesota, 10/13/74. MOST YARDS GAINED KICKOFF RETURNS – SEASON $1755 - 1963 \\ 1669 - 1965$

FEWEST YARDS GAINED KICKOFF RETURNS - SEASON 936 - 19611018 - 1967

MOST YARDS GAINED KICKOFF RETURNS -- GAME 269 - vs Oakland, 12/22/63. 244 - vs Boston, 12/8/63.

HIGHEST AVERAGE KICKOFF RETURNS - SEASON 25.9 - 196225.1 - 1963

MOST TOUCHDOWNS KICKOFF RETURNS - SEASON

2 -	л	9	6	0	
1		õ			

1 - 1967

 $1 - 1973 \\ 1 - 1975$

FUMBLES

MOST FUMBLES - SEASON 36 - 196035 - 19631963 FEWEST FUMBLES - SEASON 17 . 1962 MOST FUMBLES - GAME 8 - vs Pittsburgh, 12/9/73. 7 - vs Oakland, 9/11/60. MOST FUMBLES LOST - SEASON $\begin{array}{r} 24 - 1963 \\ 17 - 1960 \\ 17 - 1969 \\ 17 - 1975 \end{array}$ FEWEST FUMBLES LOST – SEASON $7 - 1968 \\ 9 - 1967$ MOST FUMBLES LOST - GAME 5 — vs Pittsburgh, 12/9/73. 4 — vs Oakland, 9/7/63. 4 — vs Kansas City, 10/12/69. MOST OPPONENTS' FUMBLES RECOVERED - SEASON 28 - 1960 (42 fumbles). 19 - 1975 (38 fumbles). -1976 (32 fumbles) 17 -

'EWEST OPPONENTS' FUMBLES RECOVERED – SEASON 8 – 1964 (20 fumbles). 8 – 1970 (22 fumbles).

AOST OPPONENTS' FUMBLES RECOVERED - GAME

7 - vs Kansas City, 10/12/69. PENALTIES **MOST PENALTIES - SEASON** $\begin{array}{r} 100 - 1976 \\ 100 - 1975 \\ 91 - 1971 \\ 90 - 1974 \end{array}$ FEWEST PENALTIES - SEASON 58 - 1963MOST PENALTIES - GAME 14 — vs Detroit, 10/17/71 (144 yards). 13 — vs Denver, 10/26/69 (140 yards). 13 — vs San Diego, 9/28/75 (130 yards). 13 — vs Cincınnati, 11/14/76 (77 yards) **FEWEST PENALTIES - GAME** 0 – vs Oakland, 12/9/62. 0 – vs Kansas City, 10/28/63. 0 – vs Buffalo, 11/1/64. MOST YARDS PENALIZED - SEASON 856 — 1965 (65 penalties). 856 — 1971 (91 penalties). 849 — 1975 (100 penalties). FEWEST YARDS PENALIZED - SEASON 565 — 1963 (58 penalties). 581 — 1972 (54 penalties). 633 — 1962 (63 penalties). MOST YARDS PENALIZED - GAME 180 - vs Buffalo, 10/21/65. 144 - vs Detroit, 10/17/71. 140 - vs Boston, 10/13/61. 140 - vs Denver, 10/26/69. EXTRA POINTS - FIELD GOALS MOST POINTS AFTER TOUCHDOWN - SEASON $\begin{array}{r} 65 - 1961 \\ 48 - 1962 \end{array}$ MOST POINTS AFTER TOUCHDOWN -GAME 8 - vs New York Titans, 10/14/62. MOST POINTS AFTER TOUCHDOWN - BOTH TEAMS 14 . - Houston (7) vs Oakland (7), 11/22/63. MOST FIELD GOALS ATTEMPTED - SEASON $40 - 1969 \\ 34 - 1960$ MOST FIELD GOALS ATTEMPTED - GAME 6 - vs Denver, 9/14/63. 6 - vs Cleveland, 10/12/75 MOST FIELD GOALS ATTEMPTED, BOTH TEAMS - GAME 10 - Houston (3) vs Buffalo (7), 12/5/65. 10 - Houston (3) vs Washington (7), 10/10/71. 9 - Houston (5) vs Buffalo (4), 10/31/65. 9 - Houston (4) vs Miami (5), 10/23/66. MOST FIELD GOALS - SEASON $\begin{array}{r} 19 - 1969 \\ 18 - 1970 \\ 18 - 1975 \\ 16 - 1976 \end{array}$ MOST FIELD GOALS - GAME 5 — vs Miami, 9/28/69. 4 — vs Buffalo, 10/31/65. 4 — vs Cleveland, 10/12/75. MOST FIELD GOALS, BOTH TEAMS -- GAME 7 — Houston (2) vs Washington (5), 10/10/71. 6 — Houston (1) vs Buffalo (5), 12/5/65. 6 — Houston (5) vs Miami (1), 9/28/69. MOST CONSECUTIVE GAMES SCORING FIELD GOALS 10 - 1964 - 6510 - 1966FIRST DOWNS MOST FIRST DOWNS - SEASON $293 - 1961 \\ 291 - 1964$ FEWEST FIRST DOWNS - SEASON 199 -1976

-35-

1970 - 1974 200 - 1974 201 - 1971 207 - 1967229 - 1965 MOST FIRST DOWNS - GAME 28 — vs San Diego, 9/12/64. 28 — vs Denver, 9/3/66. FEWEST FIRST DOWNS - GAME 4 - vs Cleveland, 10/21/73. 5 - vs Pittsburgh, 12/9/73. MOST FIRST DOWNS, BOTH TEAMS - GAME 53 - Houston (21) vs Kansas City (32), 10/24/65. 50 - Houston (24) vs Denver (26), 11/6/60. 50 - Houston (24) vs Los Angeles Chargers (26), 11/13/60. 50 - Houston (28) vs San Diego (22), 9/12/64. FEWEST FIRST DOWNS, BOTH TEAMS - GAME 18 - Houston (9) vs Buffalo (9), 9/17/67. 18 - Houston (9) vs Cincinnati (9), 10/31/71. MOST FIRST DOWNS RUSHING - SEASON $\begin{array}{r} 121 - 1975 \\ 111 - 1967 \\ 99 - 1968 \end{array}$ FEWEST FIRST DOWNS RUSHING - SEASON $\begin{array}{r} 62 - 1971 \\ 63 - 1965 \\ 68 - 1963 \end{array}$ MOST FIRST DOWNS RUSHING - GAME 17 – vs San Diego, 9/23/62. 16 – vs Denver, 11/12/67. FEWEST FIRST DOWNS RUSHING - GAME 0 - vs Los Angeles Chargers, 1 0 - vs Dallas Texans, 12/4/60. 0 - vs Denver, 12/2/62. 0 - vs Boston, 11/1/63. 11/13/60. MOST FIRST DOWNS PASSING - SEASON $193 - 1964 \\ 182 - 1961$ FEWEST FIRST DOWNS PASSING - SEASON $\begin{array}{r} 86-1967\\90-1975\\103-1974 \end{array}$ MOST FIRST DOWNS PASSING - GAME 24 — vs Buffalo, 11/1/64. 21 — vs Los Angeles Chargers, 11/13/60. FEWEST FIRST DOWNS PASSING – GAME 1 -- vs Pittsburgh, 12/9/73. 2 -- vs Buffalo, 10/11/64. 2 -- vs Buffalo, 9/17/67. 2 -- vs Cincinnati, 10/31/71. MOST FIRST DOWNS PENALTY -– SEASON $26 - 1960 \\ 26 - 1966$ FEWEST FIRST DOWNS PENALTY - SEASON $10 - 1967 \\ 13 - 1968$ MOST FIRST DOWNS PENALTY -- GAME vs Dallas Texans, 12/4/60.
 vs Kansas City, 10/30/66.

6 -

NET YARDS GAINED

(Rushing and Passing)

MOST YARDS GAINED - SEASON

 $6288 - 1961 \\ 4971 - 1962$

FEWEST YARDS GAINED - SEASON

 $\begin{array}{r} 3191 - 1972 \\ 3307 - 1973 \\ 3338 - 1974 \end{array}$

MOST YARDS GAINED - GAME

582 – vs Denver, 11/5/61. 573 – vs New York Titans, 12/10/61. 555 – vs New York Titans, 11/19/61.

FEWEST YARDS GAINED - GAME

83 — vs Pittsburgh, 12/9/73. 89 — vs Oakland, 10/9/72. 101 — vs Kansas City, 10/12/69. 106 — vs Cleveland, 10/21/73.

MOST YARDS GAINED, BOTH TEAMS - GAME

1063 - Houston (475) vs Oakland (588), 12/22/63. 1019 - Houston (467) vs Denver (552), 11/6/60.

FEWEST YARDS GAINED, BOTH TEAMS - GAME

242 - Houston (158) vs Pittsburgh (89), 12/1/74. 267 - Houston (177) vs Cincinnati (83), 10/31/71. 332 - Houston (139) vs Buffalo (193), 9/17/67.

RUSHING

MOST RUSHING ATTEMPTS - SEASON

 $\begin{array}{r} 526 - 1975 \\ 477 - 1967 \\ 474 - 1960 \end{array}$

FEWEST RUSHING ATTEMPTS - SEASON 324 - 1965327 - 1964

MOST RUSHING ATTEMPTS - GAME

56 — vs San Diego, 9/28/75. 55 — vs Oakland, 9/9/61. 51 — vs San Francisco, 12/7/75.

FEWEST RUSHING ATTEMPTS - GAME

9-vs Cincinnati, 10/24/76.

12 – vs Boston, 11/1/63. 14 – vs San Diego, 12/12/65. 14 – vs Oakland, 11/7/65.

MOST RUSHING ATTEMPTS, BOTH TEAMS - GAME

85 - Houston (33) vs New England (52), 9/21/75. 81 - Houston (56) vs San Diego (25), 9/28/75. 81 - Houston (33) vs Pittsburgh (48), 11/21/76 80 - Houston (55) vs Oakland (25), 9/9/61.

FEWEST RUSHING ATTEMPTS, BOTH TEAMS - GAME

39 - Houston (25) vs Denver (14), 12/2/62. 41 - Houston (17) vs Denver (24), 12/20/64. 42 - Houston (23) vs Oakland (19), 9/7/63. MOST YARDS GAINED RUSHING - SEASON

2122 - 19672068 - 19751896 - 1963

FEWEST YARDS GAINED RUSHING - SEASON

 $\begin{array}{r} 1106 - 1971 \\ 1175 - 1965 \\ 1194 - 1963 \end{array}$

MOST YARDS GAINED RUSHING - GAME

279 – vs Miami, 12/2/67. 277 – vs San Diego, 9/23/62. 266 – vs Los Angeles Chargers, 9/18/60. 266 – vs New York Titans, 12/10/61.

FEWEST YARDS GAINED RUSHING - GAME

19 — vs Boston, 11/1/63. 19 — vs San Diego, 12/12/65. MOST YARDS GAINED RUSHING, BOTH TEAMS – GAME

502 – Houston (104) vs Dallas Texans (398), 10/1/61. 418 – Houston (266) vs New York Titans (152), 12/10/61. FEWEST YARDS GAINED RUSHING, BOTH TEAMS – GAME

58 - Houston (72) vs Boston (-14), 11/25/60. 91 - Houston (52) vs Denver (39), 12/2/62.

HIGHEST AVERAGE GAIN RUSHING - SEASON

 $\begin{array}{r} 4.4 - 1967 \\ 4.2 - 1961 \\ 4.2 - 1964 \end{array}$

MOST TOUCHDOWNS RUSHING - SEASON

 $\begin{array}{r} 16 - 1968 \\ 15 - 1960 \\ 15 - 1961 \\ 15 - 1962 \end{array}$

MOST TOUCHDOWNS RUSHING - GAME

5 - vs Los Angeles Chargers, 9/18/60. MOST TOUCHDOWNS RUSHING, BOTH TEAMS - GAME

5 – Houston (5) vs Los Angeles Chargers (0), 9/18/60. 5 – Houston (3) vs Denver (2), 11/5/61. 5 – Houston (3) vs Oakland (2), 9/19/64. 5 – Houston (2) vs Kansas Citty (3), 11/28/65. 5 – Houston (2) vs Oakland (3), 11/7/65. 5 – Houston (2) vs Oakland (3), 12/19/71.

PASSING

MOST PASSES ATTEMPTED - SEASON

592 - 1964550 - 1965

FEWEST PASSES ATTEMPTED - SEASON

 $\begin{array}{r} 333 - 1967 \\ 347 - 1975 \\ 363 - 1974 \end{array}$

MOST PASSES ATTEMPTED - GAME

68 - vs Buffalo, 11/1/64 (37 completed). 61 - vs Oakland, 11/7/65 (27 completed).

FEWEST PASSES ATTEMPTED - GAME

11 - vs Buffalo, 11/10/74 (6 completed). 12 - vs Miami, 12/23/67 (5 completed). 13 - vs Cincinnati, 11/17/74 (11 completed).

MOST PASSES ATTEMPTED, BOTH TEAMS - GAME 97 – Houston (44) vs Denver (53), 12/2/62. 93 – Houston (55) vs Los Angeles Chargers (38), 11/13/60. 90 – Houston (35) vs Denver (55), 12/20/64. FEWEST PASSES ATTEMPTED, BOTH TEAMS – GAME 35 — Houston (23) vs Miami (12), 10/6/68. 36 — Houston (23) vs Pittsburgh (13), 11/21/76. 37 — Houston (14) vs Buffalo (23), 10/29/67. 39 — Houston (11) vs Buffalo (28), 11/10/74. MOST PASSES COMPLETED - SEASON 299 - 1964261 - 1963FEWEST PASSES COMPLETED - SEASON 144 - 1967165 - 1975181 - 1972MOST PASSES COMPLETED - GAME 37 - vs Buffalo, 11/1/64, (68 attempts). 35 - vs Denver, 12/20/64, (55 attempts). FEWEST PASSES COMPLETED -GAME 3 – vs Kansas City, 10/22/67, (14 attempts). 4 – vs Oakland, 10/9/72, (25 attempts). 5 – vs Miami, 12/28/67, (12 attempts). MOST PASSES COMPLETED, BOTH TEAMS – GAME 53 – Houston (18) vs Denver (35), 12/20/64. 50 – Houston (24) vs Denver (26), 10/21/62. FEWEST PASSES COMPLETED, BOTH TEAMS – GAME 13 – Houston (7) vs Miami (6), 10/6/68. 13 – Houston (6) vs Cincinnati (7), 10/31/71. 14 – Houston (8) vs Denver (6), 10/1/67. MOST YARDS GAINED PASSING (Net) - SEASON 4392 - 19613576 - 1964FEWEST YARDS GAINED PASSING (Net) - SEASON $390 - 1967 \\ 670 - 1972 \\ 869 - 1975$ 1390 1869 MOST YARDS GAINED PASSING (Net) - GAME 464 – vs Buffalo, 10/29/61. 448 – vs Boston, 10/13/61. 407 – vs New York Titans, 11/19/61. FEWEST YARDS GAINED PASSING (Net) - GAME 0 - vs Pittsburgh, 10/15/72. 1 - vs Oakland, 10/9/72. 25 - vs Pittsburgh, 12/9/73. MOST YARDS GAINED PASSING, BOTH TEAMS (Net) - GAME Houston (342) vs Oakland (407), 12/22/63.
 Houston (276) vs Denver (461), 11/6/60.
 Houston (464) vs Buffalo (252), 10/29/61. 749 737 FEWEST YARDS GAINED PASSING, BOTH TEAMS (Net) - GAME BOTH TEAMS (Net) - GAME 31 – Houston (83) vs Cincinnati (-52), 10/31/71, 46 – Houston (0) vs Pittsburgh (46), 10/15/72, 125 – Houston (76) vs Denver (49), 10/1/67. MOST TIMES TACKLED ATTEMPTING TO PASS - SEASON $\begin{array}{r} 45 - 1972 \\ 43 - 1973 \\ 39 - 1976 \\ 36 - 1969 \end{array}$ FEWEST TIMES TACKLED ATTEMPTING TO PASS - SEASON $11 - 1962 \\ 14 - 1961$ MOST TIMES TACKLED ATTEMPTING PASSES - GAME 9 - vs Boston, 12/8/63. 9 - vs New York Jets, 12/6/69. MOST TIMES TACKLED ATTEMPTING PASSES, BOTH TEAMS – GAME 11 — Houston (9) vs Boston (2), 12/8/63. 10 — Houston (1) vs New York Titans (9), 10/14/62. 10 — Houston (7) vs Dallas Cowboys (3), 12/20/70. 10 — Houston (1) vs Cincinnati (9), 10/31/71. BUM PHILLIPS AT A POST GAME MEDIA AFTER CONFERENCE A FOURTH STRAIGHT LOSS: "I don't need questions, I need answers."

HOUSTON OILER TEAM RECORDS - DEFENSE

SCORING

FEWEST POINTS ALLOWED - SEASON $\begin{array}{r} 199 - 1967 \\ 226 - 1975 \\ 242 - 1961 \end{array}$ MOST POINTS ALLOWED - SEASON $\begin{array}{r} 458 - 1973 \\ 429 - 1965 \\ 396 - 1966 \\ 380 - 1972 \end{array}$ FEWEST TOUCHDOWNS ALLOWED - SEASON 18 -26 -27 -1967 -1968 - 1975MOST TOUCHDOWNS ALLOWED - SEASON $53 - 1973 \\ 50 - 1965$ 50 - 196647 - 1963FIRST DOWNS FEWEST FIRST DOWNS ALLOWED - SEASON 183 - 1969198 - 1968217 - 1962MOST FIRST DOWNS ALLOWED - SEASON $282 - 1960 \\ 274 - 1974 \\ 271 - 1965$ FEWEST FIRST DOWNS ALLOWED RUSHING - SEASON $\begin{array}{r} 75 - 1962 \\ 77 - 1969 \\ 85 - 1970 \end{array}$ MOST FIRST DOWNS ALLOWED RUSHING - SEASON $\begin{array}{r} 147 - 1972 \\ 138 - 1973 \\ 132 - 1965 \end{array}$ FEWEST FIRST DOWNS ALLOWED PASSING - SEASON 89 - 1976 $93 - 1969 \\ 96 - 1968 \\ 97 - 1971$ MOST FIRST DOWNS ALLOWED PASSING - SEASON 1960 164 -150 - 1964137 - 19751975 FEWEST FIRST DOWNS ALLOWED PENALTY -- SEASON $13 - 1968 \\ 13 - 1969$ 15 - 1974MOST FIRST DOWNS ALLOWED PENALTY -- SEASON $28 - 1960 \\ 28 - 1965 \\ 27 - 1970$ NET YARDS ALLOWED (Rushing and Passing) FEWEST YARDS ALLOWED -- SEASON $3375 - 1968 \\ 3773 - 1969 \\ 3795 - 1971$ MOST YARDS ALLOWED - SEASON $5241 - 1964 \\ 5153 - 1965 \\ 4940 - 1966$ RUSHING

FEWEST YARDS ALLOWED RUSHING - SEASON 1027 - 19601556 - 19691569 - 1962MOST YARDS ALLOWED RUSHING - SEASON 2683 - 19652591 - 19722410 - 1973 $-1972 \\ -1973$ FEWEST TOUCHDOWNS ALLOWED RUSHING - SEASON 6 1960 $-1967 \\ -1968$ 7 9 -

MOST TOUCHDOWNS ALLOWED RUSHING - SEASON $23 - 1972 \\ 22 - 1971$ 19 - 1973FEWEST YARDS ALLOWED RUSHING - GAME 14 — Boston, 11/25/60. 5 — San Francisco, 12/7/75. 10 — Boston, 12/18/60. 18 — Buffalo, 10/30/60. -14 MOST YARDS ALLOWED RUSHING - GAME 398 398 — Dallas Texans, 10/1/61. 302 — Kansas City, 10/24/65. 290 — Buffalo, 11/1/64. 290 -PASSING FEWEST YARDS ALLOWED PASSING - GAME -52 - vs Cincinnati, 10/31/71. -7 - vs Denver, 9/3/66. 9 - vs Pittsburgh, 12/1/74. 10 - vs Buffalo, 12/7/68. MOST YARDS ALLOWED PASSING - GAME 405 — vs Buffalo, 11/11/64. 401 — vs Denver, 11/6/60. 363 — vs New York Titans, 1 10/23/60. FEWEST YARDS ALLOWED PASSING (Net) - SEASON 1671 - 19681914 - 19762072 - 19712217 - 1969MOST YARDS ALLOWED PASSING (Net) - SEASON 3874 - 1960 3315 - 1964 3162 - 1966MOST OPPONENTS TACKLED ATTEMPTING PASSES - SEASON $50 - 1976 \\ 45 - 1975$ $41 - 1961 \\ 40 - 1974$ FEWEST TOUCHDOWN PASSES ALLOWED - SEASON 10 1967 $11 - 1971 \\ 12 - 1972$ MOST TOUCHDOWN PASSES ALLOWED - SEASON $35 - 1966 \\ 28 - 1960$ 27 - 1965INTERCEPTIONS BY MOST OPPONENTS' PASSES INTERCEPTED BY -- SEASON 36 - 196335 -1962-1961FEWEST OPPONENTS' PASSES INTERCEPTED BY -- SEASON 6 - 197211 - 197617 - 1973 $18 - 1966 \\ 18 - 1970$ MOST CONSECUTIVE GAMES INTERCEPTING PASSES 17 - 1963 - 64 12 - 1961 - 62 (13 including playoffs) 10 - 1960 10 - 1968 - 69 MOST YARDS RETURNED INTERCEPTED PASSES - SEASON $\begin{array}{c} 676 - 1967 \ (26) \\ 456 - 1971 \ (23) \\ 453 - 1963 \ (36) \\ 431 - 1973 \ (30) \end{array}$ MOST YARDS GAINED RETURNING INTERCEPTED PASSES - GAME 245 - vs New York Jets, 10/15/67 (6 intercepts). 168 - vs Oakland, 9/19/63 (5 intercepts). MOST TOUCHDOWNS **RETURNING INTERCEPTED PASSES – SEASON** -1967 $5 - 1968 \\ 4 - 1969$ MOST TOUCHDOWNS **RETURNING INTERCEPTED PASSES - GAME** 3 - vs San Diego, 12/19/71. 2 - vs New York Jets, 10/15/67. 2 - vs Buffalo, 12/7/68.

PUNT RETURNS

FEWEST PUNT RETURNS BY OPPONENTS - SEASON

20 - 1961

28 - 196028 - 1962

MOST PUNT RETURNS BY OPPONENTS - SEASON

- $\begin{array}{r} 60 1976 \\ 56 1974 \\ 52 1970 \end{array}$
- 48 196547 1975

FEWEST YARDS ALLOWED

ON PUNT RETURNS BY OPPONENTS - SEASON

 $\begin{array}{r} 196 - 1969 \\ 258 - 1960 \\ 259 - 1962 \end{array}$

MOST YARDS ALLOWED

ON PUNT RETURNS BY OPPONENTS – SEASON

 $\begin{array}{r} 668 - 1976 \\ 500 - 1974 \\ 498 - 1965 \\ 484 - 1963 \\ 441 - 1970 \end{array}$

KICKOFF RETURNS

FEWEST KICKOFFS RETURNED BY OPPONENTS - SEASON

- $\begin{array}{r} 32 1970 \\ 37 1973 \\ 38 1969 \\ 41 1971 \end{array}$

MOST KICKOFFS RETURNED BY OPPONENTS – SEASON

- $\begin{array}{r} 64 1961 \\ 61 1975 \\ 60 1966 \\ 55 1962 \end{array}$
- FEWEST YARDS ALLOWED

ON KICKOFF RETURNS BY OPPONENTS - SEASON

- $\begin{array}{r} 741 1970 \\ 792 1969 \\ 811 1973 \\ 862 1971 \end{array}$

MOST YARDS ALLOWED

ON KICKOFF RETURNS BY OPPONENTS - SEASON

 $\begin{array}{r} 1481 - 1961 \\ 1355 - 1966 \\ 1355 - 1975 \\ 1299 - 1968 \end{array}$



OILERS' LONGEST PLAYS, 1960 - 76

RUNS FROM SCRIMMAGE

RUNS FROM 91-yards-	M SCRIMMAGE TD, Sid Blanks, 12/13/64, at Houston 33, New York			
69-yards-	17. TD, Hoyle Granger, 11/6/66, at Oakland 38, Houston			
68-yards- 67-yards- 65-yards-	23. Sid Blanks, 9/19/64, at Houston 42, Oakland 28. Hoyle Granger, 11/26/67, at Houston 27, Boston 6. Dave Smith, 10/30/60, at Buffalo 25, Houston 24. TD, Billy Cannon, 12/12/62, at New York 10, Hous- ton 44.			
64-yards-	TD, Billy Cannon, 12/12/62, at New York 10, Hous- ton 44.			
64-yards-	Hoyle Granger, 12/23/67, at Miami 10, Houston 41.			
PASS PLAY				
98-yards-	TD, Jacky Lee to Willard Dewveall, 11/25/62, at Houston 33, San Diego 27,			
95-yards-	TD, George Blanda to Dick Compton, 12/5/65, at Houston 18, Buffalo 29.			
92-yards-	TD, Jacky Lee to Bill Groman, 11/20/60, at Houston 20, Denver 10.			
88-yards-	TD, George Blanda to Billy Cannon, 1/1/61, at Hous- ton 24, Los Angeles 16 (Championship).			
87-yards-	Houston 20, Cincinnati 30,			
86-yards-	TD, Pete Beathard to Jerry LeVias, 11/16/69, at Denver 20, Houston 20.			
PASS INTER	RCEPTION RETURNS			
98-yards-	TD, Pete Jaquess, 9/19/64, at Houston 42, Oakland 28.			
90-yards-	TD, Mark Johnston, 10/27/63, at Houston 28, Kansas City 7.			
87-yards- 78-yards-	Joe Blahak, 12/9/73, at Pittsburgh 33, Houston 7. Ken Houston, 9/9/67, at Houston 20, Kansas City 25. Gary Cutsinger, 10/31/65, at Buffalo 17, Houston 19. Miller Farr, 10/15/67, at New York 28, Houston 28. TD, Ken Houston, 9/14/68, at Miami 10, Houston 24.			
72-yards- 67-yards-	Gary Cutsinger, 10/31/65, at Buffalo 17, Houston 19. Miller Farr, 10/15/67, at New York 28, Houston 28.			
66-yards-	TD, Ken Houston, 9/14/68, at Miami 10, Houston 24.			
PUNTS	Sim Norton 11/22/64 at Houston 10 Kanena City 28			
79-yards- 74-yards-	Jim Norton, 11/22/64, at Houston 19, Kansas City 28, Dan Pastorini, 10/24/76, at Houston 7, Cincinnati 27,			
73-yards-	Dan Pastorini, 10/24/76, at Houston 7, Cincinnati 27, Spike Jones, 11/8/70, at Kansas City 24, Houston 9, Roy Gerela, 9/14/69, at Oakland 21, Houston 17, David Beverly, 11/24/74, at Houston 0, Dallas 10, Jim Norton, 12/22/63, at Oakland 52, Houston 49, Dan Pastorini, 11/9/75, at Pittsburgh 24, Houston 17.			
70-yards- 69-yards-	David Beverly, 11/24/74, at Houston 0, Dallas 10.			
68-yards-	Jim Norton, 12/22/63, at Oakland 52, Houston 49.			
68-yards-				
PUNT RETU 83-yards-	TD, Billy Johnson, 11/16/75, at Houston 20, Miami			
82-yards-	TD, Bobby Jancik, 12/20/64, at Houston 34, Denver			
76-yards-	15. Billy Johnson 12/7/75 at San Francisco 13 Houston			
69-yards-	27. TD, Ronnie Coleman, 10/24/76, at Houston 7, Cincin- nati 27.			
63-yards-	TD, Billy Johnson, 10/5/75, at Houston 19, Cincinnati			
56-yards-	21			
54-yards- 52-yards-	Bobby Jancik, 11/1/63, at Boston 45, Houston 3. Larry Carwell, 10/1/67, at Houston 10, Denver 6. TD, Billy Johnson, 10/26/75, at Houston 24, Detroit 8.			
51-yards-	Billy Cannon, 9/18/60, at Houston 38, Los Angeles 28.			
KICKOFF R				
104-yards-	TD, Ken Hall, 10/23/60, at New York 28, Houston 42.			
103-yards	TD, Bob Gresham, 9/23/73, at Cincinnati 24, Houston 10.			
93-yards- 92-yards-	TD, Ode Burrell, 11/1/63, at Houston 17, Boston 34. TD, Zeke Moore, 10/22/67, at Kansas City 19, Hous- ton 24.			
88-yards-	TD, Billy Cannon, 12/18/60, at Houston 37, Boston 21.			
87-yards- 81-yards-	Jerry LeVias, 11/9/69, at Houston 31, Cincinnati 31. TD, Billy Johnson, 10/12/75, at Cleveland 10, Hous-			
77-yards- FIELD GOA	ton 40. Ken Hall, 12/18/60, at Houston 37, Boston 21. ALS			
55-yards-	George Blanda, 12/3/61, at Houston 33, San Diego 13. George Blanda, 11/12/62, at Houston 32, Oakland 17.			
54-yards- 54-yards-				
53-yards-	George Blanda, 10/22/61, at Houston 38, Dallas 7.			
53-yards- 53-yards-	George Blanda, 12/11/60, at Houston 31, Buffalo 23. George Blanda, 10/14/62, at Houston 17, Buffalo 14			
51-yards-	George Blanda, 12/4/66, at Houston 22, San Diego 28.			
50-yards- 50-yards-	George Blanda, 10/22/61, at Houston 38, Dallas 7. George Blanda, 10/22/61, at Houston 31, Buffalo 23. George Blanda, 12/11/60, at Houston 17, Buffalo 14. George Blanda, 10/14/62, at Houston 17, Buffalo 14. George Blanda, 12/4/66, at Houston 22, San Diego 28. George Blanda, 10/30/60, at Buffalo 25, Houston 24. George Blanda, 9/18/66, at New York 52, Houston 13.			
50-yards-	13. Roy Gerela, 9/28/69, at Houston 22, Miami 10.			
FIELD GOAL RETURNS (Runbacks of missed FG attempts)				
71-yards-	TD, Ken Houston, 10/15/67, at New York 28, Hous- ton 28.			
62-yards-	TD, Mark Johnston, 11/26/61, at Houston 45, Denver			

60-yards- Bobby Gordon, 11/6/60, at Denver 25, Houston 45.

OPPONENTS' LONGEST PLAYS, 1960 - 76

(OPPONENTS' LONGEST PLAYS, 1960 - 76
1UNS FROM 80-yards-	A SCRIMMAGE TD, Wray Carlton, Buffalo, 12/5/65, at Houston 18, Buffalo
79-yards-	29. Bill Mathis, New York, 11/21/65, at New York 41, Houston
77-yards-	14. TD. Mike Garrett, Kansas City, 10/30/66, at Kansas City 48.
73-yards-	Houston 23. TD. Jack Spikes, Dallas, 10/1/61, at Dallas 26, Houston 21.
72-yards-	TD, Clemon Daniels, Oakland, 12/9/62, at Houston 32, Oak-
69-yards-	TD, Hewritt Dixon, Oakland 12/31/67, at Oakland 41, Hous- ton 7 (Championship Game). TD, Mack Lee Hill, Kansas City, 11/28/65, at Kansas City 52,
66-yards-	Houston 21. TD, Ron Lee, Baltimore, 11/1/76, at Baltimore 38, Houston
63-yards-	14.
PASS PLAYS 94-yards-	TD, Jack Kemp to Glenn Bass, Buffalo, 10/11/64, at Hous-
90-yards-	TD, Jack Kemp to Glenn Bass, Buffalo, 10/11/64, at Hous- ton 17, Buffalo 48. TD, John McCormick to Bob Scarpitto, Denver, 10/17/65, at
85-yards-	Denver 28, Houston 17, TD, Tom Flores to Art Powell, Oakland, 9/7/63, at Houston 13, Oakland 24.
81-yards-	13, Oakland 24. TD, Dan Fouts to Charlie Joiner, San Diego, 10/17/76, at San Diego 30, Houston 27. TD, Tom Flores to Art Powell, Oakland, 12/22/63, at Oak- land 52, Houston 49. TD, Gorge Wilson to Bo Roberson, Miami, 10/23/66, at Houston 13, Miami 20.
80-yards-	TD, Tom Flores to Art Powell, Oakland, 12/22/63, at Oak-
80-yards-	TD, George Wilson to Bo Roberson, Miami, 10/23/66, at Houston 13 Miami 20
80-yards-	Diego 30 Houston 14
80-yards-	TD, Marty Domres to Lance Alworth, San Diego, 10/25/70, at San Diego 31, Houston 31.
80-yards-	TD, Fran Tarkenton to John Gilliam, Minnesota, 10/13/74, at Minnesota 51, Houston 10.
	CEPTION RETURNS
98-yards- 91-yards-	TD, Bob Suci, Boston, 11/1/63, at Boston 45, Houston 3. Booker Edgerson, Buffalo, 11/1/64, at Buffalo 24, Houston 10.
86-yards-	TD, Glen Edwards, Pittsburgh, 9/30/73, at Houston 7, Pitts- burgh 36.
84-yards-	TD, Wayne Fontes, New York, 12/15/62, at New York 10, Houston 44.
78-yards- 76-yards-	TD, Jim Hunt, Boston, 11/1/63, at Boston 45, Houston 3. Charlie McNell, San Diego, 9/24/61, at San Diego 34, Hous- ton 24.
PUNTS	and the same share and as a second second second second
78-yards- 78-yards-	Marv Bateman, Buffalo, 9/19/76, Houston 13, at Buffalo 3, Paul Maguire, Buffalo, 9/21/69, at Buffalo 3, Houston 17.
72-yards- 71-yards- 71-yards-	Paul Maguire, Buffalo, 9/21/69, at Buffalo 3, Houston 17. Ray Guy, Oakland, 12/2/73, at Houston 6, Oakland 17. Bob Scarpitto, Denver, 11/12/67, at Denver 18, Houston 20. Don Cockroft, Cleveland, 10/22/70, at Cleveland 28, Hous-
70-yards-	George Herring, Denver, 11/20/60, at Houston 20, Denver
70-yards-	10. Jerrell Wilson, Kansas City, 11/28/68, at Kansas City 24.
PUNT RETU	Houston 10. JRNS
93-yards-	TD, Billy Baird, New York, 11/10/63, at Houston 31, New York 27.
85-yards-	TD, Jon Staggers, Green Bay, 11/19/72, at Houston 10, Green Bay 10.
67-yards-	TD, Claude Gibson, Oakland, 12/22/63, at Oakland 52, Houston 49.
67-yards-	TD, Floyd Little, Denver, 11/17/68, at Houston 38, Denver 17.
63-yards-	17, TD, Leslie Duncan, San Diego, 12/12/65, at Houston 26, San Diego 37.
KICKOFF R 100-yards-	
100-yards-	TD, Art Baker, Buffalo, 9/9/62, at Buffalo 23, Houston 28, TD, Goldie Sellers, Denver, 10/2/66, at Denver 40, Houston 38.
95-yards- 95-yards- 90-yards-	Bob Neff, Miami, 9/14/68, at Miami 10, Houston 24. TD, Ike Hill, Chicago, 10/28/73, at Chicago 35, Houston 14. TD, Charlie Mitchell, Denver, 9/14/63, at Houston 20, Den- ver 14.
89-yards-	ver 14. TD, Larry Garron, Boston, 10/31/61, at Boston 31, Houston 31.
88-yards-	TD, Goldie Sellers, Denver, 9/3/66, at Houston 45, Denver 7.
FIELD GOA 54-yards-	LS Jan Stenerud, Kansas City, 9/9/67, at Houston 20, Kansas City 25.
51-yards-	City 25. Gene Mingo, Denver, 11/6/60, at Denver 25, Houston 45. Horst Muhlmann, Cincinnati, 10/4/70, at Cincinnati 13,
51-yards-	Houston 20.
51-yards-	Horst Muhlmann, Cincinnati, 12/17/72, at Houston 17, Cin- cinnati 61.
50-yards-	Jim Turner, New York, 12/13/64, at Houston 33, New York 17.
50-yards-	Dennis Partee, San Diego, 12/19/71, at Houston 49, San Diego 33.
48-yards- 48-yards- 48-yards-	Diego 33. Mack Yoho, Buffalo, 12/11/60, at Houston 31, Buffalo 23. Booth Lusteg, Miami, 12/23/67, at Miami 10, Houston 41. Dennis Partee, San Diego, 9/21/68, at San Diego 30, Houston
48-yards-	14. Jim Turner, New York, 10/20/68, at New York 26, Houston 17.
FIELD GOA 97-yards-	L RETURNS (Runbacks of missed FG attempts) TD, Marshall Starks, New York, 9/22/63, at New York 24, Houston 17.

THE LAST TIME

PUNT RETURNED FOR A TD:

By Oilers - Ronnie Coleman vs Cincinnati, Oct. 24, 1976

(69 yards) Jon Staggers, Green Bay Packers, Nov. 19, 1972 (85 yards) By Opp -

KICKOFF RETURNED FOR A TD:

Billy Johnson vs Cleveland, Oct. 12, 1975 (81 By Oilers yards)

Ike Hill, Chicago Bears, Oct. 28, 1973 (95 yards) By Opp. FUMBLE RETURNED FOR A TD:

- C.L. Whittington vs New Orleans Saints, Oct. 3, By Oilers -

1976 (96 yards) Melvin Morgan, Cincinnati Bengals, Oct. 24, By Opp. 1976 (80 yards)

INTERCEPTION RETURNED FOR A TD:

By Oilers - Zeke Moore vs New York Jets, Nov. 3, 1974 (22 yards)

Stan White, Baltimore Colts, Nov. 4, 1973 By Opp. -(19 yards)

CONVERTED A FG OVER 50 YARDS:

By Oilers - Skip Butler vs Buffalo Bills, Sept. 19, 1976 (54 yards)

Chris Bahr, Cincinnati Bengals, Nov. 14, 1976 By Opp. -(50 yards)

CONVERTED 4 FG's IN A GAME:

By Oilers - Skip Butler vs Cleveland Browns, Oct. 12, 1975 By Opp. - Rich Szaro, New Orleans Saints, Oct. 3, 1976 SCORED 3 TD's IN A GAME, RECEIVING:

By Oilers – Mack Alston vs Cleveland Browns, Oct. 12, 1975 By Opp. – Haven Moses, Denver Broncos, Oct. 14, 1973 SCORED 3 TD's IN A GAME, RUSHING:

By Oilers - Sid Blanks vs New York Jets, Dec. 13, 1964 By Opp. - Otis Armstrong, Denver Broncos, Dec. 8, 1974 SCORED A SAFETY:

By Oilers - Robert Brazile vs Cincinnati Bengals, Nov. 30, 1975 (Blocked Punt recovered in end zone by Bengals)

By Opp. - Loren Toews, Pittsburgh Steelers, Nov, 21, 1976

SCORED A TD 75 PLUS YARDS ON A PASS: By Oiler – Ken Burrough vs Cleveland Browns, Dec. 10, 1976 (75 yards from Dan Pastorini)

Charlie Joiner, San Diego Chargers, Oct. 17, 1976 (81 yards from Dan Fouts) By Opp.

SCORED A TD 50 PLUS YARDS, RUSHING:

By Oilers Hoyle Granger vs Oakland Raiders, Nov. 6, 1966 (69 yards)

Gregg Pruitt, Cleveland Browns, Nov. 11, 1973 By Opp. (53 yards)

A QUARTERBACK PASSED FOR 300 PLUS YARDS IN A GAME: Dan Pastorini vs San Diego, Oct. 17, 1976 By Oilers -

(329 yards) Ken Anderson, Cincinnati Bengals, Oct. 27, 1974 (352 yards) By Opp. -

A QUARTERBACK PASSED FOR 5 TD's IN A GAME:

By Oilers – George Blanda vs Denver Broncos, Oct. 17, 1965 By Opp. – Craig Morton, Dallas Cowboys, Dec. 20, 1970

A QUARTERBACK ATTEMPTED 40 PLUS PASSES IN A GAME:

Dan Pastorini vs Cincinnati Bengals, Oct. 24, By Oilers -1976 (41)

By Opp. -Mike Phipps, Cleveland Browns, Dec. 21, 1975 (42)

A QUARTERBACK COMPLETED 25 PLUS PASSES IN A GAME: - Dan Pastorini vs San Diego Chargers, Oct. 17, By Oilers -1976 (25)

Ken Anderson, Cincinnati Bengals, Oct. 27, By Opp. -1974 (30)

A RUNNING BACK GAINED 120 PLUS YARDS:

By Oilers - Ronnie Coleman vs San Diego Chargers, Sept. 15, 1974 (123 yards)

By Opp. - Lydell Mitchell, Baltimore Colts, Nov. 1, 1976 (136 yards)

RUNNING BACK MADE 25 PLUS RUSHING ATTEMPTS: By Oilers - Fred Willis vs Cincinnati Bengals, Nov. 14, 1976 (26)

By Opp. Lydell Mitchell, Baltimore Colts, Nov. 1, 1976 (28)

PLAYER MADE 10 PLUS RECEPTIONS IN A GAME:

By Oilers - Fred Willis vs Denver Broncos, Oct. 14, 1973 (11 for 53 yards)

Ed Podalak, Kansas City Chiefs, Sept. 29, 1974 By Opp. -(10 for 64 yards)

PLAYER GAINED 140 PLUS YARDS RECEIVING:

By Oilers - Ken Burrough vs New York Jets, Nov. 3, 1974 (145 yards) Bob Hayes, Dallas Cowboys, Dec. 20, 1970

By Opp. -(187 yards)

A PLAYER MADE TWO INTERCEPTIONS IN A GAME:

-C.L. Whittington vs Tampa Bay Buccaneers, By Oilers -September 12, 1976 Stan White, Baltimore Colts, Nov. 4, 1973

By Opp. -**A PLAYER MADE A 70 PLUS YARD PUNT:**

By Oilers - Dan Pastorini vs Cincinnati Bengals, Oct. 24, 1976 (74 yards)

Mary Bateman, Buffalo Bills, Sept. 19, 1976 By Opp. (78 yards)

A PLAYER MADE 3 PLUS SACKS IN A GAME:

By Oilers - Elvin Bethea vs San Diego, Oct. 17, 1976 (4 sacks)

By Opp. - Harvey Martin, Dallas Cowboys, Nov. 24, 1974 (3 sacks)

A SHUTOUT WAS REGISTERED:

By Oilers – Sept. 12, 1976 vs Tampa Bay Buccaneers (20-0) By Opp. – Dec. 11, 1976 by Pittsburgh Steelers (21-0) SCORED 40 PLUS POINTS:

By Oilers – Oct. 12, 1975 vs Cleveland Browns (40-10) By Opp. – Oct. 13, 1974 by Minnesota Vikings (51-10) GAINED 400 PLUS YARDS IN A GAME:

By Oilers – Sept. 28, 1975 vs San Diego Chargers (402 yards) By Opp. – Nov. 1, 1976 by Baltimore Colts (458 yards)

THE PASSER WAS SACKED SIX TIMES IN A GAME:

By Oilers – Oct. 17, 1976 vs San Diego Chargers By Opp. – Nov. 1, 1976 by Baltimore Colts

A PUNT WAS BLOCKED:

By Oilers - Ted Thompson vs Cleveland Browns, Dec. 5, 1976

By Opp. - Loren Toews, Pittsburgh Steelers, Nov. 21, 1976 A FIELD GOAL ATTEMPT WAS BLOCKED:

By Oilers – Greg Sampson vs Detroit Lions, Oct. 6, 1975 By Opp. – Ken Jones, Buffalo Bills, Sept. 19, 1976

AN OILER LED THE LEAGUE IN RUSHING:

1961 - Billy Cannon, 948 yards on 200 attempts, led AFL. AN OILER LED THE LEAGUE IN PASSING:

1961 - George Blanda, 187 of 362 for 3,330 yards 36 TD's, led AFL.

AN OILER LED THE LEAGUE IN RECEIVING:

1964 - Charlie Hennigan, 101 for 1,546 yards, led AFL. AN OILER LED THE LEAGUE IN INTERCEPTIONS:

1971 - Ken Houston, 9 for 220 yards, led AFC.

AN OILER LED THE LEAGUE IN PUNT RETURNS:

Billy Johnson, 40 for 612 yards 15.3 average, led 1975 NFL.

AN OILER LED THE LEAGUE IN KO RETURNS:

1967 - Zeke Moore, 14 for 405 yards, 28.9 average, led AFC.

HOUSTON IN THE NFL RECORD MANUAL

INDIVIDUAL RECORDS:

- * Most Seasons Active Player 26, George Blanda, Chicago Bear 1949-58; Baltimore, 1950; Houston, 1960-66; Oakland, 1967-7 * Most Games Played, Lifetime - 340, George Blanda.
- Most Consecutive Games Played, Lifetime 224, George Bland Houston, 1960-66; Oakland, 1967-75. The record is 236 by Ji Marshall.
- * Most Points, Lifetime 2002, George Blanda (9TD, 943 PAT 335 FG).
- * Most Seasons, 100 or More Points 6, George Blanda (Tied wit two players). Twice as an Oiler, 1960-61.

Most Touchdowns, Game - 5, Billy Cannon vs NY Titans, 12/10/61. (Tied with five players; the NFL record is 6 tied b) three players).

- * Most Seasons Leading League, PAT's 8, George Blanda, twicas an Oiler, 1961-62.
- * Most PAT's Attempted Lifetime 959, George Blanda.
- * Most PAT's Attempted, Season 65, George, 1961.
- * Most PAT's, Lifetime 943, George Blanda.
- * Most PAT's, Season 64, George Blanda, 1961.
- * Most FG's Attempted, Lifetime 638, George Blanda.
- * Most FG's, Lifetime 335, George Blanda.
- * Highest FG Pct., Game (5 Attempts) Roy Gerela, Houston vs Miami, Sept. 28, 1969 (5-5). Tied with 9 players.
 - Most Safeties Lifetime 2, Elvin Bethea, tied with 12 players. (The NFL record is 3, tied by 8 players).
 - Most Passes Attempted, Lifetime 4663, John Hadl, San Diego, 1962-72; Los Angeles, 1973-74; Houston, 1974-76. Fran Tarkenton is the all-time NFL leader, 5637, followed by John Unitas. 5186.
 - Most Passes Attempted, Season 505 George Blanda, 1974. (The NFL record is 508 by Sonny Jurgensen).
- * Most Passes Attempted, Game 68 George Blanda vs Buffalo, 11/1/64.
- * Most Passes Completed, Game 37, George Blanda vs Buffalo, 11/1/64.
 - Most Yards Gained Passing, Lifetime 33,427, John Hadl. (The NFL record is 41,801 by Fran Tarkenton: John Unitas is second with 40,239).
 - Most Seasons, 3,000 or More Yards Passing 3, George Blanda 1961-63-64 and John Hadl tied with three other players. (The NFL leader is Sonny Jurgensen with 5).
 - Longest Pass Completion 98 yards, Jacky Lee to Willard Dewveall, Houston vs San Diego, 11/25/62, tied with five others. (The NFL record is 99 yards tied by four passers).
- * Most TD Passes, Season 36, George Blanda, 1961. * Most TD Passes, Game 7, George Blanda, Houston vs New York Titans, 11/19/61 and Adrian Burk (Presently Assistant to the President and Legal Counsel for the Oilers), Philadelphia vs Washington, 10/17/54, tied with three other players.
- * Most Passes had Intercepted, Lifetime 277, George Blanda, John Hadl, 265.
- * Most Passes Intercepted, Season 42, George Blanda, 1962; John Hadl, 32, ranks third.
- * Most Pass Receptions, Season 101, Charlie Hennigan, 1964.
- * Most Yards Gained Receiving, Season 1746, Charlie Hennigan, 1961; Hennigans 1546 yards in 1964 ranks as third best in NFL history.
 - Most Yards Gained Receiving, Game 272, Charlie Hennigan, Houston vs Boston, 10/13/61, third best in NFL history. Jim Benton, 303, holds record.
- *Most TD Receptions, Season 17, Bill Groman (Presently a member of the Oilers scouting department), 1961. Tied with Don Hutson and Elroy Hirsch.

- Most Consecutive Games, TD Receptions 8, Bill Groman, 1961. Tied with Dave Parks for third best in NFL history. The record is 11 by two players.
- Most TD's on Interceptions, Lifetime 9, Ken Houston, Houston, 1967-72; Washington 1973-76, Miller Farr tied for third with 6.
- Most TD's on Interceptions, Season 4, Ken Houston, 1971, tied with Jim Kearney; Miller Farr tied for second with 3.
- Most TD's on Interceptions, Game 2, Ken Houston and Miller Farr tied with nine players.
- Most Yards Punt Returns, Season 612, Billy Johnson, 1975, tied with Roger Bird for third best in NFL history, 655 by Neal Colzie is the record.
- 'Highest Punt Return Average (75 Attempts) 13.2, Billy Johnson Most TD's on Punt Returns, Season - 3, Billy Johnson, 1975, tied with Emlen Tunnell: the record is 4 by Jack Christiansen and Rick Upchurch.
- Most KO Returns, Season 45, Bobby Jancik, 1963, third best in NFL history, the record is 47 by two players. * Most KO Yards Returned, Season - 1317, Bobby Jancik, 1963.
- Highest KO Return Average, Game (3 Returns) 65.33, Ken Hall, vs New York Titans, 10/23/60, third best in NFL history. The record is 73.50 by Wally Triplett.
- Most Combined Yards Returned, Season 1462, Bobby Jancik, 1963. The record is 1582 by Chuck Latourette.
- * Most TD Returns, Season 4, Billy Johnson, 1975, tied with six players.
- * Most Fumbles, Season 17, Dan Pastorini, 1973.
- * Most Opponents Fumbles Recovered, Game 3, Ron Carroll, vs Cincinnati, 10/27/74, tied with four other players.
- * Most TD's on Fumble Recoveries, Lifetime 3, Doug Cline, tied with seven players.
- * Most TD's on Fumble Recoveries, Season (Opponents Recovered) - 2, Doug Cline, tied with 11 players.
- * Most Combined Yards Gained, Game 373, Billy Cannon vs New York Titans, 12/10/61.
- **TEAM RECORDS:**
 - Most Consecutive Seasons League Champion 2, 1960-61, tied with 10 teams; the record is 3 by Green Bay.
 - Most Consecutive Losses, Regular Season -- 18, 1972-73, ranks third, the record is 29 by Chicago Cardinals.
- *Most Losses, Season 13, 1972-73, tied with four teams. The record is 14 by Tampa Bay.
- * Most Points, Season 513, 1961.
- * Most Points, Both Teams, One Quarter 49, Houston (21) vs Oakland (28), 12/22/63 (2nd Q).
- * Most TD's, Season 66, 1961.
- Most TD's, Both Teams, Game 14, Houston (7) Oakland (7), 12/22/63, tied with two teams, the record is 16, Wash. (10) vs NYG (6), 11/27/66.
- Most PAT's, Season 65, 1961.
- * Most PAT's, Both Teams, Game (Kicking) 14, Houston (7) vs Oakland (7), 12/22/63, tied with two teams.
 - Most FG's, Both Teams, Game 7, Houston (2) vs Washington (5), 10/10/71 and Houston (1) vs Philadelphia (6) 11/12/72, tied with 14 others, the record is 8, tied by seven teams.
- * Most First Downs Passing, Season --186, 1964; tied with Oakland. Most First Downs Passing, Game -- 24 vs Buffalo, 11/1/64, the record is 25 by Denver.
- * Most Net Yards Gained, Season 6,288, 1961.
- * Most Passes Attempted, Season 592, 1964.
- * Most Passes Attempted, Game 68, vs Buffalo, 11/1/64.
- Most Passes Attempted, Both Teams, Game 97, Houston (44) vs Denver (53), 12/2/62, the record is 98 by Minnesota (56) vs Baltimore (42).
- Most Passes Completed, Season 299, 1964; the record is 301 by Washington.
- * Most Passes Completed, Game 37, vs Buffalo, 11/1/64.

- Most Passes Completed, Both Teams 53, Houston (18) v Denver (35) 12/20/64, the NFL record is 56 by Minnesota (36 vs Baltimore (20).
- * Most Yards Gained Passing, Season 4,392, 1961.
- * Fewest Yards Gained Passing, Game -53 by Denver vs Houstor. 9/10/67 and -52 by Cincinnati, 10/31/71.
- * Most TD's Passing, Season 48, 1961.
- * Most TD's Passing, Game 7 vs New York Titans, 11/19/61 and 10/14/62; four other teams are tied with Houston but the Oilers are the only team in NFL history to amass 7 TD's passing in a game twice.
- * Most Passes had Intercepted, Season 48, 1962.
- * Most Passes had Intercepted, Both Teams, Game 13, Houstor (5) vs Denver (8), 12/2/62.
 - Fewest Punt Returns, Season 15, 1960; the record is 14 by two teams.
 - Most Punt Returns, Both Teams, Game -15, Houston (7) vs Pittsburgh (8), 12/1/74, the record is 17 by Philadelphia (12) vs. Cleveland (5).
 - Fewest Fair Catches, Season -2, 1975, tied with four teams; the record is 0 by San Diego and New England.
 - Most TD's, Punt Return, Season 3, 1975, tied with three teams; the record is 5 by Chicago Cardinals.
 - Most Seasons Leading League, KO Returns 4, 1960-62-63-68; the record is 6 by Washington.
 - Most KO Returns, Both Teams, Game 18 Houston (10) vs. Oakland (8) 12/22/63. The record is 19 by NYG (12) vs Washington (7).
- * Most Yards KO Returns, Season 1,824, 1963, the Oilers also have the third best with 1,799 in 1973.
- * Most Fumbles, Game -10, by Kansas City vs Houston, 10/12/69, tied with two teams.
- * Most Fumbles, Both Teams, Game 14, Houston (4) vs Kansas City (10), 10/12/69, tied with two others.
 - Most Fumbles Recovered, Game (Own and Opponents) -9, Houston vs Cincinnati, 10/27/74 (4-own, 5-opp), tied with two others; the record is 10 tied by three others.
 - Most Vard Penalized, Game 189, vs Buffalo, 10/31/65; the record is 209 by Cleveland.
- * Fewest Passes Intercepted by, Season 6, 1972.
 - Most Passes Intercepted by, Game -8 vs Denver, 12/2/62, tied with four others; the record is 9 by two teams.
 - Most Yards Returning Interceptions, Season 676, 1967, the record is 929 by San Diego.
 - Most Yards Returning Interceptions, Game 245 vs New York Jets, 10/15/67; the record is 314 by Los Angeles.
 - Most TD's Returning Interceptions, Season -6, 1967, tied with three others; the record is 9 by San Diego.

*All-Time NFL RECORD

BUM PHILLIPS ON BILLY JOHNSON:

"Billy's like the National Anthem. When its his turn, everybody comes to their feet. They know what's next."

1976 ATTENDANCE FIGURES

HOME GAMES

ROAD GAMES

		PRE-SI	EASON	
-2 -7 -14 -21 -28 -4	New Orleans New York Giants New York Jets Miami	40,798 44,460* 41,929 44,316*	Kansas City Dallas	32,083
	1	REGULAR	RSEASON	
-12	Tampa Bay	43,911		
-19	Ochland		Buffalo	63,667
.0-3	Oakland	45,426*	New Orleans	56,561
10-10	Denver	51,041*	Can Diago	
10-24	Cincinnati	50,968*	San Diego	33,327
11-1	Cleveland	47.073	Baltimore	60,020*
11-14		41,015	Cincinnati	59.574*
11-21	Atlanta	41,039	Pittsburgh	47,947
12-5			Cleveland	60,226
12-11	Pittsburgh	52,437*		
	TOTALS	523,398	TOTALS	474,720
L	1 Game Average eague games only Game Average	45.763 331,895 47,413	9 Game Average League games only 7 Game Average	$52,746 \\ 381,322 \\ 54,474$
	20 - GAME TO	TAL ATT	ENDANCE WAS 998 1	118

FOR AN AVERAGE OF 49,905 PER GAME 14 - GAME REGULAR SEASON TOTAL WAS 713,217 FOR AN AVERAGE OF 50,944 PER GAME

* Standing Room Only

HOUSTON OILERS' 17 - YEAR HOME ATTENDANCE FIGURES, 1960 - 1976

	Home			
Year	Games	Attendance	Avg. Per Game	Stadium-Capacity
1960	9	190,819	21,202	Jeppesen (35,500)
1961	7	197,016	28,145	Jeppesen (35,500)
1962	9	257,208	28,578	Jeppesen (35,500)
1963	8	187,011	23,376	Jeppesen (35,500)
1964	89.88	191,444	21,271	Jeppesen (35,500)
1965	8	260,999	32,624	Rice (72,000)
1966	8	214,831	26,854	Rice (72,000)
1967	9	254,616	28,920	Rice (72,000)
1968	11	460,628	41,875	Astrodome (50,000)
1969	11	494,220	44,929	Astrodome (50,000)
1970	11	470,598	42,781	Astrodome (50,000)
1971	11	453,821	41,256	Astrodome (50,000)
1973	11	418,896	38,081	Astrodome (50,000)
1974	11	377,003	34,273	Astrodome (50,000)
1975	10	462,515	46,252	Astrodome (50,000)
1976		523,398	45,763	Astrodome (50,000)

17-YR.

Totals 165 5,887,015 35,617

(Includes pre-season and regular season games)

HOUSTON OILERS' 17 - YEAR **ROAD ATTENDANCE FIGURES, 1960 - 1976**

	н
Road	

Year Games Attendance Avg. Per Game

Year	Games	Attendance	Avg. Per Game
1960	11	Attendance	$\begin{array}{c} 22,101\\ 16,125\\ 22,755\\ 22,171\\ 25,109\\ 33,940\\ 33,013\\ 35,428\\ 38,421\\ 45,650\\ 48,000\\ \end{array}$
1961	13	243,111	
1962	11	209,633	
1963	11	250,427	
1964	10	243,891	
1965	11	251,094	
1966	10	263,345	
1966	10	330,134	
1967	10	354,283	
1968	8	307,372	
1969	9	410,850	
1970	9	432,000	
$1971 \\ 1972 \\ 1973 \\ $	10	490,005	49,001
	9	512,217	51,222
	9	431,969	47,996
1974	9	465,782	51,753
1975	10	538,765	53,877
1976	9	474,720	52,746
17-YR Totals	169	6,209,598	36.743
a O ballo	200	otracateee	0011.00

TOTAL ATTENDANCE FOR 334 HOME AND ROAD GAMES OVER THE PAST 17 YEARS 36,217 PER GAME 12,096,613

HOUSTON OILERS' ASTRODOME ATTENDANCE 1968 - 1976

Vear	All (lames	Regular Season	Average All Games	Average Regular Season	Sel. Out
1968		460.628	283.383	41.875	40.483	3
1969		494,220	309,420	44.929	44,203	65
1970		472.072	294,479	42.915	42,068	0
1971		470.598	289,954	42,781	41,422	ð
1972	(11)	453.821	285,851	41.256	40,836	4
1973	(11)	418,896	270,094	38.081	38,585	3
1974	(11)	377,003	264.215	34.273	37,745	1
1975	(10)	464.515	*336,458	46,452	48,065	5
1976	(11) +	503,398	331,895	45.763	47.413	6
Total	(98) 4.	115,151	2,665,749	41.991	42,313	38

Denotes Oiler one-season regular season attendance record.
 Denotes Oiler one-season attendance record.

HOUSTON OILERS' JEPPESEN STADIUM ATTENDANCE, 1960 - 1964

Year	All	Games	Regular Season	Average All Games	Regular Season	Sell- Outs
1960	(9)	190,819	140,136	21,202	20.019	0
1961	(7)	197,016	197,016	28,145	28,145	2
1962	(9)	257,208	200.285	28,578	28,612	0
1963	(8)	187.011	163.376	23,376	23,339	0
1964	(9)	191,444	141.777	21,271	20,254	0
Totals	(42)	1,023,498	842,590	24,369	24,074	2

HOUSTON OILERS' RICE STADIUM ATTENDANCE 1965 - 1967

Year	All Games	Regular Season	Average All Games	Regular Season	Sell- Outs
$1965 \\ 1966 \\ 1967$	(8) 260,999 (8) 214,831 (9) 254,616	230,857 177,896 185,129	$32,624 \\ 26,854 \\ 28,920$	$32,979 \\ 25,414 \\ 26,447$	0 0 0
Totals	(25) 730,446	593,882	29,218	28,280	ō
1960 CH	AMPIONSHIP GA	ME	32,183		
1962 CH	AMPIONSHIP GA	ME	37,981		
			644 046		

OILERS' TOP TEN ATTENDANCE FIGURES IN LEAGUE PLAY, 1960 - 1976

HOME GAMES

ROAD GAMES

Augenera

Year	Opponent	Crowd	Year	Opponent	Crowd
1974	Dallas	52.837A*	1974	Buffalo	80.020
1965	New York Jets	52.680R	1973	Kansas City	78,000
1976	Pittsburgh	52,437A*	1972	Miami	77.821
1969	New York Jets	51.923A*	1970	Cleveland	74.723
1975	Washington	51,911A*	1973	Cleveland	69,500
1975	Pittsburgh	51,851A*	1975	Kansas City	65,449
1975	Miami	51.755A*	1969	New York Jets	63,841
1968	New York Jets	51,710A*	1976	Buffalo	63,677
1972	New York Jets	51,423A*	1973	New York Giants	62.892
1972	Oakland	51.378A*	1967	New York Jets	62 729

* Standing Room Only

A - Astrodome

J - Jeppesen Stadium

R - Rice Stadium

(Crowd figures are actual tickets sold) (Largest Jeppesen Stadium crowd was 37,981 in 1962 for championship game with Dallas Texans.)



FINAL 1976 NFL STANDINGS

AMERICAN FOOTBALL CONFERENCE

EASTERN DIVISION

Team	W	L	Т	Pct.	Pts.	Opp.
* Baltimore	11	3	0	.786	417	246
† New England		3	0	.786	376	236
Miami.	6	8	0	.429	263	264
N.Y. Jets	3	11	0	.214	169	383
Buffalo	2	12	0	.143	- 245	363
	CENT	RALDE	VISIO	N		
* Pittsburgh	10	4	0	.714	342	138
Cincinnati	10	4	0	.714	335	210
Cleveland	9	5	0	.643	267	287
Houston	5	9	0	.357	222	273
	WEST	ERN DI	VISIO	N		
* Oakland	13	1	0	.929	350	237
Denver		5	0	.643	315	206
San Diego		8	0	.429	248	285
Kansas City	5	9	0	.357	290	376
Tampa Bay	0	14	0	.000	125	412

NATIONAL FOOTBALL CONFERENCE

EASTERN DIVISION

101 10	a man ma	1 10101	• •		
Team W	L	Т	Pct.	Pts.	Opp.
* Dallas 11	3	0	.786	296	194
† Washington 10	4	0	.714	291	217
St. Louis 10	4	0	.714	309	267
Philadelphia 4	10	0	.286	165	286
N.Y. Giants 3	11	0	.214	170	250
CEN	TRAL DE	VISIO	N		
* Minnesota 11	2	1	.821	305	176
Chicago 7	7	0	.500	253	216
Detroit 6	8	0	.429	262	220
Green Bay 5	9	0	.357	218	299
WES	TERN DI	VISIO	N		
* Los Angeles 10	3	1	.750	351	190
San Francisco 8	6	0	.571	270	190
Atlanta 4	10	0	.286	172	312
New Orleans 4	10	0	.286	253	346
Seattle	12	0	.143	229	429

* - Division Winner † - Wild Card Team for Playoffs

DIVISIONAL PLAYOFFS

Oakland 24, New England 21 Pittsburgh 40, Baltimore 14

Minnesota 35, Washington 30 Los Angeles 14, Dallas 12

CONFERENCE CHAMPIONSHIPS Oakland 24, Pittsburgh 7 Minnesota 24,

Minnesota 24, Lost Angeles 13

SUPER BOWL XI

Oakland 32, Minnesota 14

AFC-NFC PRO BOWL GAME AFC 24, NFC 14

IMPORTANT 1977 PLAYER PERSONNEL DATES

- uly 17. Oilers open training camp.
- fid-July Pre-season training camps open. No veteran player, other than quarterbacks and injured players, is required to report to official pre-season camp earlier than 15 days (including one day for physicals) prior to the club's first pre-season game or July 15, whichever is later. In counting back, the day before the game should be counted as the first day. *Example:* if first game is August 5, camp may open July 21. Above does not apply to Hall of Fame Game participants, Chicago and N.Y. Jets.

- August 30 Roster cutdown to maximum of 52 players on Active List.
- August 30 Claims on players waived after this date and for the remainder of the season may not be withdrawn.
- September 6..... Roster cutdown to a maximum of 48 players on Active List.
- September 7-15.... No-recall in effect for all waivers which reduce a club's Active List to less than 48 through September 15. Rule begins when number reached, not on a particular date.
- September 12 Roster cutdown to a maximum of 43 players on Active List.

September 15..... Two-man Inactive Lists are established. On the second day preceding a regular season or post-season game, a club must declare the composition of its Inactive List and may not from that point through the playing of the game sign new players. However, one hour before game time, a club may de-activate any player or two players from its Active List and activate any player or two players from its Inactive List. September 16 Recallable waivers resume unless second waiver of player since July 5 or club reacher player limit simultaneously with waiver request.

- October 4 Priority on multiple waiver claims in the same conference is now based on the current season's standings.

October 25. All trading ends.

- October 25. After this date and for the remainder of 1977, vested veterans placed on waivers will no longer have the option of electing free agency if claimed and would be assigned to another club.
- October 25. Deadline for re-signing free agents released earlier in the year by the same club, provided players have not been with another club in the interim.

November 18 Deadline for reinstatement of retired players.

December 14 Deadline for waiver requests in 1977.

December 16-17. Post-Season rosters frozen.

- Mid-December. Balloting for AFC-NFC Pro Bowl. (Exact date to be determined.)
- December 19 Clubs may begin signing free agent players for 1978 season.

December 24 & 26 . . . AFC and NFC Divisional Playoffs.

1978

January 1	.AFC and NFC Championship Games.
January 15	.Super Bowl XII, New Orleans.
January 16	.Waiver system resumes with 10-day claiming period.
January 16	.Intra-conference trading begins.
January 16	.Deadline for waiver requests on players the club does not wish to exercise options on for 1978.
January 16	.AFC-NFC Pro Bowl squads begin practice, Tampa, Fla.
January 23	.AFC-NFC Pro Bowl, Tampa, Fla.
January 24	.Inter-conference trading begins.
February 1	.Expiration date of all player contracts due to expire in 1978.
February 1	.Deadline for exercising options for 1978 on all players who have option clauses in their contracts, regardless of whether player signed a Standard Player Contract, an NFL

Player Contract, or any new form later approved.

- bruary 1. Deadline for submission of "qualifying offers" by clubs to their option playouts and those whose contracts had no option clause but were due to expire on February 1.
- ebruary 1. From this date through the intra-conference trading deadline, vested veterans placed on waivers may opt for free agency if claimed and would be assigned to another club.
- farch 13-17..... NFL Annual Meeting, Canyon Hotel, Palm Springs, Calif.
- April 15 Deadline for submission of "qualifying offers" by New Clubs to option playouts (whenever made, offers must be returned to Old Club within seven days).



NATIONAL FOOTBALL LEAGUE TIEBREAKER FORMULA

The following procedure will be used to break ties for postseaso playoffs:

To Break A Tie Within A Division, these steps will be taken, i order:

- 1. Best won-lost percentage in head-to-head competitior
- Best won-lost percentage in games within division
 Best won-lost percentage in games within conference
- Best won-lost percentage in games within conference provided teams played equal number of intraconfer ence games.
- 4. Best point differential in head-to-head competition
- 5. Best average point differential applied to division games
- Best average point differential applied to conference games.
- Best point differential applied to an entire regula season schedule.
- 8. Coin Flip.

If, in selecting the wild card teams, there are two or more teams tied with the leading won-lost percentage, these steps will be taken, in order:

 If there are more than two teams tied and two are from the same division, the division tie first will be broken using the above division tie-breaking system. The surviving ties then are broken as follows:

Conference Ties

- Best percentage in head-to-head competition, when applicable. This is applicable in a three-way tie only if one club beat both others or one club lost to both others.
- Best won-lost percentage in games within conference, provided teams played equal number of intraconference games.
- 3. Best point differential in head-to-head competition.
- Best average point differential applied to conference games.
- Best point differential applied to an entire regular season schedule.
- 6. Coin Flip.

Notes

- a. If there is a first place tie in a division, the loser or losers under the tie-breaking system above becomes a candidate for Wild Card.
- b. The point differential is determined by subtracting the points allowed from the points scored. The average point differential is included because of the possibility of an unequal number of division or interconference games.

1977 NATIONAL FOOTBALL LEAGUE SCHEDULE

(All times local)

SUNDAY, SEPTEMBER 18

Baltimore at Seattle	1:00
Cleveland at Cincinnati Dallas at Minnesota	1:00 3:00 (CBS)
Detroit at Chicago	1:00
Green Bay at New Orleans Kansas City at New England	1:00 1:00
Los Angeles at Atlanta	1:00
Miami at Buffalo	1:00
NEW YORK JETS AT HOUSTON	3:00
St. Louis at Denver San Diego at Oakland	2:00 1:00
Tampa Bay at Philadelphia	1:00
Washington at New York Giants	1:00

MONDAY, SEPTEMBER 19

San Francisco at Pittsburgh

SATURDAY, SEPTEMBER 24

Minnesota at Tampa Bay

8:00

9:00 (ABC)

SUNDAY, SEPTEMBER 25

Atlanta at Washington	1:00
Baltimore at New York Jets	1:00
Buffalo at Denver	2:00
Chicago at St. Louis	1:00
HOUSTON AT GREEN BAY	1:00
Miami at San Francisco	1:00
New Orleans at Detroit	1:00
New York Giants at Dallas	1:00
Oakland at Pittsburgh	4:00 (NBC)
Philadelphia at Los Angeles	1:00
San Diego at Kansas City	1:00
Seattle at Cincinnati	1:00

MONDAY, SEPTEMBER 26

New England at Cleveland

9:00 (ABC)

SUNDAY, OCTOBER 2 (Third Weekend)

Buffalo at Baltimore	2:00
Cincinnati at San Diego	1:00
Denver at Seattle	1:00
Green Bay at Minnesota	1:00
HOUSTON AT MIAMI	4:00
New England at New York Jets	1:00
New Orleans at Chicago	1:00
New York Giants at Atlanta	1:00
Philadelphia at Detroit	1:00
Pittsburgh at Cleveland	1:00
St. Louis at Washington	4:00 (CBS)
San Francisco at Los Angeles	1:00
Tampa Bay at Dallas	1:00

MONDAY, OCTOBER 3

Oakland at Kansas City

8:00 (ABC)

SUNDAY, OCTOBER 9 (Fourth Weekend)

Atlanta at San Francisco Cincinnati ys. Green Bay at Milw.	1:00 1:00
Dallas at St. Louis	3:00 (CBS)
Detroit at Minnesota	1:00
Kansas City at Denver	2:00
Miami at Baltimore New York Jets at Buffalo	2:00 1:00
Oakland at Cleveland	1:00
Philadelphia at New York Giants	1:00
PITTSBURGH AT HOUSTON	1:00
San Diego at New Orleans	1:00
Seattle at New England Washington at Tampa Bay	1:00 4:00

MONDAY, OCTOBER 10

Los Angeles at Chicago

8:00 (ABC)

SUNDAY, OCTOBER 16

C)
C)
C)
0)
S)
~
C)
C)
C)
C)
C)
191
S)
C)
-
(C)

San Francisco at New Orleans Seattle at New York Jets Washington at Philadelphia	1:00 1:00 1:00
MONDAY, NOVEMBER 14	
St. Louis at Dallas	8:00 (ABC)
SUNDAY, NOVEMBER 20	
Atlanta at New Orleans Cleveland at New York Giants Dallas at Pittsburgh Denver at Kansas City HOUSTON AT SEATTLE Los Angeles at San Francisco Miami at Cincinnati Minnesota at Chicago New England at Buffalo New York Jets at Baltimore Philadelphia at St. Louis Oakland at San Diego Tampa Bay at Detroit	1:00 1:00 4:00 (CBS) 1:00 1:00 1:00 1:00 1:00 1:00 1:00 1:0
MONDAY, NOVEMBER 21	
Green Bay at Washington	9:00 (ABC)
THURSDAY, NOVEMBER 24 (Thanksgiving Day)	
Chicago at Detroit Miami at St. Louis	12:30 (CBS) 2:30 (NBC)
SUNDAY, NOVEMBER 27	
Atlanta at Tampa Bay Baltimore at Denver Dallas at Washington KANSAS CITY AT HOUSTON Los Angeles at Cleveland Minnesota at Green Bay New Orleans at San Francisco New York Giants at Cincinnati Philadelphia at New England Phitsburgh at New York Jets San Diego at Seattle MONDAY, NOVEMBER 28	1:00 2:00 4:00 (CBS) 1:00 1:00 1:00 1:00 1:00 1:00 1:00 1:0
Buffalo at Oakland	0.00 (1.70)
	6:00 (ABC)
SUNDAY, DECEMBER 4	
Chicago at Tampa Bay Cincinnati at Kansas City Cleveland at San Diego DENVER AT HOUSTON Detroit at Green Bay New York Jets at New Orleans Philadelphia at Dallas Oakland at Los Angeles St. Louis at New York Giants San Francisco at Minnesota Seattle at Pittsburgh Washington at Buffalo	1:00 1:00 1:00 1:00 1:00 1:00 1:00 1:00
MONDAY, DECEMBER 5	
Baltimore at Miami	9:00 (ABC)
SATURDAY, DECEMBER 10 (Thirteenth We	ekend)
Pittsburgh at Cincinnati Washington at St. Louis	1:00 (NBC) 2:30 (CBS)
SUNDAY, DECEMBER 11	
Atlanta at Los Angeles Buffalo at New York Jets Detroit at Baltimore Green Bay at Chicago HOUSTON AT CLEVELAND Miami at New England Minnesota at Oakland New York Giants at Philadelphia Seattle at Kansas City San Diego at Denver Tampa Bay at New Orleans	1:00 1:00 2:00 1:00 1:00 1:00 1:00 (CBS) 1:00 2:00 1:00

MONDAY, DECEMBER 12

Dallas at San Francisco

6:00 (ABC)

SATURDAY, DECEMBER 17 (Fourteenth Weekend)


Los Angeles at Washington Buffalo at Miami Minnesota at Detroit

1:00 (CBS) 4:00 (NBC) 9:00 (ABC)

SUNDAY, DECEMBER 18

Chicago at New York Giants	1:00
CINCINNATI AT HOUSTON	1:00
Cleveland at Seattle	1:00
Denver at Dallas	1:00
Kansas City at Oakland	1:00
New England at Baltimore	4:00 (NBC)
New Orleans at Atlanta	1:00
New York Jets at Philadelphia	1:00
Pittsburgh at San Diego	1:00
St. Louis at Tampa Bay	1:00
San Francisco vs. Green Bay at Milw.	1:00

*NFL Game No. 5000





THE NATIONAL FOOTBALL LEAGUE 410 Park Avenue, New York, N.Y. 10022 (212) 758-1500

ete Rozelle	Commissioner
on Weiss	Executive Director
im Heffernan	Director of Public Relations
im Rooney	Research & Editorial Assistant
ill Stewart	Public Relations Staff Assistant



AMERICAN FOOTBALL CONFERENCE (212) 758-1500 and (212) 758-8606

.amar Hunt	 		*	•	,	,	•	President
al Pinchbeck.								.Assistant to the President
								Director of Information



NATIONAL FOOTBALL CONFERENCE (212) 758-1500 and (212) 758-8606

eorge Hal	la	s	•	•			,									•							Presi	der	ıt
be Rhein		i	•			è		•			A	S	si	st	a	n	t	to	9	tl	he		Presi	der	ıt
ick Hand						÷						D)i	re	ec	te)I	. (of	1	In	f	orma	tio	n



The Money Box Account. Because your checking account doesn't pay interest.

Now you can earn the highest interest the law allows on money you use every day. Keep a low minimum balance of only \$300 and everything in Houston First's exclusive Money Box Account is yours, free of service charge:*

- 1. Pay your bills by phone.
- 2. Get cash any time at our 24-Hour Money Box locations.
- 3. Get emergency cash at over 2,500 savings institution locations nationwide.
- 4. Make telephone fund transfers between your bank checking account and your Money Box Account.
- 5. And receive all the free financial services and discounts that come with First Club.

The Money Box Account. A better way to manage your money, only at Houston First. To open your account, stop by any Houston First office.

Houston First Savings

Main Office: One Shell Plaza, 221-4800 Member, Houston First Financial Group. Member, FSLIC Convenient locations at One Shell Plaza—Two Shell Plaza—719 Fannin at Capitol—5045 Westheimer (Galleria)—7701 Bellfort— 8430 Long Point Road—202 FM 1960 West—4672 Beechnut— 6201 Kirby Drive—2555 S. Gessner—4303 Ella Blvd.—6635 S. Braeswood—13201 Memorial (at Wilcrest)—7595 San Felipe**— Westwood**—Greenspoint**—11900 Block of Bellaire**. Pasadena Division (477-3651): 1202 Southmore—9998 Kleckley, across from Almeda Mall—Pasadena Plaza—5400 Red Bluff Road. **Opening soon

*Houston First Savings reserves the right to change its service charges at any time and approve all prospective payees you submit.

1977 HOUSTON OILERS NFL SCHEDULE

Day	Date	Opponent	Site	Time
		PRE-SE	EASON	
Mon.	Aug. 8	Oakland Raiders	Oakland, Cal.	8 P.M. (CDT)
Sun.	Aug. 14	Baltimore Colts	Astrodome	2:45 P.M. (CDT)
Sat.	Aug. 20	Chicago Bears	Astrodome	8 P.M. (CDT)
Mon.	Aug. 29	San Francisco 49ers	Astrodome	8 P.M. (CDT)
Sat.	Sept. 3	Dallas Cowboys	Astrodome	8 P.M. (CDT)
Sat.	Sept. 10	New Orleans Saints	New Orleans, La.	7 P.M. (CDT)
		CHAMPIONS	HIP SEASON	

Sun.	Sept. 18	New York Jets	Astrodome	3 P.M. (CDT)
Sun.	Sept. 25	Green Bay Packers	Green Bay, Wis.	1 P.M. (CDT)
Sun.	Oct. 2	Miami Dolphins	Miami, Fla	12:00°P.M. (CDT)
Sun.	Oct. 9	Pittsburgh Steelers	Astrodome	1 P.M. (CDT)
Sun.	Oct. 16	Cleveland Browns	Astrodome	1 P.M. (CDT)
Sun.	Oct. 23	Pittsburgh Steelers	Pittsburgh, Pa.	12:00 P.M. (CDT)
Sun	Oct. 30	Cincinnati Bengals	Cincinnati, O.	12:00 P.M. (CST)
Sun	Nov. 6	Chicago Bears	Astrodome	1 P.M. (CST)
Sun.	Nov. 13	Oakland Raiders	Oakland, Cal.	3 P.M. (CST)
Sun.	Nov. 20	Seattle Seahawks	Seattle, Wash.	3 P.M. (CST)
Sun.	Nov. 27	Kansas City Chiefs	Astrodome	1 P.M. (CST)
Sun.	Dec. 4	Denver Broncos	Astrodome	1 P.M. (CST)
Sun.	Dec. 11	Cleveland Browns	Cleveland, O.	12:00 P.M. (CST)
Sun.	Dec 18	Cincinnati Bengals	Astrodome	1 P.M. (CST)

NOTE: ALL TIMES LISTED ARE HOUSTON TIME

Came